

## Vol 9, Issue 9S, September 2023

## A Brief Overview to Construction Management

Mr. Medikeranahalli Santhosh

Assistant Professor, Department Of Civil Engineering, Presidency University, Bangalore, India Email Id:santhoshmb@presidencyuniversity.in

ABSTRACT: Planning, coordinating, and controlling construction projects from inception to completion are all included in the discipline of construction management. To guarantee that construction projects are successfully completed within given timetables and budgets, it entails the management of numerous resources, including workers, materials, equipment, and funds. The main ideas and procedures involved in efficiently managing construction projects are the focus of the construction management chapter. It highlights how critical communication, risk analysis, and strategic planning are to accomplishing project goals. A project's progress must be monitored, operations must be coordinated, disagreements must be settled, and legal and regulatory standards must be followed. This is where construction managers come in. Collaboration between architects, engineers, contractors, and other stakeholders is necessary for effective multidisciplinary construction management. It requires doing duties including cost estimation, activity scheduling, material acquisition, quality control, and site safety. Modern construction management places a growing emphasis on using cutting-edge technologies and environmentally friendly methods. Overall, the profession of construction management is dynamic and calls for individuals with strong leadership, problem-solving abilities, and the capacity to adjust to changing conditions. Construction managers help to successfully complete construction projects, meet client expectations, and advance the development of the built environment by putting good management practices to use and utilizing their understanding of the industry.

KEYWORDS: Cost, Construction, Management, Project, Planning.

#### **INTRODUCTION**

The successful execution of construction projects depends heavily on construction management. Throughout the construction process, it is a professional discipline that entails organizing, coordinating, and managing diverse operations. Construction managers are in charge of making sure that projects are finished on schedule, on budget, and to the necessary quality standards. They operate as a liaison between the client, the architects, engineers, contractors, and other project participants. Due to the construction industry's rapid expansion in recent years, projects have become increasingly intricate and expansive. This has increased the need for qualified construction managers who are experienced in navigating the difficulties and complexities of contemporary construction projects. Building management has developed into a specialized discipline that combines managerial expertise, technical expertise, and the capacity to solve problems to produce effective building projects [1], [2].

Making sure that construction projects are carried out without hiccups from beginning to end is the main goal of construction management. Among the many duties and tasks involved in this are project planning, cost

estimation. scheduling, procurement, resource allocation, quality control, and risk management. To define project goals, set realistic deadlines, and create comprehensive construction plans, construction project managers collaborate closely with stakeholders. Effective project planning is one of the most important components of construction management. Analyzing the project's needs, generating a thorough scope of the job, and developing a thorough project schedule are all required for this. To convert design plans into workable building construction managers work strategies, in collaboration with architects and engineers. They determine which resources are required such as labor, supplies, and machineryand develop a strategy for effectively utilizing them.

The construction management process must also include cost estimation. Construction managers evaluate project requirements, quantify labor and material needs, and forecast costs related to construction activities. Accurate cost estimates are created by taking into account variables including material costs, labor rates, equipment rentals, and overhead costs. The budgeting and financial viability of the project are aided by these estimates. Construction managers are essential in ensuring that work is carried out in accordance with the plans and



## Vol 9, Issue 9S, September 2023

specifications once the project is under way and monitoring progress. They keep an eye on what contractors and subcontractors are doing and make sure they follow safety and quality standards. Construction managers regularly visit the job site, assess how the work is going, and take immediate action to resolve any problems or deviations from the project schedule [3], [4].

Construction managers must have the ability to coordinate and communicate effectively. They serve as a focal point of communication for all parties participating in the project, ensuring that information is shared effectively. Meetings are facilitated by construction managers, who also give updates on the status of the work and resolve any issues that may come up. To maintain a cooperative and productive work environment, they must be able to manage communicate relationships and effectively. Construction managers need to have excellent management and leadership skills in addition to their technical expertise. Building and leading project teams, distributing duties, and inspiring team members to meet project objectives are all their responsibilities. Because they frequently run into unforeseen difficulties during the construction process, construction managers must be skilled at problemsolving and making decisions. In order to overcome challenges and guarantee project success, their capacity for critical thought and the development of creative solutions is crucial.

In conclusion, the field of construction management is dynamic and varied and is essential to the construction sector. To successfully plan, organize, and control building projects, construction managers combine their technical knowledge with their managerial abilities and efficient communication techniques. Delivering projects on schedule, within budget, and to the necessary quality standards depends on their capacity to handle complexity, manage resources, and lead teams. The demand for skilled construction managers will stay strong as the construction industry develops, making construction management an essential component of the building process. With an emphasis on the planning, coordinating, and implementation of construction projects, construction management is an essential discipline in the field of project management. It entails managing a number of construction-related processes, such as scheduling, resource allocation, budgeting, and quality control. The main objective of construction management is to

make sure that projects are successfully completed within the established parameters of time, money, and quality [5]–[7].

Project management is a crucial component of the construction industry. This entails specifying the goals, parameters, and deliverables of the project as well as the necessary resources, such as manpower, supplies, and tools. An orderly and effective construction process is built upon effective planning. After the project is planned, construction managers are in charge of liaising between different parties, such as architects, engineers, builders, and subcontractors. They serve as a liaison between the client and the building crew, enabling communication and making sure that everyone is on the same page regarding the project's objectives. Some of the methods used to ensure efficient communication and collaboration include regular meetings, progress reports, and site visits.

The management of project budgets and cost containment fall under the purview of construction managers. To prevent budget overruns, they create cost projections, keep an eye on spending, and adjust as needed. This calls for a thorough awareness of building prices, market trends, and procurement methods. For a project to be financially successful, effective cost management is essential, and this needs careful planning and oversight throughout the building phase. Scheduling is another important component of construction management. Construction managers construct project schedules that specify the order of tasks and the amount of time available for each one. They have to take a number of things into account, including the state of the weather, the availability of resources, and the interdependence of the jobs. The project can be kept on track by regularly checking the schedule to spot delays and make necessary adjustments in time.

An additional crucial element of construction management is quality control. Managers put quality control systems in place to guarantee that construction activities adhere to the established standards and legal requirements. Regular inspections, material testing, and confirming adherence to all applicable codes and regulations are required for this. To preserve the overall quality of the project, any deviations from the quality requirements are quickly discovered and corrected. Construction management includes risk management naturally. Various hazards, including mishaps, delays, and unforeseen circumstances, can



### Vol 9, Issue 9S, September 2023

affect construction projects. Identifying possible risks, analyzing their effects, and creating mitigation plans are all necessary for effective risk management. To reduce the effect of hazards on the project's development, construction managers put safety procedures into place, obtain insurance coverage, and create backup plans.

Technology has been a more important aspect of construction management in recent years. Construction managers can plan projects, schedule them, set budgets, and communicate about them with the use of various software and digital tools. By giving architects, engineers, and contractors a platform to collaborate on, building information modeling (BIM) has completely changed the construction sector. In summary, construction management includes a variety of duties designed to guarantee the effective execution of construction projects. It calls for careful planning, clear communication, financial restraint, time management, assurance of product quality, risk reduction, and the application of new technology. Construction managers may provide high-quality buildings that exceed customer expectations by implementing these principles, which will optimize project outcomes [8], [9].

#### DISCUSSION

#### **Construction Management**

Planning, coordinating, and overseeing building projects are all included in the field of construction management. To ensuring that projects are completed successfully and within the allotted time and money, it resource, time, and budget involves good management. From the beginning stages of planning and design to the last phases of project delivery, construction managers play a critical role in directing the whole construction process. A construction manager's job has several facets and is filled with a variety of duties. They are in charge of setting up and overseeing project teams that include architects, engineers, builders, subcontractors, and other interested parties. To create project plans, set project goals, and specify the range of work, they work together with these people. To make wise choices during the course of a project, construction managers must have a solid grasp of building methods, supplies, and industry norms.

Project planning is one of a construction manager's primary responsibilities. This entails generating a

thorough project plan as well as specifying the project's criteria and goals. The project schedule, checkpoints, and deliverables are all included in the plan. When creating the project plan, construction managers must carefully take into account elements like financial limitations, readily available resources, and legal requirements. In order to prepare for potential problems that can arise throughout the construction process, they also engage in risk assessment and develop contingency plans. Another crucial component of construction management is cost control. Cost estimation and management for projects are under the purview of construction managers. When preparing cost estimates, they take into account a number of variables, such as material costs, labor costs, equipment costs, and overheads. To make sure the project stays below budget, they track and manage costs throughout the project. To improve project outcomes, they also spot opportunities for cost reduction and value engineering.

The management of time is equally crucial in the building industry. To make sure that the project moves forward as intended, construction managers create project schedules and coordinate activities. They keep an eye on the project's timetable, pinpoint crucial paths, and deal with any delays or problems that might affect it. To ensuring that tasks are completed on time, time management calls for efficient coordination between the many project stakeholders. A key component of construction management is quality control. To ensure that the project meets or exceeds the client's expectations, construction managers create and enforce quality standards. To monitor the work being done and guarantee adherence to industry norms and laws, they regularly perform inspections and quality audits. To address any issues with quality and put any necessary corrective measures in place, construction managers work closely with contractors, engineers, and architects.

Construction managers must have excellent interpersonal and teamwork abilities. They act as a link between many stakeholders and help team members communicate effectively. To handle problems, negotiate contracts, and sustain solid relationships with clients, contractors, and suppliers, construction managers must have great interpersonal skills. Additionally, they regularly update stakeholders on the status of the project and resolve any problems or concerns that could emerge. In conclusion, the construction business relies heavily on the discipline



## Vol 9, Issue 9S, September 2023

of construction management. Planning, coordinating, and managing building projects are crucial tasks for construction managers. Project planning, cost estimating, time management, quality control, and effective communication are all part of what they are responsible for. Construction managers contribute to the effective completion of construction projects by utilizing their technical expertise, managerial ability, and leadership capabilities.

#### **Construction Management for Industrial Projects**

Due to the particular characteristics of industrial projects, specific knowledge and considerations are needed for construction management. Building factories, power plants, refineries, warehouses, and other substantial industrial structures are all included in industrial projects. Such projects demand system coordination, specialized complicated requirements management, and fast and secure construction activity execution. The adherence to norms and standards relevant to the industry is one of the main factors in industrial project management. Strict rules on operational needs, environmental effect, and safety apply to industrial sites. These rules must be thoroughly understood by construction managers who must ensure that the project complies with them at all times. They work closely with regulatory agencies to ensure that the project complies with all legal standards, that all essential permits and approvals are received. Industrial project complexity needs careful planning and coordination. The development of a thorough project plan requires close collaboration between construction managers and all other project stakeholders, such as engineers, architects, equipment suppliers, and subcontractors.

They take into account variables including site selection, logistics, and the incorporation of specialized machinery and systems. Additionally, they address issues with material sourcing, delivery, and installation. Construction of industrial projects requires effective resource management. Coordination of the acquisition of supplies, machinery, and labor is within the purview of construction managers. To guarantee prompt delivery and proper installation of machinery and systems, they collaborate closely with suppliers and subcontractors. Aside from that, they manage the use of human resources, making sure that qualified personnel with the required knowledge are assigned to particular jobs. In the administration of industrial projects, health and safety are of utmost importance. Construction managers must put safety procedures first and make sure that all constructionrelated operations follow strict safety regulations. They create and enforce safety policies, carry out routine inspections, and put risk-reduction strategies into action. Safety is given major importance throughout the construction process for industrial projects due to the frequent use of heavy machinery, toxic materials, and complicated systems.

Industrial projects frequently have strict time limitations and limited budgets. To guarantee projects are finished on schedule, construction managers must manage project deadlines effectively. They identify vital paths, create intricate building schedules, and closely watch development. They take remedial action to mitigate risks and are proactive in addressing any delays or problems that can affect the project's timeframe. Additionally, construction managers are essential in cost control, continuously monitoring project costs and putting plans in place to maximize cost effectiveness. Successful industrial project management depends on effective communication and teamwork. Construction managers serve as a focal point of contact for all parties involved in a project, promoting open communication and coordination. They hold routine gatherings where they discuss the status of the project and resolve any issues or disputes that may come up. Construction managers are essential in preserving positive client connections, assuring their satisfaction, and dealing with any adjustments or revisions to the project's scope.

Industrial construction management demands particular knowledge and expertise. In order to manage these projects effectively, it is necessary to coordinate complicated systems, address industryspecific laws, and maintain efficiency. Construction managers need to be well-versed in the demands of industrial construction, have strong coordination and planning abilities, and be able to manage resources and budgets. Construction managers help industrial projects be done successfully by utilizing their knowledge in these fields. To aid in challenges that arise in actual projects. It would not be advantageous to pass this exam, obtain certification, and then perform poorly on actual, practical assignments. An organized set of tasks with beginning and ending times is what is meant by the term project. In general, each project is distinct from the others, and none are alike. This is crucial since it's necessary to understand that each project management challenge is different.



## Vol 9, Issue 9S, September 2023

Additionally, one needs to be creative in order to come up with the best solution without a guide, therefore the project manager's professionalism is dependent on their prior work history. Real life is similar to the theater in that everyone plays a part in the plot. As a result, you might participate in the project as an owner, engineering firm, contractor, supplier, or service provider offering logistical support for the project.

You can be at a greater level within the company or a lower level. In any event, you are a part of this story, therefore you should be aware of all the details, including who does what and who is accountable for what. You can complete whatever job you are working on with the help of this knowledge. The fundamental aspects of project management are covered in Chapter 2 along with the project scope. These fundamental ideas must be comprehended and applied in the actual world in order to fully appreciate project management. A feasibility study is a mystery to us as engineers because we don't often work in this stage. Our function in the feasibility study as engineers is described in Chapter 3 of the book. The primary economics instruments to consider while determining whether to move forward with the new project are presented in this chapter. Additionally, it shows how to make a decision using logic when faced with a variety of options. This chapter explains the fundamentals of statistics as well as how to use the theory of probability in real-world situations. It also shows how to use these tools to make the best choices. The decision tree method's primary instrument, the Monte-Carlo simulation methodology, is given as it is the key tool in a feasibility assessment for oil and gas projects.

Anyone who has heard about the decision tree approach or taken a course on it is eager to put it to use because it is both incredibly important and simple to implement. But putting this approach into practice can be challenging. This chapter demonstrates how to use the decision tree approach in conjunction with the Monte-Carlo simulation in a practical setting. Project management's main instrument is time management. There are several ways to create a project time plan, and chapter four will examine these ways. Furthermore, a in this chapter, a technique for project time estimation utilizing a conventional case study in a petrochemical project will be described. Project management also includes resource management. The primary area that should be under the project manager's and team members' control is resource management. For both the project manager and the team member, offers the key to understanding resource management. When you start a new project, it's crucial that the team members are aware of the project manager's preferences and criteria for selecting team members.

Since the project manager is in charge of carrying out project management strategy when working on a global project with labor from many nations and cultures, he or she should possess specialized knowledge and experience. Cost is a significant component in project management as well. As a result, chapter six provides a strategy for estimating project costs at each stage, defining the budget for the project, and keeping track of costs as the project progresses. Time, money, and quality are the three main tenets of traditional project management. These days, and particularly in our case since we are talking about the management of petrochemical, power plant, and other middle-sized industrial projects, safety, health, and the environment are crucial to these types of projects and, in some cases, they will be the biggest challenges facing project managers and project sponsors.

As a result, the four factors shown in Figure 1 are the primary limiting factors on project managers' ability to make decisions and should be managed by the project manager and members of his or her team. Additionally, chapter six will address this. Contracts form the link that joins the project's main stakeholders, including the owners, the engineering firm, and the contractors. Seventh chapter discusses the tender and bidding process as well as a few methods for assessing the bidders' technical and commercial qualifications, particularly in a global setting. Since the market is unregulated and owners can select any engineers or contractors from any nation in the world, there is intense rivalry among global businesses to offer highquality goods and services. As a result, all multinational corporations adhere to the International Organization for Standardization's (ISO) standards and implement the whole quality management system that the ISO has established. In chapter eight, this topic will be covered practically Figure 1.



## Vol 9, Issue 9S, September 2023

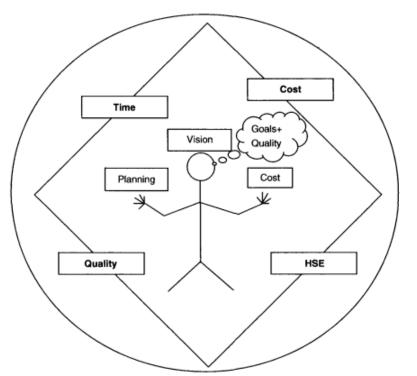


Figure 1: Represting the Project manager constraints [Springer].

Before beginning a project, one should have a scientific method to anticipate the issues that may arise during project implementation and to quickly and effectively fix them. Influencing the price, deadline, and quality. Economic assessment is the topic of risk assessment, which is covered in chapter three. This type of risk assessment is primarily qualitative. It cannot be done during the implementation stage. To correctly execute the project during that phase, a more quantitative risk assessment is necessary. The ninth chapter touches on this. There are 100 questions and answers in chapter 10 that might appear on the PMP exam. Although these questions are not for the exam, they are supplementary to a project that shows these practical instances, so they were selected to fulfill our practical objectives.

## CONCLUSION

In conclusion, the effective completion of building projects is largely dependent on the discipline of construction management. To guarantee that projects are delivered on time, within budget, and to the needed quality standards, construction managers are in charge

Proceedings of Conference on Construction Management

of planning, coordinating, and controlling numerous operations throughout the building process. Project planning, cost estimation, scheduling, procurement, resource allocation, quality control, and risk management are just a few of the many duties and responsibilities involved in the field of construction management. Construction managers collaborate closely with all parties involved in a project, including clients, architects, engineers, contractors, and subcontractors, to set project goals, create comprehensive construction schedules, and manage relationships and communication in an efficient manner. Since it entails converting design principles into workable construction plans, locating resources, and creating realistic timetables, effective project planning is crucial to construction management. Construction managers are essential in cost estimation, project cost monitoring, and finding cost-cutting opportunities. Both time management and quality control are crucial for construction managers to guarantee that projects go forward according to schedule and achieve or surpass necessary standards as they lead project teams, inspire team members, and



developing

# International Journal of Engineering Research in Mechanical and Civil Engineering (IJERMCE)

## Vol 9, Issue 9S, September 2023

make crucial decisions to overcome hurdles, construction managers must have good leadership and management abilities. Since construction managers work as a point of contact for many stakeholders and promote open and fruitful communication, effective communication and collaboration skills are also essential for successful construction management. The need for capable construction managers will remain strong as the construction sector continues to develop. Construction managers will need a broad range of skills, technical knowledge, and the flexibility to adapt to shifting project requirements and technology as the complexity and size of construction projects continue to grow.

#### **REFERENCES:**

- Z. Wu, K. Yang, X. Lai, and M. F. Antwi-Afari, A scientometric review of system dynamics applications in construction management research, *Sustainability* (*Switzerland*). 2020. doi: 10.3390/SU12187474.
- [2] D. G. Mengistu and G. Mahesh, Dimensions for improvement of construction management practice in Ethiopian construction industry, J. Eng. Des. Technol., 2020, doi: 10.1108/JEDT-10-2018-0175.
- [3] K. Park, S. Lee, and Y. Ahn, Construction management risk system (CMRS) for construction management (CM) firms, *Futur. Internet*, 2017, doi: 10.3390/fi9010005.
- [4] X. Wu, W. Zhao, and T. Ma, Improving the impact of green construction management on the quality of highway engineering projects, *Sustain.*, 2019, doi: 10.3390/su11071895.
- [5] M. Drakic-Grgur, Financial Management, Stud. Health Technol. Inform., 2020, doi: 10.3233/SHTI200667.
- [6] M. Villoria Mendieta, Public Management, Eunomia. Rev. en Cult. la Leg., 2019, doi: 10.20318/eunomia.2019.4697.
- [7] A. Wæraas and D. Y. Dahle, When reputation management is people management: Implications for employee voice, *Eur. Manag. J.*, 2020, doi: 10.1016/j.emj.2019.08.010.
- [8] V. Blok, What Is (Business) Management? Laying the Ground for a Philosophy of Management, *Philos. Manag.*, 2020, doi: 10.1007/s40926-019-00126-9.
- [9] J. Glomazic, Management accounting, *Stud. Health Technol. Inform.*, 2020, doi: 10.3233/SHTI200668.

Proceedings of Conference on Construction Management

ISSN (Online) 2456-1290



International Journal of Engineering Research in Mechanical and Civil Engineering (IJERMCE)

Vol 9, Issue 9S, September 2023

## Project Management: Planning, Executing, and Delivering Success

Ms. Anju Mathew

Assistant Professor, Department Of Civil Engineering, Presidency University, Bangalore, India Email Id:anjumathew@presidencyuniversity.in

ABSTRACT: Planning, coordinating, and regulating resources in a methodical manner in order to accomplish specified project goals within predetermined restrictions is known as project management. As businesses realize the value of good project management in achieving successful project outcomes, this discipline has grown in importance across a range of industries. The main principles, procedures, and advantages of project management are highlighted in this chapter. It examines how project managers guide initiatives through to completion, highlighting the significance of effective stakeholder management, leadership, and communication. The crucial facets of project planning, scheduling, budgeting, risk management, and quality control are also covered. An organized framework that encompasses initiating, planning, executing, monitoring and controlling, and closing phases serves as the foundation for project management. Projects advance in a controlled and organized manner because each phase includes precise tasks and deliverables. Project management has many advantages. It makes it possible for businesses to efficiently manage resources, plan ahead, keep expenses under control, and reduce risks. Project management also encourages cooperation, makes good communication possible, and raises stakeholder satisfaction. It promotes creativity, enables effective decision-making, and helps firms succeed overall and remain competitive.

KEYWORDS: Construction, Effective, Industrial, Management, Managers.

### INTRODUCTION

A methodical and strategic approach to planning, managing, and carrying out tasks is known as project management. It entails putting information, skills, tools, and processes to use in order to fulfill project objectives and provide positive results. Across many different industries and sectors, project management is a crucial discipline that enables firms to efficiently manage resources, reduce risks, and accomplish project objectives. Delivering projects within a set of predetermined restrictions, such as time, money, scope, and quality, is the main goal of project management. From the beginning to the end of a project, project managers are in charge of overseeing it. In order to define project requirements, build project plans, and ensure effective project execution, they collaborate closely with stakeholders like customers, team members, and vendors [1], [2].

Project managers determine project goals, objectives, and stakeholders during project initiation, which is the first stage of effective project management. They carry out feasibility assessments, examine project

specifications, and evaluate potential risks and difficulties. Project managers go on to the planning phase after the project has been approved, when they create a detailed project plan that outlines the project's scope, timetable, budget, and resource allocation. Project managers coordinate and oversee project activities during the execution phase to make sure that tasks are carried out in accordance with the plan. To ensure cooperation and effectiveness, they coordinate team members, manage project resources, and assess progress. Additionally, project managers handle project risks, adjusting as needed and putting backup plans in place to keep the project on schedule. Stakeholder management is another essential component of project management. Throughout the course of the project, project managers interact with stakeholders, keeping lines of communication open, controlling expectations, and resolving issues. They make certain that stakeholders are informed, engaged, and happy with the project's progress and results. Project management and quality control go hand in hand. To guarantee that the project satisfies the specified criteria, project managers develop quality standards, monitor project outputs, and execute quality



## Vol 9, Issue 9S, September 2023

control procedures. They carry out routine audits and inspections to make that quality standards are being followed, and where necessary, they take remedial action. Project managers must have strong leadership and communication abilities. They ensure that information flows effectively and that everyone is focused on the project's objectives by facilitating communication between team members, stakeholders, and project sponsors. To keep a happy and effective workplace, project managers offer direction, inspire their teams, and settle disputes [1], [2].

Project management is the systematic planning, organizing, and control of resources to achieve specific project goals within predetermined constraints. This subject has gained prominence across a variety of industries as firms recognize the need of effective project management in attaining successful project outcomes. This chapter emphasizes the key tenets, processes, and benefits of project management. It looks at how project managers oversee projects from start to finish, emphasizing the importance of good stakeholder management, leadership. and communication. Additionally discussed are the critical components of project planning, scheduling, budgeting, risk management, and quality control. The basis of project management is an organized framework that includes the steps of initiating, planning, carrying out, monitoring and controlling, and closing. The fact that each phase contains specific tasks and deliverables allows projects to advance in a controlled and structured manner. There are various benefits to project management. It enables firms to effectively manage resources, foresee needs, keep costs in check, and lower risks. Additionally, project management promotes collaboration, facilitates effective communication, and increases stakeholder satisfaction. It encourages innovation, facilitates wise decision-making, and aids in the general success and competitiveness of businesses.

A methodical technique to planning, managing, and carrying out tasks is known as project management. It is a crucial discipline that supports organizations in achieving project goals, providing successful results, and efficiently managing resources. The supervision of the whole project lifecycle by project managers is essential for maintaining stakeholder satisfaction and adherence to project restrictions. Organizations may increase their project success rates and foster corporate expansion by implementing project management best practices and procedures. Planning, coordinating, and

regulating resources in a methodical manner in order to accomplish specified project goals within predetermined restrictions is known as project management. As businesses realize the value of good project management in achieving successful project outcomes, this discipline has grown in importance across a range of industries. The main principles, procedures, and advantages of project management are highlighted in this chapter. It examines how project managers guide initiatives through to completion, highlighting the significance of effective stakeholder management, leadership, and communication. The crucial facets of project planning, scheduling, budgeting, risk management, and quality control are also covered [3]-[5]. An organized framework that encompasses initiating, planning, executing, monitoring and controlling, and closing phases serves as the foundation for project management. Projects advance in a controlled and organized manner because each phase includes precise tasks and deliverables. Project management has many advantages. It makes it possible for businesses to efficiently manage resources, plan ahead, keep expenses under control, and reduce risks.

Project management also encourages cooperation, makes good communication possible, and raises stakeholder satisfaction. It promotes creativity, enables effective decision-making, and helps firms succeed overall and remain competitive. Industryspecific project management approaches may differ, but the core ideas and procedures always hold true. Cross-functional team leaders, facilitators of cooperation, and ensures of project goals are all responsibilities of project managers. They must have a broad range of capabilities, including leadership, negotiation, and problem-solving abilities. Project managers must also be flexible, resilient, and able to deal with the challenges and unknowns that come with every project. To sum up, project management is a discipline that offers an organized method for successfully planning, carrying out, and controlling projects. Organizations can take advantage of its many advantages, such as better resource use, cost control, and stakeholder satisfaction. Organizations may increase their project success rates, achieve strategic goals, and maintain competitiveness in today's dynamic business climate by implementing strong project management principles and practices.



## Vol 9, Issue 9S, September 2023

#### DISCUSSION

#### The Principle of Project Management

The core guidelines and best practices for successfully managing projects are provided by the project management principles. These guidelines offer project managers a framework for the proper planning, carrying out, and management of projects. Despite possible differences in specific procedures and approaches, the following guidelines are frequently acknowledged and used in project management:

**Clear Objectives:** SMART (specific, measurable, achievable, relevant, and time-bound) objectives must be clearly specified for projects to succeed. A common understanding of the project's goals is created by having clear objectives, which also serve to direct all project operations.

**Project Planning:** A successful project plan includes a clear project scope, a thorough project timeline, a list of the project's resources and requirements, and a detailed project plan. Planning makes ensuring that every aspect of the project is arranged and directed toward accomplishing its goals.

**Stakeholder Involvement:** It's crucial to involve and involve stakeholders at every stage of the project. In order to get their opinion and support, this entails identifying the stakeholders, comprehending their requirements and expectations, and actively engaging and working with them.

**Risk Management:** It's essential to recognize, evaluate, and manage project risks. To reduce risks' influence on project outcomes, project managers must proactively identify potential risks, create risk mitigation methods, and continuously track and manage risks.

**Effective Communication:** Successful project completion depends on honest and efficient communication. Project managers must establish clear lines of communication, make sure that team members and stakeholders can easily exchange information, and actively engage in timely and open communication [5], [6].

**Collaboration And Teamwork:** It's essential to create and support a high-performing project team. Project managers must develop a cooperative and welcoming team environment, foster teamwork, advance information exchange, and offer assistance and direction to team members. Projects frequently experience changes in scope, needs, or outside influences. Assessment of the effects of changes,

stakeholder communication, and implementation of suitable management and control mechanisms are all necessary components of effective change management. Delivering high-caliber results is crucial to successful project management. To guarantee that the project satisfies the specified criteria, project managers must create and enforce quality standards, keep track of project deliverables, and carry out quality control procedures. Project managers ought to adopt a culture that values ongoing development. To improve project management practices and outcomes in upcoming projects, they should evaluate project performance, get feedback, and pinpoint areas for improvement.

**Project Closure:** A successful project closure ensures that all project activities are finished, deliverables are met, and project records are archived in a proper manner. To help with future projects, project managers should perform post-project evaluations, record lessons gained, and share expertise. Project managers can increase project success rates, maximize resource usage, and deliver projects that meet or exceed stakeholder expectations by following these project management principles.

**Construction Management for Industrial Projects** Due to the particular characteristics of industrial projects, specific knowledge and considerations are needed for construction management. Building factories, power plants, refineries, warehouses, and other substantial industrial structures are all included in industrial projects. Such projects demand complicated system coordination, specialized requirements management, and fast and secure construction activity execution. The adherence to norms and standards relevant to the industry is one of the main factors in industrial project management. Strict rules on operational needs, environmental effect, and safety apply to industrial sites. These rules must be thoroughly understood by construction managers who must ensure that the project complies with them at all times. They work closely with regulatory agencies to ensure that the project complies with all legal standards, that all essential permits and approvals are received [7].

Industrial project complexity needs careful planning and coordination. The development of a thorough project plan requires close collaboration between construction managers and all other project stakeholders, such as engineers, architects, equipment suppliers, and subcontractors. They take into account



## Vol 9, Issue 9S, September 2023

variables including site selection, logistics, and the incorporation of specialized machinery and systems. Additionally, they address issues with material sourcing, delivery, and installation. Construction of industrial projects requires effective resource management. Coordination of the acquisition of supplies, machinery, and labor is within the purview of construction managers. To guarantee prompt delivery and proper installation of machinery and systems, they collaborate closely with suppliers and subcontractors. Aside from that, they manage the use of human resources, making sure that qualified personnel with the required knowledge are assigned to particular jobs.

In the administration of industrial projects, health and safety are of utmost importance. Construction managers must put safety procedures first and make sure that all construction-related operations follow strict safety regulations. They create and enforce safety policies, carry out routine inspections, and put risk-reduction strategies into action. Safety is given major importance throughout the construction process for industrial projects due to the frequent use of heavy machinery, toxic materials, and complicated systems. Industrial projects frequently have strict time limitations and limited budgets. To guarantee projects are finished on schedule, construction managers must manage project deadlines effectively. They identify vital paths, create intricate building schedules, and closely watch development. They take remedial action to mitigate risks and are proactive in addressing any delays or problems that can affect the project's timeframe. Additionally, construction managers are essential in cost control, continuously monitoring project costs and putting plans in place to maximize cost effectiveness.

Successful industrial project management depends on effective communication and teamwork. Construction managers serve as a focal point of contact for all parties involved in a project, promoting open communication and coordination. They hold routine gatherings where they discuss the status of the project and resolve any issues or disputes that may come up. Construction managers are essential in preserving positive client connections, assuring their satisfaction, and dealing with any adjustments or revisions to the project's scope. In conclusion, managing construction for industrial projects involves specialized skills and knowledge. In order to manage these projects effectively, it is necessary to coordinate complicated systems, address industry-specific laws, and maintain efficiency. Construction managers need to be wellversed in the demands of industrial construction, have strong coordination and planning abilities, and be able to manage resources and budgets. Construction managers help industrial projects be done successfully by utilizing their knowledge in these fields [8].

#### **Project Characteristics**

One of the most important tools in a project manager's toolbox is the ability to choose and assign the best employees to various locations within the same business. Some international projects involve people cultures. from manv nations. educational backgrounds, occupations, and skill sets. Despite their many disagreements, they must collaborate to do the assignment within the specified deadline. To meet project goals on schedule and within budget, the project manager must plan the deployment of the individuals who are available and the variety of capabilities they provide. Given how many various disciplines are combined in most projects, this ability has grown in importance. In construction projects, for instance, there are teams for building the reinforcing concrete and other teams for finishing the work, such as plumbing and electrical installations. It is the project manager's responsibility to coordinate the deployment of each branch's unique specialized technologies and skills. It is the project manager's responsibility to make sure the best job is completed on schedule.

The drivers of cost and time compete for the project manager's attention. The project manager has the duty to strike the proper balance in each project because only one of these may serve as the primary motivator. A balancing act is unavoidable due to the choice of the primary driver in each The project manager, the project's director, the project's sponsor, and other significant stakeholders all participate in the decisionmaking process. In certain projects, cutting costs is the main concern, but hitting the deadline is a secondary concern. In the construction of homes, mosques, churches, museums, and other projects with a social component, for instance, the owner's investment may not be adversely impacted by a slight extension of the project's completion timeline. On the other side, the owner's estimated earnings for projects including the building of hotels, oil and gas extraction, or refineries are quite sensitive to unanticipated delays in the completion date. The owner of a hotel that is



## Vol 9, Issue 9S, September 2023

currently under construction will similarly be concerned to minimize losses in room rental revenues resulting from project completion delays. For instance, if the gain of production from an oil project is 50,000 barrels of oil per day, with an oil price of \$80, every day that can be saved gains the owner \$4,000,000. The project manager is responsible for making sure that everyone working on the project is fully informed of the main driver and its significance in tangible terms like these, as well as for finding ways to encourage work teams involved in the project's design or execution to offer their own suggestions, recommendations, and action steps that will increase everyone's ability and determination to work toward the same goals [8], [9].

The project manager must simultaneously decide how to effectively balance how certain proposals affect the limitations of the cost/time tradeoff in each unique situation. For instance, during a housing project, the engineers can propose utilizing a cement type that offers a rapid setting to shorten the construction period, but it will increase the cost. Is this suggestion approved? It will undoubtedly not be approved. On the other hand, take into account the situation where a suggestion is made to utilize materials that are the cheapest but take extra time to import from overseas, which will delay the project by a few days, during the construction of an oil or gas plant or new offshore platform. Is this suggestion approved? Obviously, this plan is unsuitable, but if it were put forth in another projectsay, one involving residential or administrative buildingsor in another project of a related nature, it would be fantastic and acceptable. Projects differ from continuing operations and other initiatives in that they have unique qualities. It's essential to comprehend these traits for efficient project management. The following are the main traits of projects: Projects have a start date and an end date, making them temporary. Instead of being ongoing, they have a set time frame within which project goals are accomplished. Once the project is over, its particular collection of tasks and outputs vanishes.

**Unique:** Every project has its own particular aims, objectives, and requirements. Projects are started to fulfill a particular need or opportunity, and they frequently come with new difficulties and circumstances. Projects have a clearly defined scope that details the tasks to be carried out and the products to be generated. The scope provides stakeholders with clarity by establishing limits and outlining what is

included and excluded from the project. Project difficulty can vary depending on aspects including size, scope, and technical needs. It calls for careful planning, coordination, and management because they may entail complex systems, numerous stakeholders, and interdependent activities.

Cross-Functional: Projects frequently ask for the participation of people from many disciplines and organizational functions. To assemble the different experience and abilities required to accomplish project objectives, cross-functional teams are formed. Projects frequently take place in an environment of ambiguity. Unknown variables, dangers, and dependencies may have an impact on the results of a project. To effectively manage risks, project managers must traverse uncertainty and devise strategies. Projects that are goal-oriented are concentrated on accomplishing particular objectives and aims. These objectives are in line with the organization's or clients larger strategic aims. The degree to which these objectives are achieved determines the success of the project. Projects involve a variety of stakeholders, each with their own interests, expectations, and degree of influence. Clients, end users, project sponsors, team members, and external organizations can all be stakeholders. Stakeholder management is essential to the success of any project. Allocating resources is necessary for projects, including allocating human, financial, material, and equipment resources. To accomplish project objectives while staying under budgetary limits, project managers must efficiently manage and maximize the utilization of these resources.

#### **Construction Management for Industrial Projects**

Due to the distinctive nature of these projects, construction management for industrial projects requires specialized considerations and experience. Construction of expansive facilities including factories, power plants, refineries, and warehouses is a common task for industrial enterprises. Knowledge of industry-specific laws, safety procedures, and technical systems is necessary for managing industrial projects. Several crucial facets of construction management for industrial projects are listed below:

**Regulation Compliance:** Industrial projects must adhere to strict rules on operating needs, environmental effect, and safety. Construction managers are responsible for ensuring that these rules are followed throughout the whole construction



## Vol 9, Issue 9S, September 2023

process. To get the essential permissions and approvals, they collaborate closely with regulatory agencies.

**Project Management:** In industrial construction management, effective project management is essential. Construction managers create comprehensive project plans while taking into account several aspects, including site selection, logistics, and the integration of specialized tools and systems. To ensure a thorough and coordinated strategy, they collaborate with engineers, architects, and other stakeholders.

**Resource Management:** Industrial initiatives require effective resource management. Construction managers organize the hiring of personnel, machinery, and supplies. They make sure that supplies and equipment arrive on time and assign knowledgeable personnel to particular jobs.

Safety and Risk Management: The management of industrial projects places a high focus on safety. Construction managers put a high priority on safety procedures and make sure that all construction-related operations follow tight safety regulations. They examine potential risks related to heavy machinery, hazardous materials, and complicated systems, conduct routine safety inspections, put risk mitigation measures into place, and conduct safety inspections. Industrial projects frequently face strict budgetary restrictions and cost limitations. Construction managers apply cost control strategies, keep a tight eye on project spending, and maximize cost effectiveness. They locate possibilities to reduce costs without sacrificing project goals or quality.

Timeline Management: To ensure projects are completed on time, construction managers create and oversee project timetables. They pinpoint key routes, keep tabs on development, and proactively deal with any delays or problems that can affect the project's schedule. To achieve project goals and reduce disruptions, effective timeline management is crucial. Collaboration and Communication: In industrial project management, effective collaboration and communication are essential. Construction managers serves as a focal point for coordination and open communication amongst project stakeholders. They hold regular meetings, give status updates, and quickly resolve issues or disputes. Construction managers create and uphold quality standards to guarantee that projects adhere to predetermined industrial specifications. To monitor the work being done and

address any quality issues, they regularly perform inspections and quality audits. To provide industrial projects of the greatest caliber, quality control procedures are essential. Project scope, need, and external factor modifications are common in industrial projects. Construction managers may effectively manage and control changes by determining their impact, informing stakeholders, and putting in place the necessary measures to reduce disruptions.

**Project Closure:** A successful project closure ensures that all project activities are finished, deliverables are met, and project records are archived in a proper manner. To guarantee a smooth transition to the operational phase, construction managers perform post-project assessments, record lessons learned, and monitor progress. Industrial projects demand particular knowledge, skill, and considerations for construction management. Construction managers must handle legislation specific to their business, put safety first, make the best use of available resources, and guarantee the timely and economical completion of projects. For industrial construction management to be successful, effective teamwork, communication, and quality control are essential.

#### CONCLUSION

In order for businesses to successfully plan, carry out, and control projects so that they may accomplish their goals, project management is an essential discipline. It entails a methodical approach, making use of information, skills, resources, and processes to produce good results within specified boundaries. Project success is built on the fundamentals of project management, which include clear objectives, efficient planning, stakeholder participation, risk management, communication, teamwork, and continual improvement. Project management understands that each project is transitory and distinct, needing particular methods and methodologies to deal with complexities and uncertainties. The necessity of effective project start, planning, execution, monitoring, and closing is emphasized. The coordination and leadership of cross-functional teams, resource management, risk mitigation, and efficient communication and collaboration are all crucial tasks performed by project managers. Projects require a clear scope, clearly defined deliverables, and adherence to quality standards. They also bring together a variety of stakeholders. In order to ensure



### Vol 9, Issue 9S, September 2023

that projects are finished on time, within budget, and in accordance with the necessary requirements, project management includes the effective management of time, cost, scope, and quality. Effective change management, adjusting to changing project needs, and dealing with potential risks and concerns are also part of it. Organizations can maximize project success rates, minimize risks, improve stakeholder satisfaction, and optimize resource utilization by applying project management principles. In addition to facilitating effective decision-making and encouraging accountability, project management offers a structured method for dealing with problems and changes that develop during the course of the project's lifecycle. Project management is still a useful discipline for businesses across a range of industries in a continuously changing business environment. They can effectively develop, carry out strategic initiatives, and adjust to market demands thanks to it. Organizations can improve their project delivery skills, foster organizational growth, and produce desired results by adopting the principles and practices of project management.

#### **REFERENCES:**

- D. Toljaga-Nikolić, M. Todorović, M. Dobrota, T. Obradović, en V. Obradović, Project management and sustainability: Playing trick or treat with the planet, *Sustain.*, 2020, doi: 10.3390/su12208619.
- [2] A. Tereso, P. Ribeiro, G. Fernandes, I. Loureiro, en M. Ferreira, Project Management Practices in Private Organizations, *Proj. Manag. J.*, 2019, doi: 10.1177/8756972818810966.
- [3] S. Armenia, R. M. Dangelico, F. Nonino, en A. Pompei, Sustainable project management: A conceptualization-oriented review and a framework proposal for future studies, *Sustainability* (*Switzerland*). 2019. doi: 10.3390/su11092664.
- [4] R. Müller, N. Drouin, en S. Sankaran, Modeling Organizational Project Management, *Proj. Manag.* J., 2019, doi: 10.1177/8756972819847876.
- [5] O. Dubois en G. Silvius, The relation between sustainable project management and project success, *Int. J. Manag. Sustain.*, 2020, doi: 10.18488/journal.11.2020.94.218.238.
- [6] D. Özkan en A. Mishra, Agile Project Management Tools: A Brief Comprative View, *Cybern. Inf. Technol.*, 2019, doi: 10.2478/cait-2019-0033.
- [7] G. Silvius en R. Schipper, Exploring responsible project management education, *Educ. Sci.*, 2019, doi: 10.3390/educsci9010002.
- [8] S. Moradi, K. Kähkönen, en K. Aaltonen, Project

managers' competencies in collaborative construction projects, *Buildings*, 2020, doi: 10.3390/buildings10030050.

[9] J. Kivilä, M. Martinsuo, en L. Vuorinen, Sustainable project management through project control in infrastructure projects, *Int. J. Proj. Manag.*, 2017, doi: 10.1016/j.ijproman.2017.02.009.

developing



## Vol 9, Issue 9S, September 2023

## Project Life Cycle: Phases and Key Milestones

Ms. Appaji Gowda Shwetha

Assistant Professor, Department Of Civil Engineering, Presidency University, Bangalore, India Email Id:shwetha.a@presidencyuniversity.in

ABSTRACT: The phases that a project goes through from its inception to its completion are referred to as the project life cycle. It offers a well-structured framework for efficiently coordinating and carrying out tasks. The essential phases of a typical project are covered in the project life cycle chapter, which includes initiation finding a need or opportunity that the project will try to fulfill is done during this initial step. Determining the project's goals, completing feasibility studies, and determining its viability are important actions. The project's commencement phase entails getting the go-ahead and support from the necessary parties. Planning Project plans are created during this phase to direct project execution. The project scope must be defined, activities and deliverables must be identified, resources and time needs must be estimated, and a detailed project schedule must be created. In order to handle potential risks and uncertainties, the planning phase also includes risk assessment and the creation of mitigation plans. Execution the project plans are put into action during the execution phase. It entails managing project resources, allocating duties to team members, and carrying out project activities in accordance with the established budget and schedule. During this phase, it is essential to effectively communicate, keep track of developments, and maintain quality control to guarantee project goals are accomplished. Observation and Regulation Continuous project progress evaluation in relation to the project plan is required throughout this phase. It entails keeping track of project milestones, managing modifications, figuring out and dealing with problems and hazards, and making sure the project stays on schedule. Project managers can make necessary adjustments using monitoring and control activities to keep the project on track and within its budget.

KEYWORDS: Cycle, Feasibility, Management, Project, Phase.

#### **INTRODUCTION**

A key idea in project management, the project life cycle explains the sequential stages that a project goes through from inception to completion. It offers a wellorganized framework for planning and managing projects, guaranteeing that they are carried out methodically and under control. The project life cycle is divided into various phases, each of which has unique goals, tasks, and activities. The project's commencement phase is where it all starts. It entails determining whether there is a commercial opportunity or necessity that justifies a project and then deciding whether to move forward with it. The project is defined, the initial stakeholders are identified, and the project's viability is evaluated at this phase. The high-level goals, objectives, and scope of the project are outlined in the project charter or start document [1], [2]. The project's comprehensive plan is created at this phase. The goals, scope, deliverables, and deadlines of the project are all defined in this process. Resources and duties are assigned, and the project team is put together. Plans for risk analysis and management as well as programs for communication

and quality control are created. The project plan acts as a road map for carrying out the project. The project's actual work is done during the execution phase. The project team performs the scheduled tasks in an effort to complete the project's deliverables. Tasks are carried out and resources are used in accordance with the project plan. In order to make sure that the project proceeds as intended during this phase, effective communication, coordination, and monitoring are essential. Project progress is routinely compared to the project plan during the monitoring and control phase. To spot any deviations from the plan, key performance indicators including cost, schedule, and quality are tracked. To keep the project on pace, changes are managed, risks are identified and addressed, and appropriate corrective measures are adopted.

The project comes to a conclusion during the closure phase. Review of final deliverables and comparison of project results with original goals. Lessons learnt are properly recorded for use in future projects, and the project is now finished. Any remaining administrative activities, such as final payments and contracts, are finished, and all project chapterwork, including reports and records, is preserved. Project managers may efficiently plan, carry out, and control projects



### Vol 9, Issue 9S, September 2023

thanks to the project life cycle, which offers a structured approach to project management. It enables the orderly evolution of a project through each of its phases, guaranteeing the completion of crucial tasks and deliverables. Organizations may increase project success rates, optimize resource utilization, and deliver projects that meet stakeholder expectations by adhering to the project life cycle. The phases that a project goes through from its inception to its completion are referred to as the project life cycle [3], [4].

It offers a well-structured framework for efficiently coordinating and carrying out tasks. The essential phases of a typical project are covered in the project life cycle chapter, which includes: Identifying a need or opportunity that the project seeks to fulfill is the first step in the project's development. Determining the project's goals, completing feasibility studies, and determining its viability are important actions. The project's commencement phase entails getting the goahead and support from the necessary parties. Project plans are created during this phase to direct project execution. The project scope must be defined, activities and deliverables must be identified, resources and time needs must be estimated, and a detailed project schedule must be created. In order to handle potential risks and uncertainties, the planning phase also includes risk assessment and the creation of mitigation plans. The project's plans are put into effect during this phase. It entails managing project resources, allocating duties to team members, and carrying out project activities in accordance with the established budget and schedule. During this phase, it is essential to effectively communicate, keep track of developments, and maintain quality control to guarantee project goals are accomplished.

During this phase, the project's advancement is continuously checked against the project plan. It entails keeping track of project milestones, managing modifications, figuring out and dealing with problems and hazards, and making sure the project stays on schedule. Project managers can make necessary adjustments using monitoring and control activities to keep the project on track and within its budget. The project's formal conclusion is signaled by the closing phase. It entails completing a final project review, completing the project deliverables, and getting stakeholders' approval. The recording of lessons learned and the preservation of project data for future use are also part of the closure phase. Closing a project guarantees that its objectives are met and that resources are efficiently transferred to new projects. The project life cycle offers a structured and methodical approach to project management. Each phase has unique goals, tasks, and deliverables, and the changeover between them is frequently managed by formal approval procedures. The project life cycle acts as a road map for project managers, assisting them as they move through the many phases of project management and promoting efficient decisionmaking, control, and communication at all times [3], [5].

#### DISCUSSION

#### **Project Life Cycle**

The definition of a project is a collection of tasks with beginning, middle, and ending times. Depending on the nature of the project, these activities change from one project to the next. For illustration, a cultural or a residential building, hospital, road and bridge project, or an industrial project are examples of social or civil projects with distinct characteristics. The analysis that comes after restricts its focus to industrial projects. According to the scope and cost of the project, civil projects generally differ from one to the next. It might be anything from building a nuclear facility to a security room. As a result, especially in poorer nations, the quality varies depending on the magnitude of the project. Applying a quality control to a small project may be sufficient only in cases where local engineering firms or contracting firms do not want to compete internationally. Because raising the quality will increase the overall cost of the project they will complete, it is as if these businesses had quality assurance tracking systems that will likewise raise the project's overall cost.

As a result, they frequently limit their quality control to the building's structural safety. There are numerous execution firms or engineering offices at work on large projects. Because of this, we also need to consider how important and necessary it is for businesses to create quality assurance procedures, as well as how important it is to carry out quality control based on project specifications at every stage of the project. Construction project stages begin with a feasibility study, are followed by project preliminary studies, comprehensive studies, and detailed drawings. The project will then be given to the operation team to manage. A successful project that can provide



## Vol 9, Issue 9S, September 2023

advantages and a fair return on investment to the owner and all parties involved in the project requires many different types of quality control at each step. Every project's life cycle is depicted in Figure 1.

This statistic shows that just 5% of the project's progress is accounted for by a feasibility study, and only 25% of the project's progress is accounted for by the completion of the engineering designs. The implementation phase of a project is by far the most time- and money-consuming. As seen in Figure 1, senior management should know the answer to this query following the feasibility study. Will the project

be completed or abandoned? This is the entrance. If the scenario is favorable, proceed through the gate to the preliminary studies, which will give a more precise evaluation of the project. The project will next need to advance to the detailed engineering and construction phase, which will require another decision. The project owner, the contractor, and the consulting engineer all have a part to play in each phase. Every system has a unique project management approach, and each phase of these approaches has unique characteristics and situations [6], [7].

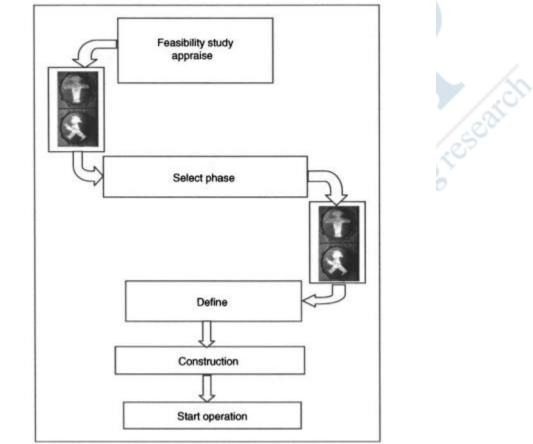


Figure 1: Represting the steps involved in the Project life cycle [Research Gate].

#### **Construction Management for Industrial Projects**

Changes to the scope of work (SOW) in the employment context that make each stage clear for each of the three parties. The project life cycle's tendency to vary periodically is one of its traits. There are varying numbers of employees and personnel in each period of time. Project. For instance, the number can be relatively low at the start of the project before rising as more activities are completed and then progressively falling till the project is completed. The shift in personnel for the project is depicted in Figure



## Vol 9, Issue 9S, September 2023

2. The project manager should have the abilities to deal with changes that take place throughout the course of the project, as seen in the above image.

#### **Initiation of the Project**

Like an owner, an engineering consultant, and a contractor, there are numerous project managers involved in every significant project. The steps we will go over should be followed by all of them, but each person will follow them differently depending on their goals, targets, and company systems. Typically, the drafting of a formal agreement known as the project charter marks the beginning of every project. The

Project Management Professional (PMP) guide describes the project charter, however each firm has a different name for it. This chapter is crucial for kicking off a project in the appropriate way. Starting a project can be done for a variety of reasons. Making money is typically a commercial and industrial company's primary motivation when undertaking a project. To follow rules and laws set forth by the government, to improve a company's health, safety, and environment (HSE), to assist in the immediate cleaning of the Gulf of Mexico following the 2010 oil spill, and for a variety of other reasons are also valid justifications for undertaking projects

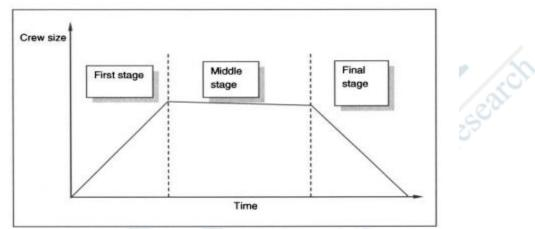


Figure 2: Repestign the change of crew size during project life time [Research Gate].

Some commercial and industrial organizations keep their projects up to date with emerging technology. Due to the significance of this work, a project charter is defined in the third edition of the Project Management Professional Book of Knowledge (PMPBOK) and is expanded upon. Additionally, it suggests that the project charter be approved before the client contract is finished. Noting that everyone, including project managers, is both a supplier and a customer at the same time, the definition of the customer is broad. The customer's signature on the contract should clearly state the scope of the work and the deliverables because there are very few changes that may be made to the scope after the contract has been signed. As a result, the project charter will be able to include all the necessary information. The PMPBOK defines a project charter as a document that formally approves a project and directly or indirectly refers to other chapters, including business needs and

product definitions. Since the project manager will not be determined at this point, the senior project manager often creates this document; therefore, it must be clear, accurate, and concise. Because the top senior management does not have time to thoroughly review the document, putting the reference is not advised. Additionally, I concur with Newell that this text need to be brief. If the document is lengthy, you will encounter numerous queries [1], [8].

#### Getting to the Scope Baseline

As it specifies the project's agreed-upon scope and serves as a framework for planning and execution, reaching the scope baseline is a crucial stage in project management. The work breakdown structure (WBS), the project's scope verification and control procedures, and the project scope statement make up the scope baseline. A step-by-step procedure to reach the scope baseline is provided below:



## Vol 9, Issue 9S, September 2023

**Initiation Phase:** Beginning with the project's initiation phase, the scope baseline is established. In this phase, the project goals, the business need or opportunity, and the first high-level scope are all identified.

**Gathering of Requirements:** After the project is started, the following phase is to collect and record the project requirements. To comprehend and gather the necessary project needs, this entails involving stakeholders and using strategies such as conducting interviews, workshops, and other requirements elicitation procedures.

**Scope Definition:** The project team and stakeholders collaborate to define the scope after having the requirements in hand. The scope specifies the parameters of the project and lists the deliverables that are included and excluded. Clarity and expectations are established for the project through the scope specification.

**Planning the Scope:** In this stage, the scope is further honed and divided into more manageable parts. The project team creates a work breakdown structure (WBS) to break the scope down into more manageable work packages or activities. The WBS organizes project work and assists in identifying all required deliverables. Verifying the scope with the stakeholders is crucial after the scope has been determined and divided into work packages. To establish alignment and agreement, this entails evaluating the project scope statement, WBS, and other project materials with the stakeholders.

Throughout this phase of verification, any necessary modifications or edits are made. Controlling the project's scope makes ensuring that it stays within its predetermined parameters. It entails keeping an eye on the project's scope and managing any modifications or requests for added scope. A scope change request evaluation and approval or rejection procedure is established, ensuring that any accepted changes are effectively included into the project. Project managers and teams can create a reliable scope baseline by following these procedures. The scope baseline offers a clear knowledge of what must be achieved, aids in project time and resource estimation, and acts as a point of reference throughout the project's execution. It lays the groundwork for successful project planning, resource allocation, and completion.

### **Feasibility Study**

Planning and decision-making for a project must include a feasibility assessment. It is an evaluation carried out to ascertain the viability and practicality of a proposed project. A feasibility study's objectives include determining the project's technical, financial, and legal viability as well as any potential risks or difficulties that might compromise its success. The following are the main elements of a feasibility study that are frequently present:

**Project Description:** The feasibility study starts off by giving a thorough and in-depth explanation of the proposed project's goals, parameters, and deliverables. It provides a high-level summary of the project's objectives and identifies the opportunity or problem it seeks to solve.

**Technical Feasibility:** This section of the study looks at the project's technical components, such as if the required resources are available and what kind of technology and expertise is needed. It determines if the project can be completed successfully from a technical standpoint, taking into account elements like infrastructure, tools, and compatibility with current systems.

**Economic Feasibility:** The project's financial viability is assessed in terms of economic feasibility. Performing a cost-benefit analysis and calculating the project's costs, prospective revenue, and return on investment are all part of it. The research takes into account variables including demand in the market, pricing, operating costs, and any hazards that could affect the project's financial viability.

Legal and Regulatory Feasibility: This section evaluates whether the proposal complies with all applicable laws and regulations. It looks at all of the legal requirements related to the project, including licensing, zoning laws, environmental impact studies, and other permits and licenses. For the project to be implemented successfully, compliance with relevant rules and regulations is essential.

**Risk Assessment:** An exhaustive review of potential risks and difficulties that might have an impact on the project's success is part of every feasibility study. It analyzes and assesses internal and external risks, including operational, financial, market, and technical hazards. Strategies for risk reduction are created to lessen the effect of potential hazards on the project.

Schedule and Resource Assessment: This section looks at how much time and money the project will



## Vol 9, Issue 9S, September 2023

need. By taking into account dependencies, resource availability, and potential restrictions, it determines if the planned project can be finished within the intended period. Plans for resource allocation are created along with a realistic project timetable.

Analysis of Stakeholders: A feasibility study takes into account the viewpoints and objectives of numerous parties involved in or impacted by the project. Key stakeholders are identified, their needs and expectations are evaluated, and their potential impact on the project is calculated. In order to promote successful communication and collaboration throughout the project, stakeholder engagement strategies are devised. Project stakeholders can decide whether to move forward with the project, change the project's scope or strategy, or abandon it if it is shown to be infeasible based on the feasibility study's findings. The analysis offers insightful information on the project's viability, potential dangers, and necessary risk mitigation steps. It creates a strong framework for future project planning and execution. Each project phase vary depending on the nature, circumstances, value, and aim of the project. Each phase also has a varied importance and impact on the project as a whole.

The owner's idea emerges in the first step, followed by the feasibility research phase. The geologist and petroleum engineering team, whose concept is based on oil and gas reservoir characteristics, are the proprietors in an oil and gas project. As this analysis will take into account the anticipated variation in the price of oil, gas, and other petrochemical products over the course of the project, it will be carried out by highly qualified personnel at a high level of the organization. They have records and lessons learnt from previous projects because their experience is built on similar, earlier undertakings. The choice of the group or consulting firm that will carry out this feasibility study is crucial during this initial phase. In certain circumstances, an engineering firm may provide input to carry out a general engineering research regarding the project and estimate the cost based on their expertise.

The preliminary (FEED) study phase comes after the feasibility study phase, which is also known as the evaluate phase. These two phases are extremely important and crucial since they establish the project's goal and reveal engineering concepts through the preliminary research. Applying the Japanese maxim Think slowly and act quickly is preferred, particularly during the feasibility study stage, which is the stage where the project's objective is established. For these reasons, we must use extreme caution when using the economic data at this time. At this point, the economic side is crucial, but the engineering contribution is quite minimal.

#### Feed (Preliminary) Engineering

Following the conclusion of a project's feasibility assessment, this stage is the next step. The importance of the feed engineering phase of the preliminary engineering studies is equal to that of the first stage. Since the success of the project as a whole depends on the engineering research in this phase, it is one of the most crucial and dangerous phases of engineering and professionalism of the project. Due to the importance of this stage, the engineering consultancy business doing this study should have substantial expertise working on projects of this nature. For instance, a project involving liquefied natural gas (LNG) requires an experienced office. Another illustration would be offshore projects that make use of Floating Production Storage and Offloading (FPSO) and require a specialized consulting office that has experience with projects of this nature. The phase of feed engineering is to offer the type of structure, whether it would be a steel or concrete structure, in the case of small projects like residential, administrative, or a small factory.

If a concrete structure is chosen, the engineer should specify whether it is precast, pre-stressed, or regular concrete. The engineer should also choose the type of slab structure system, such as solid slab, flat slab, hollow blocks, or others. The location of the columns and the structure system are also determined during this phase, along with whether a high-rise building will use a frame or shear wall. In conclusion, the preliminary engineering serves to compare these options and the variations based on the size of the structure itself and the owner's needs. This phase is known as the select phase because the reasonable structure system and related mechanical or electrical system will be chosen. There will be additional studies at this stage for major projects like petrochemical plants or new platforms, including geotechnical, met ocean, seismic, and environmental assessments. The primary goal of this study is to propose a plan for petroleum projects based on factors including building location, road design, and hazard area classification. Additionally, based on the geotechnical investigations, it must choose the type of foundation, such as driven



## Vol 9, Issue 9S, September 2023

or rotational piles, shallow foundations, or both. In the case of oil and gas projects, we must carefully consider the product's transfer and trade-off mechanisms and choose the best transfer strategies among the available options.

Now it is evident that, due to the gravity of that stage and the requirement for extensive experience, the owner of large projects should have qualified engineers and administrative teams that can follow up on preliminary studies in order to achieve the project's goal and coordination between the various project disciplines, such as civil, mechanical, electrical, and chemical, as all the disciplines typically intersect at this stage. In general, the owner must create the Statement of Requirement (SOR) document during the creation of engineering requirements, regardless of the project's size. The SOR will be a comprehensive document that includes all of the owner's needs and information about the project and its goal. This document serves as the foundation for the mission chapters quality assurance system since it must include all of the information that the owner has requested. The SOR document must have an overview of the entire project, as well as a document with all relevant project information, including goals, proposals, and the owner's necessary specifications. The owner's technical information, such as the land's location, coordinate system, and specifications, is also included in this document. Noting that the engineering firm will give the Cost Time and Resources (CTR) sheets based on this document, this document will be a part of the contract document between the owner and the engineering firm [7], [9].

#### CONCLUSION

A well-structured framework for managing projects from conception to completion is offered by the project life cycle. It includes a number of sequential phases that direct project managers and teams in efficiently planning, carrying out, and supervising projects. The project life cycle takes into account that projects are transient in nature and that a methodical strategy is necessary to accomplish project goals within predetermined restrictions. Project objectives, scope, and stakeholders are identified at the project commencement phase. The planning phase is generating a thorough project plan, which includes specifying project requirements, developing a work breakdown structure, and establishing project

deadlines, budgets, and quality standards. The project work is carried out in accordance with the plan throughout the execution phase. Project teams work together, tasks are carried out, and progress is tracked and managed. To keep the project on course and guarantee the delivery of project deliverables, adjustments are made as required. Continuous evaluation of project performance in relation to the project plan is a part of the monitoring and control phase. Risks are controlled, key performance indicators are monitored, and modifications are evaluated and incorporated into the project. In order to fulfill stakeholder expectations and meet project objectives, effective stakeholder management and communication are essential during this phase. The project concludes with the closure phase, during which the last deliverables are examined and assessed. Both project material and lessons learned are archived. Activities for project closure ensure a smooth transition to operations or the following project and offer a chance to consider successes, difficulties, and opportunities for development.

#### **REFERENCES:**

- J. Cha en E. Maytorena-Sanchez, Prioritising project management competences across the software project life cycle, *Int. J. Manag. Proj. Bus.*, 2019, doi: 10.1108/IJMPB-11-2017-0145.
- [2] L. van den Ende en A. van Marrewijk, The ritualization of transitions in the project life cycle: A study of transition rituals in construction projects, *Int. J. Proj. Manag.*, 2014, doi: 10.1016/j.ijproman.2014.02.007.
- [3] S. Hassan, N. Farhana, S. Aishah, S. Mahirah, en J. K. F. Jimisiah, Evaluating critical success factors and level of challenges in project life cycle (PLC, *Int. J. Eng. Technol.*, 2018, doi: 10.14419/ijet.v7i2.29.13131.
- [4] M. Agung Wibowo, S. A. K. A. Uda, en Zhabrinna, Reducing carbon emission in construction base on project life cycle (PLC), 2018. doi: 10.1051/matecconf/201819506002.
- [5] M. Jensen Oellgaard, The performance of a project life cycle methodology in practice, *Proj. Manag. J.*, 2013, doi: 10.1002/pmj.21357.
- [6] S. Addyman, S. Pryke, en A. Davies, Re-Creating Organizational Routines to Transition Through the Project Life Cycle: A Case Study of the Reconstruction of London's Bank Underground Station, *Proj. Manag. J.*, 2020, doi: 10.1177/8756972820943436.
- [7] P. Matějka en A. Tomek, Ontology of BIM in a



developing

# International Journal of Engineering Research in Mechanical and Civil Engineering (IJERMCE)

## Vol 9, Issue 9S, September 2023

Construction Project Life Cycle, 2017. doi: 10.1016/j.proeng.2017.08.065.

- [8] X. Zhang, H. Bao, H. Wang, en M. Skitmore, A model for determining the optimal project life span and concession period of BOT projects, *Int. J. Proj. Manag.*, 2016, doi: 10.1016/j.ijproman.2016.01.005.
- [9] M. Cavalieri, R. Cristaudo, en C. Guccio, On the magnitude of cost overruns throughout the project life-cycle: An assessment for the Italian transport infrastructure projects, *Transp. Policy*, 2019, doi: 10.1016/j.tranpol.2019.04.001.

connecti



## Vol 9, Issue 9S, September 2023

## Economic Risk Analysis: Assessing Vulnerabilities and Mitigating Uncertainties

#### Mr. BHAVAN KUMAR

ASSISTANT PROFESSOR, DEPARTMENT OF CIVIL ENGINEERING, Presidency University, Bangalore, India Email Id:bhavankumar.m@presidencyuniversity.in

ABSTRACT: Decision-making in many areas, including business, finance, and investment, must include consideration of economic risk. It entails evaluating and measuring the conceivable monetary risks connected to a specific course of action or investment. The fundamental ideas and techniques used in economic risk analysis are summarized in this chapter. Identification, measurement, and evaluation of potential risks that could affect the financial performance and feasibility of a project, investment, or business decision are the main goals of economic risk analysis. It includes the analysis of a range of elements that may have an impact on a venture's results and profitability, including market conditions, economic indicators, governmental changes, and financial variables. Statistical analysis, scenario analysis, sensitivity analysis, and simulation approaches are methodologies frequently used in economic risk analysis. The potential effects of various risk factors on financial outcomes, including as cash flows, sales, costs, and profitability, can be quantified with the aid of these techniques. Identification and classification of various risk types, such as market risk, credit risk, operational risk, liquidity risk, and geopolitical risk, are part of the risk assessment process. Specific analysis and evaluation methods catered to each category of risk are required. Decision-makers can learn about potential downside risks through economic risk analysis, generate wise judgments, and create risk-reduction plans. It assists in determining the likelihood and severity of unfavorable outcomes, enabling the allocation of resources, diversification of investments, and application of risk management techniques to reduce possible losses.

KEYWORDS: Analysis, Economic, Financial, Investment, Project, Value.

#### **INTRODUCTION**

Economic risk analysis is a crucial part of decisionmaking in many areas, including project management, finance, and business. It entails assessing the monetary risks and uncertainties connected to a project, investment, or economic decision. Assessing probable effects of numerous economic factors on anticipated returns, expenses, and total financial results is the goal of economic risk analysis. By taking into account the risks and uncertainties that come with economic situations, economic risk analysis aims to help people make wise decisions. Organizations and individuals can create strategies to effectively manage or mitigate risks by recognizing the potential hazards [1], [2]. Economic risk analysis includes several crucial components, including:

**Risk Identification:** Identifying potential risks and uncertainties that can affect the choice or investment is the first stage in economic risk analysis. This involves taking into account variables including shifts in the market environment, inflation, interest rates, currency fluctuations, changes in the law, and disruptions in the supply chain.

**Risk Assessment:** After hazards have been identified, they are evaluated to ascertain their likely occurrence and potential impact. To evaluate prospective risks and their potential influence on the decision, both quantitative and qualitative methodologies are utilized to analyze historical data, industry trends, expert opinions, and other pertinent information. Scenario analysis is a method used in economic risk analysis to examine many potential future scenarios and the hazards involved. This entails developing a number of scenarios that reflect various economic situations and assessing the probable effects of each scenario on the choice or investment. Decision-makers can gauge the strength of their plans and create backup plans by taking into account various eventualities [3], [4].

**Sensitivity Analysis:** Sensitivity analysis is another tool in economic risk analysis that assesses the effects of changing a particular variable or set of assumptions on the financial results. It aids in identifying the main sources of risk and uncertainty and evaluates how sensitive a decision is to changes in those factors. This



## Vol 9, Issue 9S, September 2023

approach sheds light on how susceptible the choice may be to various economic circumstances. Economic risk analysis also includes the development of solutions to reduce or manage the risks that have been identified. The use of diversification, hedging, insurance, contracts, contingency planning, and other risk management strategies may fall under this category. The goal is to improve the overall risk-return balance and reduce the potential negative effects of economic risks.

Making a Decision: In the end, the knowledge gathered through economic risk analysis is used to assist in making a decision. The analysis gives decision-makers a more thorough grasp of the possible risks and uncertainties related to a specific choice or investment. As a result, they are better equipped to make decisions, balancing prospective risks with anticipated rewards and matching their tactics to their level of risk tolerance and the goals of their organizations. Finally, economic risk analysis is a crucial instrument for identifying and controlling financial risks and uncertainties while making decisions. By assessing the probable influence of economic considerations on anticipated outcomes, it aids organizations and individuals in making wise decisions. Decision-makers can negotiate uncertainties and increase the possibility of reaching their financial goals by recognizing risks, analyzing scenarios, and developing risk mitigation methods. Decision-making in many areas, including business, finance, and investment, must include consideration of economic risk. It entails evaluating and measuring the conceivable monetary risks connected to a specific course of action or investment. The fundamental ideas and techniques used in economic risk analysis are summarized in this chapter [5], [6].

Identification, measurement, and evaluation of potential risks that could affect the financial performance and feasibility of a project, investment, or business decision are the main goals of economic risk analysis. It includes the analysis of a range of elements that may have an impact on a venture's results and profitability, including market conditions, economic indicators, governmental changes, and financial variables. Statistical analysis, scenario analysis, sensitivity analysis, and simulation approaches are methodologies frequently used in economic risk analysis. The potential effects of various risk factors on financial outcomes, including as cash flows, sales, costs, and profitability, can be

quantified with the aid of these techniques. Identification and classification of various risk types, such as market risk, credit risk, operational risk, liquidity risk, and geopolitical risk, are part of the risk assessment process. Specific analysis and evaluation methods catered to each category of risk are required. Decision-makers can learn about potential downside risks through economic risk analysis, generate wise judgments, and create risk-reduction plans. It assists in determining the likelihood and severity of unfavorable outcomes, enabling the allocation of resources, diversification of investments, and application of risk management techniques to reduce possible losses. Decision-makers can evaluate and compare different courses of action using the findings and outcomes of economic risk analysis. They can also discover riskreward trade-offs and determine if a project or investment is financially feasible and sustainable. Identifying and evaluating potential financial risks, economic risk analysis plays a crucial role in decisionmaking. It lets decision-makers to comprehend the risks and difficulties related to a project or investment, assisting in risk management and improving financial results. Individuals and organizations can improve their capacity to navigate unpredictable economic conditions and make educated and cautious decisions by incorporating economic risk analysis into their decision-making processes [7]-[9].

#### DISCUSSION

## **Project Cash Flow**

The inflows and outflows of cash during a project's life cycle are referred to as project cash flow. It entails keeping track of and evaluating the quantity, timing, and value of financial payments and revenues related to the project. Effective financial planning and control throughout the project depends on an understanding of and ability to manage project cash flow. The following are the main elements of project cash flow:

**Cash Inflows:** The cash receipts or revenues that the project generates are represented by cash inflows. They may originate from a variety of sources, including the selling of goods or services, the funding of projects, grants, or other sources of income. Realistic predictions should be used to estimate cash inflows while taking into account variables like market demand, pricing, and payment terms.

**Cash Outflows:** The project's cash outflows are its cash payments or expenses. They cover expenses for



## Vol 9, Issue 9S, September 2023

labor, supplies, machinery, overhead, third parties, and other project-related costs. To guarantee that there are enough finances available to fulfill project requirements, cash outflows should be properly assessed and planned. Project cash flows are concerned not just with the amount of cash coming in and going out, but also with when these cash flows will occur. It's crucial to predict with accuracy when money will come in from investors or customers and when it will go out to suppliers, contractors, and other stakeholders. Effective working capital management and guaranteeing the availability of funds when required are made possible by accurate cash flow forecasting. Cash flow analysis is assessing the project's net cash flow status over a predetermined time frame, such as a month, quarter, or year. Project managers and other stakeholders can better comprehend the project's financial situation and cash flow patterns thanks to this study. It makes it possible to spot future surpluses or gaps in cash flow and supports proactive financial decision-making.

Cash Flow Management: A project's success depends on efficient cash flow management. It entails keeping an eye on and managing cash inflows and outflows, making sure that there are enough cash reserves to cover project obligations, and maximizing cash flow timing. Project cash flow can be enhanced by employing tactics including controlling payment terms, negotiating advantageous contracts, and putting in place efficient working capital management procedures.Cash flow projections and sensitivity analysis: Based on assumptions and forecasts, cash flow projections are forecasts of how much money will come in and go out in the future. Sensitivity analysis entails determining how changes to significant parameters or hypotheses will affect the project's cash flow. Project managers can assess potential risks and uncertainties that could have an impact on the project's cash flow and create appropriate backup plans by conducting sensitivity analysis.

**Cash Flow Reporting:** To keep project stakeholders updated on the project's financial performance, regular cash flow reporting is crucial. An overview of cash inflows, outflows, and the resulting net cash position is given in cash flow statements. These reports give project stakeholders the information they need to evaluate the project's financial sustainability, make wise choices, and take the necessary steps to properly manage cash flow. In conclusion, managing project cash flow is essential for preserving financial stability and ensuring that projects are successfully carried out. Throughout the course of a project, project managers can maximize financial resources, reduce risks, and make wise financial decisions by precisely anticipating, evaluating, and managing cash inflows and outflows.

#### Depreciation Methods

Depreciation is an accounting term that refers to the methodical distribution of an asset's cost over the course of its useful life. It is a technique for identifying how much an asset has depreciated or worn out throughout the course of being used for commercial activities. The amount of depreciation expense to be recognized each accounting period is determined using depreciation procedures. There are various depreciation methodologies, each with its own calculations and assumptions. We shall examine a few typical depreciation techniques used in financial accounting in this post. Straight-Line Depreciation: The easiest and most popular depreciation method is straight-line depreciation. This strategy equitably distributes an asset's cost throughout the course of its useful life. Straight-line depreciation is calculated as follows:

Cost of Asset - Salvage Value / Useful Life = Depreciation Expense

This strategy results in a linear decline in the asset's book value because the annual depreciation expense is constant. The asset's estimated value at the end of its useful life is represented by the salvage value.

**Declining Balance Depreciation:** This accelerated depreciation method uses a declining balance. It is predicated on the idea that assets are more productive in the early years of their useful lives and get less so as time goes on. The double-declining balance method and the 150% declining balance method are two versions of the declining balance method that are frequently used.

**Depreciation for Double-Declining Balance (DDB):** The net book value of the asset is multiplied by a constant depreciation rate, which is normally double the straight-line rate, at the start of each period when using the double-declining balance approach. The DDB depreciation formula is as follows:

(Net Book Value - Accumulated Depreciation) Depreciation Rate = Depreciation Expense

The DDB approach causes greater initial depreciation costs for an asset, which then gradually decline over



### Vol 9, Issue 9S, September 2023

time. This approach is frequently utilized for assets that are more valuable and produce greater advantages in the initial years.

**150% Declining Balance Depreciation:** The 150% declining balance technique uses a depreciation rate that is 150% of the straight-line rate, just like the DDB method. When an asset's usable life is limited or its advantages are greatest in its initial years, this strategy is frequently employed. The DDB method's formula is the same as that for 150% decreasing balance depreciation.

**Depreciation based on Units of Production:** This method bases depreciation on units of production or usage rather than time. Based on the output or utilization of the asset throughout each accounting period, depreciation is computed. The following is the depreciation formula for production units

**MACRS Depreciation:** In several nations, including the United States, the Modified Accelerated Cost Recovery System (MACRS) is a depreciation method that is frequently utilized for tax purposes. It employs fixed depreciation rates over predetermined recovery periods and assigns assets to particular asset groups. The declining balance approach provides the foundation for MACRS depreciation, converting to the straight-line method when it is more advantageous. Tax regulations establish the depreciation rates and recovery periods for each asset class. The choice of depreciation method can have a financial impact on an organization's financial statements, tax liability, and profitability, it's crucial to note.

To choose the best depreciation method for particular assets and business situations, it is advised to speak with accountants or tax consultants. Depreciation methods offer a methodical way to distribute an asset's cost over the course of its useful life. Depreciation costs can be calculated in a variety of ways using several depreciation methods, including straight-line, falling balance, units of production, sum-of-the-years'digits, and MACRS. The type of asset, its useful life, tax laws, and requirements for financial reporting all play a role in the depreciation method selection. Organizations can appropriately account for the use and abuse of their assets and make wise financial decisions by accurately estimating depreciation.

#### Method of Ne t Present Value (NPV)

For investment analysis, the Net Present Value (NPV) method is a popular financial evaluation tool. By contrasting the present value of anticipated cash inflows and outflows throughout the course of the investment, it is possible to evaluate an investment's profitability and financial viability. The temporal value of money, which recognizes that a dollar received in the future is worth less than a dollar received today due to factors like inflation and opportunity cost, is taken into account by the NPV approach. Using a predetermined discount rate, the NPV calculation reduces future cash flows to their present value. Following are the steps to calculate NPV:

**Determine Cash Flows:** Over the course of the investment project's planned life, ascertain the anticipated cash inflows and outflows. Initial investment costs, yearly earnings, running costs, taxes, salvage value, and any other pertinent cash flows are all examples of cash flows. To reflect the required rate of return or the opportunity cost of the investment, determine the appropriate discount rate. The riskiness of the investment, the cost of capital, and current interest rates should all be taken into account when determining the discount rate.

**Calculate the Present Value:** By discounting each cash flow back to the present using the selected discount rate, determine the present value of each cash flow. The following formula can be used to determine a cash flow's present value. Present Value is equal to Cash Flow / Discount Rate + 1 n. where n is the length of time over which the cash flow takes place. The Net Present Value is calculated by adding the present values of all cash inflows and outflows. The NPV calculation formula is as follows:

NPV is equal to the sum of the present values of the cash inflows and outflows.

**How to interpret the NPV:** A positive NPV means that the investment is anticipated to result in more cash inflows than outflows, raising the organization's worth. A negative NPV indicates that the investment may not bring in enough money to cover its expenses, which could lead to a net loss.

**Making a Decision:** The NPV is a criterion for choosing an investment. The project may be taken into consideration for implementation if the NPV is positive, indicating that the investment is likely to be financially advantageous. The investment may be deemed undesirable if the NPV is negative, in which case other options should be investigated. The project with the highest positive NPV is typically regarded as the most advantageous alternative when comparing several investment opportunities since it is anticipated to produce the greatest value for the firm. The NPV



## Vol 9, Issue 9S, September 2023

technique takes into account both the timing and size of cash flows to offer a thorough evaluation of an investment's financial sustainability. By taking into account the time value of money and giving a clear indicator of the prospective profitability of an investment, it supports making educated decisions. To get correct NPV findings, it is crucial to choose a suitable discount rate and guarantee accurate cash flow estimation.

#### **Inflation Rate**

The general increase in the level of prices for goods and services over a given time period is referred to as the inflation rate. It gauges how quickly a currency's buying power is eroding and living expenses are rising. Economic conditions, monetary policy, supply and demand dynamics, and market expectations are just a few of the variables that have an impact on inflation. The inflation rate, which is frequently used to measure changes in the cost of living and to adjust wages, salaries, and investment returns to retain their real value over time, is typically represented as an annual percentage. In general, the steps below are used to compute the inflation rate:

**Choose a Time Period:** Decide on the precise time frame for which you want to compute the inflation rate. Any chosen time period, including a month, a quarter, or a year, may be used.

How to Calculate the Consumer Price Index (CPI): The Consumer Price Index (CPI) is a gauge of the typical change in prices consumers paid for a basket of goods and services over time. It acts as a standard for monitoring inflation. Obtain the CPI for the start and finish of the chosen time frame. How to Determine the Inflation Rate To determine the inflation rate, use the formula below:

((CPI at the End of the Period - CPI at the Start of the Period) / CPI at the Start of the Period) \* 100 is the definition of inflation rate. The percentage change in the CPI over the chosen time period is calculated using this formula. The inflation rate, for instance, would be ((132 - 120) / 120) \* 100 = 10% if the CPI at the beginning of the year was 120 and the CPI at the end of the year was 132. It's significant to remember that the pace of inflation might change between various nations, regions, or even particular economic sectors. Different effects of inflation can be seen on people, businesses, and the broader economy. High inflation decreases savings value, erodes purchasing power, and has an impact on investment choices. By employing

monetary policies to maintain price stability and advance economic stability, central banks frequently seek regulate inflation. Governments, to policymakers, central banks, and investors all keep an eye on the inflation rate as a crucial economic indicator. Making educated financial decisions and modifying prices and wages to reflect changes in the cost of living are all made easier with its assistance. It's important to note that measurement techniques and the selection of commodities and services used in the CPI calculation might have an impact on inflation rates. To capture particular facets of price fluctuations in an economy, various measures of inflation, such as producer pricing indices or core inflation excluding volatile goods like food and energy, may be utilized. In order to manage their finances, choose investments, and create effective economic policies, people, businesses, and policymakers must all have a solid understanding of the inflation rate.

#### Minimum Internal Rate of Return (Mir)

The profitability of an investment or project is evaluated financially using the Minimum Internal Rate of Return (MIRR). The MIRR makes the assumption that cash flows are reinvested at a predetermined minimum rate of return, unlike the usual Internal Rate of Return (IRR), which assumes reinvestment of cash flows at the project's IRR. The MIRR considers both the reinvestment rate of the project's cash flows and the cost of capital (required rate of return). By taking into account the opportunity cost of reinvesting cash flows, it gives a more accurate view of the project's profitability. Typically, the methods listed below are used to determine the MIRR:

**Identify Cash Flows:** Work out the anticipated cash inflows and outflows for the project or investment. Initial investment expenses, operating cash inflows, salvage value, and any other relevant cash flows are all examples of cash flows. Establish the minimum rate of return at which cash flows are presumptively reinvested to determine the reinvestment rate. The cost of capital for the company or the desired rate of return on alternative investment options are frequently the factors that influence this rate.

**How to Value Positive Cash Flows in the Future:** To compound the project's positive cash flows until the investment's end, use the given reinvestment rate. The value of the cash inflows in the future is calculated using this formula.



### Vol 9, Issue 9S, September 2023

How to Value Negative Cash Flows in the Future: The negative cash flows outflows or costs from the project are compounded using the stated reinvestment rate until the investment's lifetime is up. The value of the cash outflows in the future is calculated using this formula.

**Calculate the Net Future Value:** To calculate the net future value, subtract the future value of the positive cash flows from the future value of the negative cash flows. Find the discount rate at which the net future value is equal to zero in order to calculate the MIRR. When the present value of the positive cash flows equals the present value of the negative cash flows after being discounted at the prescribed reinvestment rate, that rate of return is known as the MIRR.

Similar to how the IRR is understood, so is the MIRR. The project is deemed financially viable and may be considered for investment if the MIRR surpasses the needed rate of return or the cost of capital. On the other side, the project can be viewed as less desirable if the MIRR is lower than the necessary rate of return. By taking into account both the project's cash flows and the rate at which those cash flows are reinvested, the MIRR offers a more accurate estimate of the project's profitability. It takes into account the opportunity cost of reinvestment and is a useful tool for contrasting and assessing investment options with various cash flow profiles. It's crucial to keep in mind that the MIRR, like any other approach for financial evaluation, depends on a number of assumptions and calls for precise estimates of cash flows and the designated reinvestment rate. To determine how changes in cash flows and reinvestment rates will affect the project's profitability, sensitivity analysis might be used. The Minimum Internal Rate of Return (MIRR) is a financial assessment technique that offers a reasonable appraisal of the profitability of an investment. Making educated investment decisions is facilitated by adding a predetermined reinvestment rate, which addresses the opportunity cost of reinvested cash flows.

#### CONCLUSION

Economic risk analysis is a crucial step in the assessment and management of potential financial risks and uncertainties for both individuals and businesses. Economic risk analysis aids in decisionmaking by assessing the potential impact of economic elements on investments, initiatives, and financial decisions, hence avoiding potential unfavorable

outcomes. Economic risk analysis enables organizations to comprehend the potential difficulties and uncertainties they may face through the identification and evaluation of risks. It aids in detecting and measuring risks associated with monetary performance, market trends, legislative changes, supply chain disruptions, and other variables. Economic risk analysis enables the study of numerous prospective situations and their impact on financial outcomes through scenario analysis and sensitivity analysis. This aids in recognizing the main risk factors, comprehending the variety of possible outcomes, and creating backup plans and risk mitigation techniques. By taking into account opportunity cost and the time value of money, economic risk analysis supports efficient decision-making. Organizations can examine the financial sustainability of their initiatives and decide whether they are worthwhile by discounting future cash flows and determining the value of projects in present terms. investments and Furthermore, managing risks and uncertainties is made possible through economic risk analysis. Organizations can lessen the possibility that economic risks will have a negative effect on their financial performance by putting risk mitigation techniques, such as diversification, hedging, insurance, and contingency planning, into place. The outcomes and revelations from economic risk analysis assist stakeholders in comprehending the possible hazards connected to their financial, project, or investment decisions. Setting reasonable expectations, matching strategies to risk tolerance, and making thoughtful decisions.

#### **REFERENCES:**

- Z. Sajid, Y. Zhang, en F. Khan, Process design and probabilistic economic risk analysis of bio-diesel production, *Sustain. Prod. Consum.*, 2016, doi: 10.1016/j.spc.2015.10.003.
- [2] H. Zaroni, L. B. Maciel, D. B. Carvalho, en E. de O. Pamplona, Monte Carlo Simulation approach for economic risk analysis of an emergency energy generation system, *Energy*, 2019, doi: 10.1016/j.energy.2019.01.145.
- [3] P. Cheali, J. A. Posada, K. V. Gernaey, en G. Sin, Economic risk analysis and critical comparison of optimal biorefinery concepts, *Biofuels, Bioprod. Biorefining*, 2016, doi: 10.1002/bbb.1654.
- [4] U. Arnold en Ö. Yildiz, Economic risk analysis of decentralized renewable energy infrastructures - A Monte Carlo Simulation approach, *Renew. Energy*,



developing

## International Journal of Engineering Research in Mechanical and Civil Engineering (IJERMCE)

### Vol 9, Issue 9S, September 2023

2015, doi: 10.1016/j.renene.2014.11.059.

- [5] A. P. B. da S. Etges, J. S. de Souza, F. J. Kliemann Neto, en E. A. Felix, A proposed enterprise risk management model for health organizations, *J. Risk Res.*, 2019, doi: 10.1080/13669877.2017.1422780.
- [6] K. B. Watkins, D. R. Gealy, M. M. Anders, en R. U. Mane, An economic risk analysis of weedsuppressive rice cultivars in conventional rice production, J. Agric. Appl. Econ., 2018, doi: 10.1017/aae.2018.9.
- [7] D. Kirikkaleli en K. K. Gokmenoglu, Sovereign credit risk and economic risk in Turkey: Empirical evidence from a wavelet coherence approach, *Borsa Istanbul Rev.*, 2020, doi: 10.1016/j.bir.2019.06.003.
- [8] D. Kirikkaleli, Does political risk matter for economic and financial risks in Venezuela?, J. Econ. Struct., 2020, doi: 10.1186/s40008-020-0188-5.
- [9] B. A. K. S. Perera, A. L. Samarakkody, en S. R. Nandasena, Managing financial and economic risks associated with high-rise apartment building construction in Sri Lanka, *J. Financ. Manag. Prop. Constr.*, 2020, doi: 10.1108/JFMPC-04-2019-0038.



Vol 9, Issue 9S, September 2023

## Pay-out Method: Determining Distribution and Compensation

Dr. Nakul Ramanna Sanjeevaiah

Associate Professor, Department Of Civil Engineering, Presidency University, Bangalore, India Email Id:nakul@presidencyuniversity.in

ABSTRACT: the pay-out technique is a business valuation strategy that determines a company's value based on its anticipated future cash flow distributions to shareholders. Its main objective is to calculate the present value of anticipated dividends or distributions that shareholders will get from holding firm stock. The pay-out technique makes the assumption that a company's worth derives primarily from the cash returns it produces for its shareholders. With this approach, the estimation of future dividends or distributions that the firm anticipates making to shareholders and their discounted back to present value form the basis of the valuation process. The required rate of return or cost of equity for investors is often utilized as the discount rate. According to the pay-out technique, a company's worth is directly correlated with the cash flow it generates and distributes to its shareholders. It considers that rather than relying simply on capital appreciation, shareholders invest in a company primarily to get future cash returns.

KEYWORDS: Economics, Investment, Normal, Probability, Pay out Method.

#### **INTRODUCTION**

The pay-out method is a method of financial analysis used to assess an investments or company's financial performance and potential profitability. It concentrates on the cash flows produced by the firm or investment and looks at how those cash flows are dispersed over time to shareholders or investors. The pay-out approach assists stakeholders in comprehending the frequency and size of cash payouts and in determining the attractiveness of an investment based on those features. The pay-out approach is frequently employed in dividend policy analysis to evaluate a company's capacity to pay dividends to its shareholders. However, it can also be used to assess the pay-out potential of other investment kinds, such as real estate ventures or venture capital investments [1], [2].

The pay-out ratio, which shows the percentage of earnings or cash flows that are allocated to investors or shareholders, is essential to understanding the payout technique. It is computed by dividing the total cash distributed by the earnings or cash flows produced over a given period, and it is expressed as a percentage. Numerous elements, such as the company's dividend policy, financial stability, growth potential, and regulatory considerations, have an impact on the payout ratio. A higher pay-out ratio shows that a greater percentage of earnings are delivered to investors, whereas a lower ratio suggests that a greater percentage of earnings are retained by the company for reinvestment or other uses. Depending on the preference and accessibility of financial data, the payout ratio can be determined for various time frames, such as annually or quarterly, and can be based on earnings or cash flows.

#### The Pay-out Method is analyzed

Following a few essential steps is customary when utilizing the pay-out approach to examine an investment or company:

- 1. Determine Cash Flows: Determine and calculate the cash flows that the investment or company is expected to produce. Revenues, operational costs, taxes, and other pertinent cash inflows and outflows are included in this.
- 2. Find the Pay-out Ratio: Find the investment's or company's targeted pay-out ratio or target distribution percentage. Several variables, such as industry norms, growth prospects, and investor expectations, have an impact on this ratio [3], [4].
- 3. Calculate Dividend or Distribution Payments: Based on the earnings or cash flows produced and the pay-out ratio, compute the dividend or distribution payments. This establishes the sum of money



### Vol 9, Issue 9S, September 2023

that will be given to shareholders or investors.

- 4. Examine the Pay-out Capacity: Examine the investment's or company's long-term ability to maintain the specified pay-out ratio. Take into account elements like profitability, steady cash flow, liquidity, debt commitments, and investment needs.
- 5. Assess the Long-Term Sustainability of the Payout: Assess the long-term sustainability of the pay-out. Consider the effect on the pay-out capacity of probable future changes in the company environment, market circumstances, regulatory factors, and growth possibilities.
- 6. Comparing to Market Norms: Evaluate the pay-out ratio and distribution levels against market standards and benchmarks set by rival companies. This aids in determining how appealing and competitive the investment or company is in terms of prospective returns.

#### Advantages and Drawbacks of the Pay-out Method

The pay-out approach has a number of advantages for analysts, firms, and investors.

**Focus on Cash Flows:** The pay-out technique places a strong emphasis on the value of cash flows when determining the viability and worth of a business or investment. It offers information on the time and size of cash distributions to investors, information that can be very important when making investment decisions. The pay-out method enables an assessment of the returns given to shareholders through dividend payments or cash distributions. This is especially important for income-oriented investors who depend on consistent inflows of cash.

**Dividend Policy Evaluation:** For businesses, the payout technique aids in the analysis and formulation of an effective dividend policy. It enables businesses to strike a balance between the requirement for reinvestment and capital allocation for future growth and the distribution of earnings to shareholders.

**Benchmarking and Comparison:** The pay-out approach enables comparisons between businesses operating in the same sector or industry. Investors and analysts can evaluate the relative attractiveness and dividend policies of various companies by examining their pay-out ratios and distribution methods [5], [6].

#### **Pay-Out Technique Drawbacks**

It's crucial to understand that the pay-out technique has some drawbacks.

**Neglect of Capital Appreciation:** The pay-out technique places a heavy emphasis on cash payments and may fail to appropriately take into account the investment's potential for capital growth. The pay-out method might not be as relevant for investors looking for long-term growth and capital gains.

Ignoring Non-Cash Benefits: The pay-out technique ignores non-cash benefits or intangible elements that enhance an investment's overall worth. It could fail to consider the advantages of reinvesting earnings, such as capital investments or R&D operations. The payout technique is dependent on reported earnings or cash flows, which are vulnerable to manipulation or questionable accounting procedures that have an impact on the accuracy of the pay-out estimates. It's crucial to use due diligence while assessing the reliability and openness of financial statements. An overview of the pay-out approach, its essential elements, and its use in business appraisal are given in this chapter. It emphasizes the significance of cash flow analysis in establishing an investment's worth and examines the benefits and drawbacks of the pavout approach. Beginning with an estimation of the projected future cash flows from the investment, the pay-out method is used. These cash flows often result from the company's historical performance, market conditions, and industry trends. The time frame for which projections are created is usually a number of vears in the future [7]–[9].

The pay-out technique establishes the portion of the future cash flows that will be dispersed to investors as dividends or other forms of distribution once the future cash flows have been predicted. The payout ratioalso referred to as the distribution ratecan change depending on elements like the company's development expectations, the need for capital investments, and its dividend practices. After that, a suitable discount rate is used to return the predicted future cash flows to their present value. The required rate of return or the investment's capital cost is reflected in the discount rate. It takes into account the risk involved in the investment as well as the time worth of money. The present value of the anticipated future cash flows is represented by the discounted cash flows. The pay-out technique adds up the present values of the anticipated cash dividends to determine



### Vol 9, Issue 9S, September 2023

the investment's worth. This sum of money is what the investor can expect to get back in total during the course of the transaction. The pay-out approach is mostly applied to income-producing investments, like privately held companies, where cash flows and dividends are important value-creating factors.

The pay-out technique has a number of benefits for business valuation. Instead of depending exclusively on theoretical models or market comparable, it takes into account the actual cash flows that investors might anticipate receiving from their investment. Based on the revenue it produces, it offers an accurate evaluation of the investment's value. By varying the payout ratio or discount rate, the pay-out approach also enables sensitivity analysis to evaluate the effects on the investment's value. The pay-out method does have some restrictions, though. It is strongly dependent on precise cash flow estimates, which can be difficult to anticipate, especially for start-ups or companies with erratic earnings. The strategy relies on a consistent or predictable payout ratio, which may not be the case for companies with erratic dividend policies. The pay-out technique also only focuses on the income produced by the investment, disregarding the value of assets or prospective capital appreciation [6], [10].

#### DISCUSSION

#### **Economic Risk Assessment**

The systematic process of discovering, examining, and evaluating potential economic risks that can have an influence on investments, businesses, or financial decisions is known as economic risk assessment. Making educated decisions to reduce or manage those risks entails determining the likelihood and possible impact of economic factors on financial performance.bThe following essential steps are often included in the economic risk assessment:

**Determine Economic Aspects:** Determine the pertinent economic aspects that might have an impact on the particular company decision, investment, or financial decision. Macroeconomic indicators include GDP growth, inflation, interest rates, currency rates, commodity prices, market demand, consumer behavior, governmental policy changes, and geopolitical factors are a few examples of these variables. Assess the probable effects of each economic aspect on the business or investment when quantifying risks. In order to determine the likely scope of risks, data must be gathered, historical trends

must be examined, and statistical models or scenario analysis must be used. To improve the risk assessment process, it may also entail studying industry reports, economic forecasts, and expert comments.

Assess Probability of Occurrence: Based on market trends, current economic conditions, and other pertinent variables, assess the likelihood that each economic risk will come to pass. To determine the possibility of various economic situations, this assessment may involve taking into account historical data, market research, expert analysis, and subjective judgment. Consider the potential effects of economic risks on financial performance, business operations, cash flow, profitability, and market position. To comprehend the variety of probable outcomes and their ramifications for the company or investment, this analysis may also include financial modeling, stress testing, sensitivity analysis, and scenario planning. Risks should be prioritized according to their potential impact and likelihood of happening. This enables businesses and investors to concentrate on the most important risks that demand urgent attention and resource allocation. Risk rating, risk matrices, and other qualitative and quantitative techniques can be used for prioritization.

**Create Strategies for Risk Mitigation:** Create plans to reduce or control identified economic hazards. These methods of risk management may include diversification, hedging, insurance, contractual agreements, contingency planning, changes to capital allocation, pricing tactics, or other methods. The objective is to increase the organization's capacity to respond to shifting economic conditions while minimizing the possible negative effects of economic risks.

Conduct regular reviews of economic hazards to make sure their continued applicability and the efficacy of mitigation measures. Organizations must keep educated and proactive in managing risks since economic conditions and contributing variables can change quickly. This entails keeping an eye on market indicators, market trends, pertinent news, and conducting routine evaluations of risk management procedures. Organizations and investors may make wise decisions, proactively manage risks, and improve their ability to deal with economic uncertainty by undertaking economic risk assessments. Economic risk assessments offer a structured method for comprehending the possible effects of economic events and developing mitigation solutions. In a



## Vol 9, Issue 9S, September 2023

dynamic economic context, this approach enables firms to maximize financial performance, safeguard investments, and capture opportunities. It's crucial to remember that economic risk evaluations are necessarily constrained. Because of how complicated and interwoven economic conditions and causes are, it is difficult to anticipate with precision what will happen. Risk analyses ought to be used to help in decision-making rather than as accurate foretelling of the future. Effective risk management requires regular reevaluation and flexibility in response to shifting economic conditions.

#### **Probability Theory**

Mathematics' field of probability theory is concerned with quantifying and analyzing uncertainty and unpredictability. Based on the knowledge and presumptions that are known, it offers a framework for comprehending and forecasting the possibility that certain occurrences or outcomes will take place. The sample space is a representation of all potential results of an experiment or event. For instance, the sample space for a fair coin toss has two outcomes. heads or tails. An event is a portion of the sample space that symbolizes a single outcome or a group of related outcomes. Events can be either simple one result or complicated many results. When flipping a fair coin, for instance, receiving heads is a simple event, whereas getting either heads or tails is a compound event.

**Probability:** Probability is a number that is used to assess the possibility that an event will occur. It is stated as a number between 0 and 1, with 1 denoting certainty and numbers between 0 and 1 denoting increasing degrees of likelihood. The relative frequency of an event's occurrence across a large number of trials or subjective evaluations serve as the basis for calculating its likelihood. The possibilities connected to each potential result in a sample space are described by a probability distribution. It gives a thorough picture of the chances that each event will occur. The uniform distribution, normal distribution, binomial distribution, and Poisson distributions.

**Random Variables:** A random variable is a variable that changes values depending on how a random event turns out. It can be continuous, accepting any value falling inside a defined range, or discrete, accepting a countable set of values. Probability distributions that

outline the chances of observing various values are connected to random variables.

**Conditional Probability:** Conditional probability calculates the likelihood of an event happening in the presence of a previous event. P(A|B), where A and B are events, is used to represent it. awareness dependencies and connections between occurrences requires awareness of the idea of conditional probability. A pair of occurrences are said to be independent if their occurrence has no bearing on the likelihood that the other will follow. In probability theory, independence is a fundamental idea that is frequently utilized to make computations and models simpler.

The Bayes Theorem connects conditional probabilities and is a basic conclusion in probability theory. It enables the updating of probability in light of fresh data or evidence. The Bayes theorem is frequently applied in statistical inference, machine learning, and uncertain decision-making. Numerous disciplines, including statistics, finance, economics, engineering, computer science, and social sciences, use probability theory in their daily work. It offers a solid mathematical framework for estimating uncertainty, formulating hypotheses, doing statistical analysis, and planning experiments. Analysts and decision-makers can analyze and manage risks, estimate uncertainties, make well-informed decisions based on the information at hand, and quantify the chance of various outcomes by applying probability theory. It serves as the foundation for techniques like statistical inference, hypothesis testing, modeling, and simulation, offering a scientific method for recognizing and managing uncertainty in real-world situations.

#### **Probability Distribution of Variables**

A probability distribution is a mathematical function that describes the likelihood of various events or values of a random variable in probability theory and statistics. It is crucial for studying and modeling uncertainty in many different domains since it gives a framework for comprehending the probability connected with different events or values. Probability distributions come in a variety of forms, each with unique properties and uses. Here are a few probability distributions that are frequently seen:



## Vol 9, Issue 9S, September 2023

#### **Distribution of Discrete Probabilities**

The Bernoulli distribution, where the random variable can only take one of two possible outcomes for example, 0 or 1, represents the likelihood of success or failure in a single experiment. The number of successes in a fixed number of independent Bernoulli trials is described by the binomial distribution.

**Poisson Distribution:** Models the likelihood that a predetermined number of events will take place within a predetermined window of time or space.

**Probability Distribution that is Continuous:** All events are equally likely under a uniform distribution, which represents a constant probability over a predetermined range. The most well-known distribution, often known as the Gaussian distribution, is identified by its bell-shaped curve. It is frequently used in statistical inference and is frequently used to model a variety of natural events.

**Exponential Distribution:** Describes how long it takes between occurrences in a Poisson process, such as how long it takes for a product to last or how long it takes for a queue of people to arrive. When a variable's logarithm follows a normal distribution, a log-normal distribution is created. It is frequently used to model variables that are positively skewed and naturally occurring.

Beta Distribution: A versatile distribution that can assume a variety of shapes and is frequently used to model probabilities or proportions. The exponential distribution is generalized by the gamma distribution, which is frequently used to simulate waiting periods or durations. Each probability distribution has unique factors that characterize its traits and behavior, such as mean, variance, and form parameters. These characteristics enable analysts to compute probabilities, percentiles, and other distributionrelated statistical metrics. Applications including risk assessment, hypothesis testing, statistical modeling, simulation, and decision analysis all heavily rely on probability distributions.

Analysts can generate accurate forecasts, evaluate uncertainties, and examine the behavior of random variables in various settings by comprehending and correctly applying probability distributions. It's important to remember that real-world phenomena may occasionally deviate somewhat from established probability distributions. In these circumstances, empirical distributions or tailored distributions based on observable data or certain modeling assumptions might be created. Additionally, the type of data, the assumptions made, and the particular issue at hand all affect the choice of a suitable probability distribution. A useful tool for comprehending and describing uncertainty is provided by probability distributions. They act as the cornerstones of probability theory and statistics, giving analysts the tools they need to make probabilistic judgments and come to meaningful conclusions in the face of uncertainty.

#### Normal Distribution

One of the probability distributions that is most frequently used in statistics and probability theory is the normal distribution, usually referred to as the Gaussian distribution or bell curve. Due to its mathematical qualities and capacity to simulate a variety of natural occurrences, it is widely used. The normal distribution has the following characteristics: Bell-Shaped Curve: The normal distribution's graph takes the shape of a bell, with the highest point located at the mean. The curve never contacts the x-axis and has a symmetric tail that extends towards plus and minus infinity. The normal distribution is symmetric, which means that the likelihood of values above or below the mean is equal in both directions. The distribution's mean, median, and mode are all equal and situated in the middle of it.

**Mean and Variance:** In a normal distribution, the mean denotes the center of the data, but the variance gauges how widely distributed the data are. The variance's square root, or standard deviation, gives an indication of how closely the data are clustered around the mean. The 68-95-99.7 rule, also known as the empirical rule, states that approximately 68% of the data falls within one standard deviation of the mean, roughly 95% falls within two standard deviations, and roughly 99.7% falls within three standard deviations. This rule is followed by the normal distribution.

The normal distribution's appearance in the Central Limit Theorem is one of its essential characteristics. The theorem states that independent random variables combined together gravitate toward a normal distribution, regardless of the original distribution's shape. The following formula represents the probability density function (PDF) of the normal distribution: Numerous fields, including statistics, economics, engineering, social sciences, and more, use the normal distribution. It is frequently used to simulate continuous phenomena like IQ scores, measurement errors, heights, and weights. A



## Vol 9, Issue 9S, September 2023

fundamental distribution for statistical inference and hypothesis testing, it serves both purposes.

Statistical that provide the cumulative probability for various distributional values can be used to compute probabilities and percentiles when working with the normal distribution. It's crucial to remember that not all data has a precisely normal distribution, even if the normal distribution can roughly explain many realworld events. In real-world situations, data is frequently examined to see if it properly resembles a normal distribution; if not, then alternative distributional assumptions or statistical methods may be taken into account. The normal distribution is a useful tool for assessing and comprehending data and uncertainty in a variety of applications due to its popularity in statistical theory and its mathematical characteristics.

#### Log Normal Distribution

A popular continuous probability distribution for modeling variables that are positively skewed and naturally positive is the log-normal distribution. It is derived from a random variable's logarithm that has a normal distribution. A number of significant fields, including finance, economics, engineering, and biological sciences, use the log-normal distribution. Positive skewness means that the log-normal distribution has a lengthy right tail. This is because the logarithmic transformation compresses numbers that are close to zero while stretching out those on the positive side. Only non-negative numbers are used to define the log-normal distribution. Since the logarithm of a negative number is unknown, it cannot take on negative values. The nature of the log-normal distribution is multiplicative. It follows a different lognormal distribution when two or more variables with log-normal distributions are multiplied together, according to this.

Mu and sigma are the two parameters that define the log-normal distribution's shape. The parameter reflects the logarithmic values' mean, and the parameter denotes their standard deviation. The distribution's size, location, and dispersion are determined by these factors. The log-normal distribution can be used to describe stock prices, asset returns, income distribution, pchapter size distribution, and the interval between events in a multiplicative process. Additionally, it is utilized in dependability analysis, environmental modeling, financial modeling, and option pricing. Data can be fitted to the log-normal distribution using statistical methods like maximum likelihood estimation. In order to provide the best match to the observed data, model parameters might be determined. Although the log-normal distribution can be a useful approximation for some variables, it might not be appropriate in other circumstances. It is crucial to evaluate the data's goodness of fit and, if necessary, take other distributions into account. The log-normal distribution is a useful tool for representing variables with positive skewness that are naturally non-negative. It offers a flexible and adaptable framework for comprehending and evaluating distinct phenomena in many academic domains.

## CONCLUSION

The pay-out method, which focuses on the cash flows and distributions of an investment or business, is a useful financial analysis methodology, in conclusion. Insights regarding the frequency and size of cash distributions to shareholders or investors are provided, enabling stakeholders to evaluate the appeal and financial performance of an investment. The pay-out approach aids in comprehending the returns offered to shareholders and determining the sustainability of the pay-out over the long term by reviewing the pay-out ratio and examining the cash distributions. It enables businesses to create dividend policies that are suitable and to strike a balance between the requirement to distribute profits and the need for future growth and investing. The pay-out approach is especially important for income-focused investors who depend on consistent cash inflows. It enables investors to analyze various investment options based on their payout characteristics and evaluate possible cash returns from an investment. The pay-out technique also offers a foundation for benchmarking and comparison. Stakeholders can assess the relative attractiveness and dividend policies of various firms by comparing the pay-out ratios and distribution levels of businesses operating in the same industry or sector. It's crucial to understand that the pay-out technique has some drawbacks. It largely concentrates on cash payouts while potentially ignoring non-monetary elements or reinvested earnings that could increase an investment's overall worth. The pay-out technique also makes the unavoidable assumption that past pay-out trends will persist in the future, which may not always be the case. The pay-out method should also be used in conjunction with other methods and factors of



### Vol 9, Issue 9S, September 2023

financial analysis. In addition to assessing an investment or company's pay-out potential, it's critical to evaluate its financial stability, growth potential, and risk considerations.

#### **REFERENCES:**

- F. S. Al-Fasfus, Impact of free cash flows on dividend pay-out in jordanian banks, Asian Economic and Financial Review. 2020. doi: 10.18488/journal.aefr.2020.105.547.558.
- H. Tahir, R. Masri, en M. Rahman, Corporate board attributes and dividend pay-out policy: Mediating role of financial leverage, *J. Asian Financ. Econ. Bus.*, 2020, doi: 10.13106/jafeb.2020.vol7.no1.167.
- [3] D. Isakov en J. P. Weisskopf, Pay-out policies in founding family firms, *J. Corp. Financ.*, 2015, doi: 10.1016/j.jcorpfin.2015.01.003.
- [4] H. Tahir, R. Masri, en M. Rahman, Determinants of dividend pay-out policy of listed non-financial firms in Malaysia, *Int. J. Financ. Res.*, 2020, doi: 10.5430/ijfr.v11n2p68.
- [5] M. H. Elmagrhi, C. G. Ntim, R. M. Crossley, J. K. Malagila, S. Fosu, en T. V. Vu, Corporate governance and dividend pay-out policy in UK listed SMEs: The effects of corporate board characteristics, *Int. J. Account. Inf. Manag.*, 2017, doi: 10.1108/IJAIM-02-2017-0020.
- [6] B. Frey, Policy consequences of pay-forperformance and crowding-out, *J. Behav. Econ. Policy*, 2017.
- [7] S. Chakraborty, S. S. Shenoy, en S. N. Kumar, Empirical evidence on the determinants of dividend pay-outs in the auto components sector in India, *Invest. Manag. Financ. Innov.*, 2018, doi: 10.21511/imfi.15(4).2018.29.
- [8] M. H. Alemu en S. B. Olsen, Can a Repeated Opt-Out Reminder mitigate hypothetical bias in discrete choice experiments? An application to consumer valuation of novel food products, *Eur. Rev. Agric. Econ.*, 2018, doi: 10.1093/erae/jby009.
- [9] K. Gugler en B. B. Yurtoglu, Corporate governance and dividend pay-out policy in Germany, *Eur. Econ. Rev.*, 2003, doi: 10.1016/S0014-2921(02)00291-X.
- [10] K. Raed, Dividend Policy and Companies

Financial Performance, J. Asian Financ. Econ.Bus.,2020,doi:10.13106/jafeb.2020.vol7.no10.531.



Proceedings of Conference on Construction Management



Vol 9, Issue 9S, September 2023

# A Brief Overview to Distribution for Uncertainty Parameters

Dr. Shrishail Anadinni

Assistant Professor, Department Of Civil Engineering, Presidency University, Bangalore, India Email Id:shrishail@presidencyuniversity.in

ABSTRACT: The description of the probabilistic nature of variables or parameters that are subject to uncertainty in various disciplines of study is referred to as the distribution of uncertainty parameters. Measurement mistakes, model inputs, environmental variables, or any other sources of uncertainty that have an impact on the outcomes or outputs of a system or process are examples of uncertainty parameters. The distribution of uncertainty parameters' chapter can be summed up as follows a probabilistic framework for quantitatively representing and understanding uncertainty is provided by the distribution for uncertainty parameters. For each uncertain parameter, it entails defining the probability distribution that specifies the range of potential values and their likelihoods. Analysts can quantify the uncertainty linked to these factors and calculate the odds of various events or scenarios by giving each parameter a probability distribution. As a result, decision-making and risk assessment are improved because it is now possible to have a more thorough understanding of the variety of possible outcomes and their probabilities. Depending on the properties of the data and the assumptions made, various types of probability distributions can be used to express uncertainty parameters. The normal distribution, log-normal distribution, uniform distribution, exponential distribution, and many others are frequently used distributions. Each distribution has a unique spread, shape, and set of parameters that reflect the properties of the uncertainty being modeled.

KEYWORDS: Data, Distribution, Parameters, Probability, Uncertainty.

#### **INTRODUCTION**

Numerous factors or variables that are essential for making decisions in many real-world circumstances are inherently unpredictable. These uncertainties may be brought on by things like measurement errors, data variability, small sample sizes, and a lack of understanding of the underlying processes. Probability distributions are used to depict and quantify the range of potential values that these parameters can take in order to account for this uncertainty. The selection and characterization of probability distributions that appropriately reflect the uncertainty associated with particular parameters in a given situation is referred to as the distribution for uncertainty parameters. It entails selecting the proper distribution type and estimating the distribution's parameters using the information at hand, the knowledge of an expert, previous data, or other sources of proof [1], [2]. The type of distribution chosen relies on the parameters' and data's' properties. For uncertainty parameters, the following probability distributions are frequently used: When a parameter is continuous and is supposed to follow a symmetric distribution around a mean value, the normal

distribution is frequently used. Due to its well-known features and the central limit theorem, which asserts that the distribution of the average of independently distributed random variables with identical distributions tends to resemble a normal distribution, it is commonly utilized.

When there is no prior information or evidence supporting any particular values for the parameter and all values within a range are regarded as equally likely, the uniform distribution is appropriate. Because it is confined between 0 and 1, the beta distribution is frequently utilized when the parameter reflects a probability or a proportion. As a result of its adaptability and ability to represent a wide variety of shapes, it is appropriate for expressing uncertainty in probabilities or proportions [3], [4]. Positive, continuous parameters that are skewed to the right are typically represented by the gamma distribution. Modeling numbers like wait times, durations, or counts frequently uses this technique. When a parameter is inherently positive and its logarithm follows a normal distribution, the log-normal distribution is the suitable choice. It is frequently used



### Vol 9, Issue 9S, September 2023

to model variables with a large right tail and positive skewness, like asset prices or income distributions.

The parameter's properties and the situational context of the problem at hand must be taken into account when choosing the suitable distribution. Knowledge of the underlying procedure, theoretical considerations, data analysis, and expert judgment should serve as the basis for the decision. After selecting a distribution type, it is necessary to estimate the distribution's parameters. Maximum likelihood estimation. Bayesian inference, or empirical approaches based on the available data can all be used for this estimation. A framework for measuring and controlling uncertainty in decision-making is provided by the distribution for uncertainty parameters. Decision-makers can evaluate the range of potential values, compute the probabilities of various outcomes, and make more informed decisions that take into account the inherent uncertainty in the parameters by describing the uncertainty in a parameter with a probability distribution.

It's crucial to remember that selecting and estimating distributions for uncertainty parameters include making assumptions and assuming the existence of uncertainties. To make sure that the chosen distributions are reliable and suitable for the particular environment, crucial steps in the process include sensitivity analysis, model validation, and the incorporation of fresh data. In conclusion, a key component of making decisions in the face of uncertainty is the distribution for the uncertainty parameters. Decision-makers can describe and quantify the uncertainty associated with particular characteristics by choosing and describing probability distributions, enabling more reliable and wellinformed decision-making processes. The description of the probabilistic nature of variables or parameters that are subject to uncertainty in various disciplines of study is referred to as the distribution of uncertainty parameters. Measurement mistakes, model inputs, environmental variables, or any other sources of uncertainty that have an impact on the outcomes or outputs of a system or process are examples of uncertainty parameters [5], [6].

A probabilistic framework for quantitatively representing and understanding uncertainty is provided by the distribution for uncertainty parameters. For each uncertain parameter, it entails defining the probability distribution that specifies the range of potential values and their likelihoods.

Analysts can quantify the uncertainty linked to these factors and calculate the odds of various events or scenarios by giving each parameter a probability distribution. As a result, decision-making and risk assessment are improved because it is now possible to have a more thorough understanding of the variety of possible outcomes and their probabilities. Depending on the properties of the data and the assumptions made, various types of probability distributions can be used to express uncertainty parameters. The normal log-normal distribution, distribution. uniform distribution, exponential distribution, and many others are frequently used distributions. Each distribution has a unique spread, shape, and set of parameters that reflect the properties of the uncertainty being modeled. The selection of the probability distribution for uncertainty parameters is impacted by the information at hand, subject matter expertise, or personal opinions. The parameters of the selected distribution can be estimated using statistical techniques like maximum likelihood estimation or Bayesian inference based on observed data or preconceived notions. It is possible to apply the probability distribution for uncertainty parameters in a variety of applications once it has been developed. These include uncertainty propagation, which spreads uncertainties through simulations or mathematical models, sensitivity analysis, which examines the effects of parameter uncertainty on model results, and Monte Carlo simulation. In disciplines including engineering, economics, environmental sciences, risk analysis, and decisionmaking under uncertainty, the distribution for uncertainty parameters is a crucial tool. It enables analysts to account for the inherent variability and risk associated with uncertain parameters and move beyond deterministic or point estimations. A probabilistic representation of the uncertainty linked to different parameters in a system or process is provided by the distribution for uncertainty parameters. Analysts can quantify uncertainty, estimate probabilities of various possibilities, and make more informed judgments in the face of ambiguity by associating probability distributions to uncertainty characteristics [7]-[9].

### DISCUSSION

#### **Distribution for Uncertainty Parameters**

The selection and characterization of probability distributions that indicate the uncertainty connected



# Vol 9, Issue 9S, September 2023

with particular parameters in a given situation is referred to as the distribution for uncertainty parameters. As it enables decision-makers to quantify the range of potential values that a parameter can take and make judgments based on this uncertainty, it is a vital component of decision-making under uncertainty numerous probability distributions are frequently employed to model and define uncertainty when dealing with uncertainty parameters. The type of parameter and the information or data that are readily available determine the distribution to be used. Among the often employed distributions are: When a parameter is continuous and symmetrically distributed around a mean value, the normal distribution, sometimes referred to as the Gaussian distribution, is frequently utilized. Due to its well-known features and the central limit theorem, it is frequently used when there is no special reason to assume a different distribution.

When there is no prior information or supporting evidence to suggest any specific values for the parameter inside a given range, the uniform distribution is utilized. All values inside the chosen range are assumed to have an equal chance. Because it is confined between 0 and 1, the beta distribution is frequently utilized when the parameter reflects a probability or a proportion. As a result of its adaptability and ability to represent a wide variety of shapes, it is appropriate for expressing uncertainty in probabilities or proportions. Positive continuous parameters that are skewed to the right are frequently modelled using the gamma distribution. Modeling numbers like wait times, durations, or counts frequently uses this technique. When a parameter is inherently positive and its logarithm follows a normal distribution, the log-normal distribution is the suitable choice. It is frequently used to model variables with a large right tail and positive skewness, like asset prices or income distributions. In a Poisson process, where events happen arbitrarily and independently across time, the exponential distribution is typically employed to model the interval between events. It is frequently used to simulate waiting times or lengths of time. When choosing the right distribution for an uncertainty parameter, it's important to take the parameter's features, any accessible data or information, and professional judgment into account. The parameters of the chosen distribution are then determined using statistical methods like Bayesian inference or maximum likelihood estimation.

Decision-makers can evaluate the range of potential values, compute the probabilities of various outcomes, and make more informed judgments by taking into account the inherent uncertainty in the parameters by utilizing probability distributions to describe uncertainty parameters. It enables a more systematic and methodical approach to making decisions in the face of ambiguity. It is significant to highlight that assumptions and uncertainties are involved in both the selection and estimation of distributions for uncertainty parameters. The chosen distributions need to be verified and evaluated for robustness, and sensitivity analysis needs to be done to determine how other distributions affect the results of decisions. In conclusion, a key aspect of making decisions in the face of uncertainty is the distribution for the uncertainty parameters. Decision-makers can effectively describe and quantify the uncertainty associated with particular parameters by choosing and describing probability distributions, which enables better informed and reliable decision-making processes [10], [11].

#### Triangular Distribution

When there is little knowledge or information available about the potential values of uncertain parameters, the triangle distribution is a probability distribution that is frequently used to represent those parameters. Due to the triangle-like shape of its probability density function (PDF), it is known as a triangular distribution. The triangular distribution's salient features include:

**Shape:** The minimum value, the highest value, and the mode are the three parameters that determine the triangular distribution. The distribution's shape and placement within the range are determined by these factors.

**Symmetry:** If the modeis in the middle of the range [a, b], the triangular distribution may be symmetric. If the mode is closer to one of the borders, it may also be skewed. Triangular distribution's probability density function (PDF) is a piecewise linear function. It increases linearly from the mode, where it is highest, to the minimum and maximum values .

**Mean, Median, and Mode:** Formulas that depend on the values of a, b, and c can be used to compute the mean, median, and mode of the triangle distribution. The parameter c's value that has the highest probability is the mode.



### Vol 9, Issue 9S, September 2023

**Flexibility:** Depending on the values of a, b, and c, the triangular distribution is flexible and can roughly represent a number of forms, including symmetric, right-skewed, left-skewed, and flat distributions.

The triangle distribution is frequently employed when information is scarce or when a best guess or professional opinion can be utilized to determine the parameters. It is especially helpful when a straightforward approximation is required but no precise data or prior knowledge about the distribution is available. Project management, risk analysis, simulation modeling, and uncertain decision-making all use the triangular distribution in some way. It can be applied to model variables with a range of potential values but no knowledge of their distribution, such as work time, resource availability, cost estimations, demand projections, and other factors. It is crucial to remember that while employing the triangular distribution, the choice of parameters affects the distribution's shape. To determine the effects of various parameter values on the outcomes and make sure that the triangular distribution is a suitable representation of the uncertainty, sensitivity analysis and study of alternative distributions should be carried out. In conclusion, the triangle distribution is a straightforward and adaptable probability distribution used to describe ambiguous characteristics when knowledge or information is few. In cases where specific data or prior knowledge are missing, it offers a practical approximation for modeling uncertainty.

#### **Uniform Distribution**

A probability distribution known as the uniform distribution gives each possible result an equal chance of occurring within a certain range. It is frequently employed when all possible values are thought to be equally plausible and there is no prior information or supporting evidence for any particular values or outcomes within the range. The uniform distribution's key features include:

**Probability Density Function (PDF):** The uniform distribution's PDF has a constant value between [a, b], where 'a' denotes the least value and 'b' denotes the greatest value. Outside of this range, the PDF is zero. Rectangular in shape, the uniform distribution has a constant probability density function (PDF) over the full range of potential values.

**Probability:** There is an equal chance that each value in the range will occur. Any subinterval's likelihood

depends on how wide it is in relation to the range as a whole.

**Cumulative Distribution Function (CDF):** Within the interval, the cumulative distribution function of the uniform distribution is a linear function that rises consistently from 0 to 1. This indicates that as a point is moved within the range, the likelihood of seeing a value less than or equal to that point rises linearly.

**Mean and Variance:** The average of the minimum and maximum values, or (a + b) / 2, is the mean of a uniform distribution. The variance can be calculated as ((b - a)2) / 12. Numerous applications, including simulations, optimization methods, and making decisions in the face of uncertainty, frequently use the uniform distribution. It offers a clear and simple method for simulating scenarios where all values inside a defined range are regarded as equally likely.

The choice of a suitable range is a crucial factor to take into account while utilizing the uniform distribution. The problem's context and the values that are reasonable or pertinent for the particular circumstance should guide the selection of the range. It's crucial to keep in mind that the uniform distribution makes the assumption that, regardless of any underlying variables or outside effects, all values within the range are equally likely. If there is prior knowledge or evidence that suggests a different distributional shape, this assumption might not hold true in some circumstances, and alternative distributions might be more appropriate. In conclusion, the uniform distribution is a straightforward and symmetric probability distribution that gives each value inside a certain range the same probability. It frequently serves as a convenient approximation for modeling uncertainty when all possibilities within the range are equally likely and there is no prior knowledge or evidence to suggest any particular values.

#### Choosing the Appropriate Probability Distribution

In statistical analysis and modeling, picking the right probability distribution is an essential step since it has a direct impact on the precision and validity of the outcomes. The features of the variable being modeled, the qualities of the data, the information that is accessible, and the particular context of the problem all influence the choice of distribution. Here are some factors to take into account as you make your choice: **Data Type:** Take into account the kind of data you are using. Is it discrete or continuous? Distinct categories or counts make up discrete data, but continuous data

Proceedings of Conference on Construction Management



# Vol 9, Issue 9S, September 2023

can take on any value within a range. The form, skewness, and kurtosis of the data, as well as other attributes, should be examined. To comprehend the distributional aspects of the data, visualize it using histograms, box plots, or other graphical methods. Based on the underlying process or theory, ascertain whether there are any well-known theoretical distributions that are acceptable for your data. As an illustration, some variables might naturally follow a particular distribution, such the exponential distribution for wait times.

**Consider the Central Limit:** Theorem, which states that regardless of the underlying distribution of the data, the sampling distribution of the mean tends to be roughly normally distributed for a sufficiently large sample size. This enables the normal distribution to be used as an approximation in many situations. Consult subject-matter specialists who are knowledgeable about the variable or process being researched. Expert knowledge and domain-specific considerations. Based on their knowledge or experience of the system, they might have insights about the distribution that is best suitable.

**Goodness of Fit:** Evaluate how well the various distributions fit the data. Utilizing statistical methods like maximum likelihood estimation or goodness-of-fit testing, fit the data to various distributions and contrast the observed data with the expected values from each distribution. Outliers should be taken into account: Examine the data for any outliers or extreme numbers. While some distributions may be less susceptible to outliers, others may be significantly affected by them.

**Model Parsimony:** Choose the simplest distribution that accurately captures the data in order to achieve simplicity and model parsimony. More factors and data may be needed to estimate complex distributions effectively.

**Practical Interpretation:** Take into account how the chosen distribution fits into both the problem's background and the practical interpretation. Make sure the distribution you choose makes sense practically and is simple to explain and understand.

It's crucial to keep in mind that choosing a probability distribution is not always easy and may require some trial and error. To evaluate the resilience and suitability of the selected distribution, useful techniques include iterative analysis, sensitivity testing, and model validation. It's also important to note that the data could not always follow a single particular distribution. Alternative methods, such as mixture models or empirical distributions, may be taken into account in such circumstances. Overall, choosing the right probability distribution takes careful evaluation of a number of variables, including the type of data, the features of the data, theoretical understanding, and goodness of fit, and professional insights. In statistical analysis and modeling, it is essential to take this step to guarantee accurate and pertinent results.

#### **Chi-Square Test**

The chi-square test is a statistical test used to compare observed data with expected data based on a certain hypothesis or to discover if there is a significant correlation between categorical variables. Since it is a non-parametric test, no assumptions are made about the data's underlying distribution. The chi-square test determines whether or not there are statistically significant discrepancies between the observed and expected frequencies. It computes the chi-square statistic, a test statistic that gauges the discrepancy between observed and predicted frequencies. The significance of the test statistic is assessed by contrasting it with critical values drawn from the chisquare distribution. The test statistic has a chi-square distribution. The chi-square test can be used in a variety of situations. The goodness of fit test determines if the actual and predicted data are drawn from the same distribution by contrasting them. It is utilized for determining if observed frequencies fit an anticipated distribution or when determining whether the proportions of various categories adhere to a proposed distribution.

#### **Test of Independence**

In this test, two categorical variables are compared to see if they are linked or independent. It aids in understanding the strength and direction of the link and is used to determine whether there is a significant association between two variables. The procedures for running a chi-square test are as follows:

**Create Hypotheses:** Based on the research question or hypothesis being tested, state the null hypothesis (H0) and alternative hypothesis (H1). The acceptable chance of rejecting the null hypothesis when it is true is represented by the significance level (alpha), which is commonly set at 0.05 or 0.01.

**Calculate the Test Statistic:** Based on the null hypothesis, compute the chi-square statistic using the observed frequencies and the expected frequencies.



### Vol 9, Issue 9S, September 2023

The chi-square test type being used determines the formula for generating the test statistic.

Calculate the Degrees of Freedom: The number of categories or levels in the variables under analysis determines the degrees of freedom (df). This is done by using the chi-square distribution table to determine the crucial value. The test statistic and the critical value should be compared. The critical value can be found in the chi-square distribution table. The null hypothesis is rejected in favor of the alternative hypothesis if the estimated test statistic is greater than the crucial value. Analyze the test results and draw inferences about the relationships between the variables or the conformity of the observed data to the predicted distribution. It's critical to keep in mind that the chi-square test makes a number of presumptions, including the independence of the data and the expectation of at least five observations in each category. The validity of the test results may be impacted if certain assumptions are broken. A popular statistical test for the study of categorical data is the chi-square test. It lets researchers draw conclusions about correlations and distributions that are supported by facts regarding the relationships between variables.

#### CONCLUSION

In conclusion, statistical analysis and decision-making under uncertainty both heavily rely on the distribution for uncertainty parameters. We may effectively express and define the range of possible values that a parameter can take by choosing a suitable probability distribution, so capturing and addressing the inherent uncertainty associated with the parameter. The features of the variable being modeled, the qualities of the data, the information that is available, and the knowledge of experts are only a few of the variables that influence the distribution decision. The versatility of numerous distributions, including normal, uniform, beta, gamma, and log-normal, makes them appropriate for various kinds of unknown parameters. We can estimate probabilities, determine anticipated values, and do sensitivity analyses to determine the effects of various values and scenarios on results thanks to the distribution for uncertainty parameters. In a variety of including finance. disciplines, economics, engineering, and environmental sciences, it offers a solid foundation for decision-making, risk analysis, and modeling uncertainty. However, it is crucial to verify the selected distribution and evaluate how well

it fits the data. To make sure that the chosen distribution appropriately captures the parameter's uncertainty, sensitivity analysis, model validation, and examination of alternative distributions should be conducted. The distribution for uncertainty parameters should also be used in conjunction with other statistical methods, professional judgment, and domain-specific knowledge rather than serving as a stand-alone solution. To ensure the distribution is accurate and relevant, it must be updated frequently depending on new information and feedback from stakeholders.

#### **REFERENCES:**

- S. Sankararaman en S. Mahadevan, Separating the contributions of variability and parameter uncertainty in probability distributions, *Reliab. Eng. Syst. Saf.*, 2013, doi: 10.1016/j.ress.2012.11.024.
- [2] V. Chabridon, M. Balesdent, J. M. Bourinet, J. Morio, en N. Gayton, Reliability-based sensitivity estimators of rare event probability in the presence of distribution parameter uncertainty, *Reliab. Eng. Syst. Saf.*, 2018, doi: 10.1016/j.ress.2018.06.008.
- [3] A. G. Dosne, R. Niebecker, en M. O. Karlsson, dOFV distributions: a new diagnostic for the adequacy of parameter uncertainty in nonlinear mixed-effects models applied to the bootstrap, J. *Pharmacokinet. Pharmacodyn.*, 2016, doi: 10.1007/s10928-016-9496-7.
- [4] A. G. Dosne, M. Bergstrand, K. Harling, en M. O. Karlsson, Improving the estimation of parameter uncertainty distributions in nonlinear mixed effects models using sampling importance resampling, J. *Pharmacokinet. Pharmacodyn.*, 2016, doi: 10.1007/s10928-016-9487-8.
- [5] Y. Xie *et al.*, Interval Probabilistic Energy Flow Calculation of CCHP Campus Microgrid Considering Interval Uncertainties of Distribution Parameters, *IEEE Access*, 2020, doi: 10.1109/ACCESS.2020.3013151.
- [6] J. Reis en J. Shortridge, Impact of Uncertainty Parameter Distribution on Robust Decision Making Outcomes for Climate Change Adaptation under Deep Uncertainty, *Risk Anal.*, 2020, doi: 10.1111/risa.13405.
- [7] S. Sankararaman en S. Mahadevan, Distribution type uncertainty due to sparse and imprecise data, *Mech. Syst. Signal Process.*, 2013, doi: 10.1016/j.ymssp.2012.07.008.
- [8] B. Grigore, J. Peters, C. Hyde, en K. Stein, A comparison of two methods for expert elicitation in health technology assessments, *BMC Med. Res.*



leveloping

# International Journal of Engineering Research in Mechanical and Civil Engineering (IJERMCE)

### Vol 9, Issue 9S, September 2023

Methodol., 2016, doi: 10.1186/s12874-016-0186-3.

- [9] L. Li en Z. Lu, A new algorithm for importance analysis of the inputs with distribution parameter uncertainty, *Int. J. Syst. Sci.*, 2016, doi: 10.1080/00207721.2015.1088099.
- [10] X. Ding, K. Li, Y. Li, D. Cai, Y. Luo, en Y. Dong, A novel approach for searching the upper/lower bounds of uncertainty parameters in microgrids, *Energies*, 2018, doi: 10.3390/en11051035.
- [11] Y. hang Hou, X. Liang, en X. yang Mu, AUV hull lines optimization with uncertainty parameters based on six sigma reliability design, *Int. J. Nav. Archit. Ocean Eng.*, 2018, doi: 10.1016/j.ijnaoe.2017.10.001.

connecti



Vol 9, Issue 9S, September 2023

# Monte-Carlo Simulation Technique: Analyzing Uncertainty and Probabilistic Outcomes

Ms. Hireballa Sangeetha

Assistant Professor, Department Of Civil Engineering, Presidency University, Bangalore, India Email Id:sangeethahm@presidencyuniversity.in

ABSTRACT: A potent computer method used to model and analyze complex systems or processes including uncertainty is Monte Carlo simulation. It is called after the well-known Monte Carlo casino in Monaco, where chance games and unpredictable events take place. To assess the behavior and results of the system under study, this simulation technique creates a huge number of random samples or scenarios. The Monte Carlo simulation technique entails the following crucial steps: formulating the problem and identifying the important variables; specifying probability distributions for these variables; producing random samples from these distributions; performing computations or simulations based on the samples; and evaluating the outcomes. Monte Carlo simulation enables the inclusion of uncertainty and variability into the model by employing random sampling. It offers a solid foundation for making decisions, evaluating risks, and conducting sensitivity studies. Monte Carlo simulation can tackle complex issues with nonlinear relationships and interactions as well as those that may not have analytical answers. A range of potential outcomes, probability distributions, and statistical metrics like means, variances, and percentiles are all available through the Monte Carlo simulation, which is its main strength. Decision-makers can use it to evaluate the efficacy of various tactics, discover potential risk or opportunity areas, and comprehend the likelihood and impact of various scenarios. Numerous industries, including finance, engineering, project management, economics, healthcare, and others, use Monte Carlo simulation in a variety of ways. Examples include resource allocation, reliability analysis, portfolio optimization, option pricing, and performance assessment.

KEYWORDS Carlo, Distributions, Outcomes, Random, Simulation.

#### **INTRODUCTION**

An effective computational method for modeling and analyzing complex systems or processes that entail uncertainty is Monte Carlo simulation. By producing a huge number of random samples to simulate various outcomes and calculate probabilities, it offers a technique to comprehend how a system behaves. The word Monte Carlo comes from Monaco's renowned casino city, which is well-known for its games of chance. Due of the method's reliance on random sampling, which is comparable to the unpredictable nature of gambling results, Monte Carlo was chosen as its name. Numerous disciplines, including finance, engineering, operations research, physics, and risk analysis, frequently use Monte Carlo simulation. It provides a flexible and adaptable strategy to solve issues when conventional mathematical or analytic solutions are challenging or impossible to find. The following are the main steps in a Monte Carlo simulation:

**Describe the Issue:** The problem or system that has to be studied should be precisely defined, and the main

parameters or variables that affect uncertainty should be noted.

**Create Probability Distributions:** Give the unknown variables probability distributions that represent the possible range of values for them. These distributions may be predicated on past data, professional opinion, or apposed theoretical distributions.

**Create Random Samples:** Take values at random from the probability distributions that have been assigned to each uncertain variable. To guarantee accurate results, a significant number of samples should be generated [1], [2].

**Perform Simulations:** Using mathematical or computational models, simulate the system's behavior for each set of sampled values. This may entail running simulations, resolving mathematical problems, or carrying out computations based on the laws or equations of the system.

**Analyze Simulation Findings:** Compile and evaluate the simulation findings. To comprehend the properties of the results, this includes producing summary statistics like mean, standard deviation, and



# Vol 9, Issue 9S, September 2023

percentiles. Using visualization tools like scatter plots or histograms might help you understand the data.

Draw Inferences: Make inferences based on the findings in order to analyze the system's performance in various circumstances or to draw conclusions. Monte Carlo simulation enables risk analysis, sensitivity analysis, and optimization by allowing for a probabilistic assessment of results. Monte Carlo simulation excels at handling complicated systems with several unknown variables and interactions. It offers a thorough knowledge of the behavior of the system by taking into account a large range of alternative outcomes and their corresponding probability. It is crucial to remember that Monte Carlo simulation depends on the correctness of the assigned probability distributions and the assumption of random sampling. The selection of distributions and the verification of their suitability for the current challenge should be done with great care [3], [4].

In conclusion, Monte Carlo simulation is a potent tool that gives analysts the ability to model and assess uncertain systems. It offers important insights into the behavior of complex systems, facilitates risk analysis, and aids decision-making processes in a variety of sectors by creating random samples and simulating outcomes based on specified probability distributions. A potent computer method used to model and analyze complex systems or processes including uncertainty is Monte Carlo simulation. It is called after the wellknown Monte Carlo casino in Monaco, where chance games and unpredictable events take place. To assess the behavior and results of the system under study, this simulation technique creates a huge number of random samples or scenarios. The Monte Carlo simulation technique entails the following crucial steps formulating the problem and identifying the important variables; specifying probability distributions for these variables; producing random samples from these distributions; performing computations or simulations based on the samples; and evaluating the outcomes. Monte Carlo simulation enables the inclusion of uncertainty and variability into the model by employing random sampling. It offers a solid foundation for making decisions, evaluating risks, and conducting sensitivity studies. Monte Carlo simulation can tackle complex issues with nonlinear relationships and interactions as well as those that may not have analytical answers. A range of potential outcomes, probability distributions, and statistical metrics like means, variances, and percentiles are all available

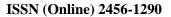
through the Monte Carlo simulation, which is its main strength. Decision-makers can use it to evaluate the efficacy of various tactics, discover potential risk or opportunity areas, and comprehend the likelihood and impact of various scenarios. Numerous industries, including finance, engineering, project management, economics, healthcare, and others, use Monte Carlo simulation in a variety of ways. Examples include resource allocation, reliability analysis, portfolio optimization, option pricing, and performance assessment.

It's crucial to remember that Monte Carlo simulation has its limitations. It necessitates having a solid grasp of the problem domain and choosing the right probability distributions. The quality and representativeness of the randomly generated samples determine how accurate the results will be. For complex models with numerous iterations, Monte Carlo simulation can also be time-consuming and computationally intensive. In conclusion, Monte Carlo simulation provides a flexible and effective method for simulating and examining complicated systems. It gives decision-makers insightful information on the actions and results of the system under investigation. Monte Carlo simulation improves risk evaluation, sensitivity analysis, and decision-making in a variety of fields by adding randomness and unpredictability [5]–[7].

#### DISCUSSION

#### **Monte-Carlo Simulation Technique**

By creating a huge number of random samples, the Monte Carlo simulation methodology is a computational approach used to model and evaluate complicated systems or processes. Due to its reliance on random sampling, which is similar to the unpredictable nature of gambling outcomes, it is called after the renowned casino city in Monaco. Numerous disciplines, including economics, engineering, physics, and risk analysis, use Monte Carlo simulation extensively to comprehend the behavior of systems with uncertainty. When conventional analytical or mathematical solutions are difficult to come by or are simply not attainable, it is especially helpful. The fundamental principle of Monte Carlo simulation is to model potential scenarios and determine probability via random sampling. The following steps are included in the technique: Define the problem or system to be studied in detail, taking into account the





# Vol 9, Issue 9S, September 2023

factors and parameters that affect the degree of uncertainty.

**Define Probability Distributions:** Give the unknown variables probability distributions to describe the possible range of values. These distributions may be based on previous observations, professional opinion, or theoretical presumptions. Create a large number of random samples using the probability distributions that have been assigned to each ambiguous variable. There should be enough samples to produce accurate results.

**Perform Simulations:** Using mathematical or computational models, simulate the system's behavior for each set of sampled values. This may entail running simulations, resolving mathematical problems, or carrying out computations based on the laws or equations of the system.

Analyze Simulation Results: Compile and examine the simulation results to determine the peculiarities of the results. To understand how the system behaves, compute summary statistics like mean, standard deviation, and percentiles. Histograms and scatter plots are two visualization approaches that might aid in understanding the findings.

Draw Inferences: Make inferences based on the findings in order to analyze the system's performance in various circumstances or to draw conclusions. By providing a probabilistic assessment of the results, Monte Carlo simulation enables risk analysis, sensitivity analysis, and optimization. Monte Carlo simulation excels at handling complicated systems with several unknown variables and interactions. It offers a thorough understanding of the system's behavior and enables analysts to gauge the likelihood of various outcomes by taking into account a large number of random samples. It's crucial to remember that the caliber of the assigned probability distributions and the presumptions made affect the correctness and dependability of Monte Carlo simulations. To confirm the validity of the results, sensitivity testing and distribution validation are crucial stages. The Monte Carlo simulation method is a potent tool for simulating and examining complicated systems under uncertainty, in conclusion. It offers useful insights, assists decision-making processes, and enables risk analysis in numerous sectors by producing random samples and simulating events based on given probability distributions [8]-[10].

#### **Risk Adjusted Value (RAV)**

A financial metric called Risk Adjusted Value (RAV) is used to assess and contrast investment possibilities or projects while accounting for the risks involved. It is a technique that combines an evaluation of the level of risk associated with the potential return or profitability of an investment. The idea of Risk acknowledges Adjusted Value that various investments or projects may have varying degrees of risk, and that it is crucial to take the risk-return tradeoff into account when making investment decisions. Decision-makers can use RAV to calculate the prospective value of an investment after taking into account its risk profile. The following steps are commonly involved in the computation of Risk Adjusted Value:

Calculating Expected Returns: Establish the projected financial gains or cash flows from the project or investment. This entails making projections for future earnings, expenses, and other important financial parameters. Identifying and evaluating the risks connected to the project or investment. Analyzing elements like market risks, operational risks, financial risks, and any other pertinent risks that could affect the project's success is part of this process. **Risk Adjustment:** To account for the level of risk involved, apply a suitable risk adjustment factor or discount rate to the predicted returns. The investment's risk profile, industry benchmarks, or other risk assessment procedures are frequently used to estimate the risk adjustment factor. Calculating the riskadjusted value involves multiplying the predicted returns by the risk-adjustment factor. After taking into consideration the investment's level of risk, this adjusted value shows the expected value of the investment.

**Decision-Makers:** Decision-makers can analyze various investment opportunities on a common risk-adjusted basis using the Risk Adjusted Value. When compared to investments with lower expected returns but higher levels of risk, investments with higher expected returns but higher levels of risk may have a lower Risk Adjusted Value. It facilitates better decision-making by assisting in the identification of investments that offer a better trade-off between risk and reward. Depending on the industry, the situation, and the specific risk assessment methodology used, the process and formulas for computing Risk Adjusted Value may change. The employment of risk



# Vol 9, Issue 9S, September 2023

premiums, cost of capital, or other risk-adjustment models are a few often employed methods for risk adjustment. Risk Adjusted Value is a useful tool for investment analysis overall because it enables decision-makers to take into account both the possible profits and related risks of a project or investment. It encourages a more thorough assessment of investment prospects, taking the risk profile into consideration and permitting more informed investment decisions.

#### **Application of Monte-Carlo Simulation Technique**

The versatile and popular computational method of Monte Carlo simulation has many uses in a wide range of disciplines. Its usefulness in decision-making, risk analysis, optimization, and forecasting arises from its capacity to model complicated systems, take uncertainty into account, and predict probabilities. The Monte Carlo simulation method has the following important applications: Monte Carlo simulation is frequently used in finance to model and analyze investment portfolios. Financial Analysis and Portfolio Management. It aids in evaluating the riskreturn trade-off of various investing methods, forecasting portfolio performance under various market situations, and optimizing asset allocation in accordance with risk preferences. By taking into account the probability distribution of probable investment outcomes, it enables investors to make wise selections. In order to evaluate the uncertainty and risk attached to project outcomes, Monte Carlo simulation is used in project evaluation.

By taking into account a variety of unpredictable aspects, it assists in estimating project costs, timetables, and potential returns. Project managers can assess project risks, determine the essential aspects affecting the project's success, and create effective contingency plans by performing simulations. Inventory and supply chain management are both improved with the use of Monte Carlo simulation. To establish the ideal inventory levels and reorder points, it helps simulate uncertainties in demand, lead times, and production capacity. Companies can examine the effects of different decisions on supply chain performance and discover solutions to increase efficiency and cut costs by simulating various scenarios. Engineering and manufacturing processes employ Monte Carlo simulation to evaluate the dependability and effectiveness of systems and processes. It aids in assessing how uncertain elements affect the caliber of the final product, the effectiveness

of the production process, and the dependability of the equipment. Engineers can find possible bottlenecks, improve process variables, and create reliable systems that can endure variation and uncertainty by performing simulations.

Monte Carlo simulation is used in both fields to calculate prospective losses and predict probabilities. It aids insurance companies in evaluating the risks connected to policies, choosing the proper premium amounts, and controlling their exposure to catastrophic events. Additionally, it is employed in the assessment of hazards in actuarial, medical, and environmental fields. Energy and environmental analysis are supported by Monte Carlo simulation in climate change modeling, environmental impact analysis, and energy planning. It aids in estimating the likelihood of various energy scenarios, evaluating the effectiveness of mitigation measures, and determining how policy decisions would affect emissions. It is commonly utilized in fields including ecological modeling, carbon pricing, and the development of renewable energy sources.

Monte Carlo simulation is essential to the development of new pharmaceuticals. It aids in optimizing dosage plans and modeling the diversity in drug reactions as well as clinical trial success probabilities. Researchers can evaluate the efficacy and safety characteristics of possible drug candidates and make knowledgeable judgments during the drug development process by modeling various scenarios. Monte Carlo simulation is used in quality control and Six Sigma approaches to evaluate and enhance the performance of processes. It aids in assessing a process' ability to satisfy quality requirements, locating potential sources of variation, and optimizing process variables to lower faults and increase yield. It facilitates decision-making by offering information on the likelihood of achieving quality targets. These are just a few of the several industries in which Monte Carlo simulation is used. Due to the method's adaptability and capacity for capturing uncertainty, it can be used to solve virtually any issue involving risk assessment, decision-making under uncertainty, or probabilistic analysis. Decision-makers are given the tools they need to make wise decisions and improve performance in complex systems by using Monte Carlo simulation, which offers probabilistic insights and takes into account a wide variety of probable outcomes.



# Vol 9, Issue 9S, September 2023

#### Monte-Carlo Simulation Consequence

Using Monte Carlo simulation can have a variety of positive and significant effects. The following are some important results and benefits of using Monte Carlo simulation:

Decision-Making is Improved: Monte Carlo simulation offers more intelligent and reliable decision-making. Decision-makers are able to obtain a thorough grasp of the potential effects of various options by simulating a large number of probable scenarios and taking their probability into account. This aids in weighing trade-offs, figuring out the best course of action, and making decisions with greater assurance. The Monte Carlo simulation method is frequently used for risk analysis and management. It enables the evaluation and quantification of hazards related to ambiguous factors. Decision-makers can pinpoint high-risk regions, assess the effect of risks on project or system performance, and create risk mitigation plans by taking into account a variety of potential outcomes. As a result, risk management and resilience are improved.

**Probabilistic Assessment:** Rather of producing deterministic results, Monte Carlo simulation produces probabilistic assessments. Decision-makers may comprehend the range of possible outcomes and their related probability rather than relying on single-point estimations. This aids in establishing reasonable expectations, comprehending ambiguity, and minimizing reliance on exaggeratedly positive or negative projections.

Sensitivity Analysis: By enabling decision-makers to investigate how various inputs and assumptions affect results, Monte Carlo simulation facilitates sensitivity analysis. Sensitivity analysis aids in determining the most important variables and their effect on outcomes by changing the values of uncertain parameters in simulations. This understanding helps decisionmakers concentrate on important factors and reduce and dangers. Allocating resources potential optimization go hand in hand because Monte Carlo simulation makes it possible to assess and contrast many scenarios. The most effective use of resources, the best course of action, or the right amount of risk can all be determined by decision-makers. This aids in the management of portfolios, project planning, process improvement, and resource allocation. Forecasting is more accurate because to Monte Carlo simulation. Simulations produce probabilistic

forecasts that take into account the range of possible outcomes by factoring uncertainty and their probability into models. This aids in resource allocation, financial planning, demand forecasting, budgeting, and future performance projections for decision-makers.

**Enhanced Stakeholder Engagement and Communication:** Monte Carlo simulation supports efficient stakeholder engagement and communication. Decision-makers can communicate the degree of uncertainty to stakeholders by presenting probabilistic outcomes and their corresponding probabilities. This encourages openness, fosters trust, and enhances the sharing of risks and potential outcomes.

**Identification of Critical Factors:** Monte Carlo simulation aids in the identification of crucial elements that have a big impact on results. Decision-makers can focus their attention and resources on the variables that have the greatest influence by assessing the simulation findings. This makes it possible to focus efforts on resource optimization, process improvement, and risk mitigation.

It's crucial to remember that Monte Carlo simulation has its drawbacks. It depends on the precision of the input data, the reliability of the presumptions, and the excellence of the probability distributions used to represent the variables. To ensure accurate and pertinent results, careful consideration of these parameters and simulation model validation are required. In conclusion, adopting Monte Carlo simulation has primarily favorable and advantageous effects. Monte Carlo simulation equips decisionmakers to make wise decisions, effectively manage risks, and provide superior results in complex systems. This includes risk analysis, probabilistic evaluation, and optimization.

#### CONCLUSION

In conclusion, the Monte Carlo simulation technique is a potent computational tool that has transformed risk analysis, decision-making, and optimization across numerous businesses and areas. Its capacity to simulate complicated systems, take into account uncertainty, and calculate probabilities makes it a useful tool for solving practical issues and making wise decisions. A thorough knowledge of the behavior of systems under uncertainty is provided by Monte Carlo simulation, which creates a huge number of



# Vol 9, Issue 9S, September 2023

random samples and simulates alternative outcomes. Making more robust and well-informed decisions is made feasible by allowing decision-makers to take into account the variety of potential outcomes and their related probability. Using Monte Carlo simulation has significant ramifications. By analyzing trade-offs, taking into account risk-return trade-offs, and determining the best solutions, it facilitates better decision-making. It makes it possible to analyze and manage risks by quantifying and reducing the risks brought on by ambiguous variables. Additionally, Monte Carlo simulation improves forecasting precision, aids in optimization projects, and fosters effective stakeholder communication. It is crucial to recognize the limitations of Monte Carlo simulation, though. The quality of the input data, the veracity of the assumptions, and the suitability of the assigned probability distributions all affect how accurate and reliable the results are. To guarantee accurate and significant results, sensitivity analysis, simulation model validation, and careful evaluation of uncertainties are essential. The Monte Carlo simulation technique has been shown to be a strong and flexible tool for handling complicated issues, despite its drawbacks. Its applications can be found in a wide range of industries, including engineering, project management, supply chain optimization, and risk analysis. The possibilities and applications of Monte Carlo simulation are anticipated to increase further as processing power and analytical methods develop.

#### **REFERENCES:**

- P. J. Spinney en G. C. Watkins, Monte Carlo simulation techniques and electric utility resource decisions, *Energy Policy*, 1996, doi: 10.1016/0301-4215(95)00094-1.
- [2] R. Tamošiuniene en T. Petravičius, The use of Monte Carlo simulation technique to support investment decisions, Bus. Theory Pract., 2006, doi: 10.3846/btp.2006.09.
- [3] M. I. Muhammad Ridzuan, N. N. R. Roslan, N. F. F. Mohd Fauzi, en M. A. Z. Rusli, Reliability-based DG location using Monte-Carlo simulation technique, *SN Appl. Sci.*, 2020, doi: 10.1007/s42452-019-1609-7.
- [4] A. Mahdiyar, D. J. Armaghani, M. Koopialipoor, A. Hedayat, A. Abdullah, en K. Yahya, Practical risk assessment of ground vibrations resulting from blasting, using gene expression programming and monte carlo simulation techniques, *Appl. Sci.*,

2020, doi: 10.3390/app10020472.

- [5] A. Jiménez, A. Mateos, en S. Ríos-Insua, Monte Carlo simulation techniques in a decision support system for group decision making, *Gr. Decis. Negot.*, 2005, doi: 10.1007/s10726-005-2406-9.
- [6] N. Parungrojrat en A. Kidsom, Stock Price Forecasting: Geometric Brownian Motion And Monte Carlo Simulation Techniques, *MUT J. Bus. Adm.*, 2019.
- [7] A. Ferreiro-Castilla en K. Van Schaik, Applying the Wiener-Hopf Monte Carlo simulation technique for lévy processes to path functionals, *J. Appl. Probab.*, 2015, doi: 10.1239/jap/1429282611.
- [8] A. Mateos, A. Jiménez, en S. Ríos-Insua, Monte Carlo simulation techniques for group decision making with incomplete information, *Eur. J. Oper. Res.*, 2006, doi: 10.1016/j.ejor.2005.02.057.
- [9] A. Hacura, M. Jadamus-Hacura, en A. Kocot, Risk analysis in investment appraisal based on the Monte Carlo simulation technique, *Eur. Phys. J. B*, 2001, doi: 10.1007/s100510170238.
- N. F. M. Fauzi, N. N. R. Roslan, en M. I. M. Ridzuan, Low voltage reliability equivalent using monte-carlo simulation technique, 2020. doi: 10.1088/1757-899X/863/1/012042.

Vol 9, Issue 9S, September 2023

# Time Planning: Efficient Resource Allocation and Task Scheduling

Mr. Jayaraj Dayalan

Assistant Professor, Department Of Civil Engineering, Presidency University, Bangalore, India Email Id:davalanj@presidencyuniversity.in

ABSTRACT: The methodical allocation and scheduling of tasks and activities within a project is a crucial component of time planning, which is a crucial feature of project management. It aims to guarantee that project goals are met within the allocated timeframe and that resources are used wisely. A successful project execution depends on effective time management, which facilitates activity organization, realistic deadline setting, and dependency management. The main ideas and factors to be taken into account while arranging your time are summarized in this chapter. It emphasizes how crucial it is to establish project milestones, recognize important routes, gauge task durations, and order activities. In order to maximize time management, it highlights the necessity of good communication, teamwork, and resource allocation. The chapter also emphasizes the need of visualizing and managing project schedules using project management tools and techniques like Gantt charts and network diagrams. Additionally, it emphasizes how important project managers are in maintaining control over project schedules, spotting violations, and putting appropriate remedies in place. Project teams may control project risks, maximize productivity, and satisfy stakeholder expectations with the help of effective time management. It helps with cost management, timely project completion, and effective resource usage. Project managers can reduce delays, guarantee project progress, and improve overall project success by sticking to a clearly established time plan. Time management is an essential component of project management that provides efficient activity scheduling, coordination, and control. It guarantees that projects are completed on schedule and that resources are used wisely. Project teams may accomplish project goals, fulfill deadlines, and provide positive results by using the right tools, methodologies, and project management strategies.

KEYWORDS: Accountability, Point, Project, Resources, Scope.

#### **INTRODUCTION**

A crucial component of project management is time planning, which entails the methodical distribution of time resources to accomplish project goals within predetermined timescales. It is the process of planning the execution and completion of particular tasks, activities, or milestones over the course of the project lifetime. Time management is key to completing a project successfully. It makes ensuring that project activities are planned, coordinated, and carried out in logical order, enabling effective resource а management, on-time delivery, and project success in general. Time planning assists in managing project dependencies, identifying important routes, and limiting risks related to time restrictions by helping to create a well-structured and realistic project schedule. Time management essentials include:

**Project's Scope:** The project's scope is broken down into smaller, more manageable parts known as work packages using the Work Breakdown Structure

(WBS). The WBS divides the project deliverables into separate tasks or activities that may be scheduled and allocated to particular resources. Each work package is further divided into separate tasks that must be completed. Activity definition and sequencing. Following that, the tasks are organized into logical order according to their dependencies, such as finishto-start, start-to-start, finish-to-finish, or start-to-finish relationships.

**Estimation of Duration:** Each activity's duration is estimated using historical data, professional opinion, or other estimation methods. This entails taking into account elements including the task's complexity, the availability of resources, and any potential hazards or uncertainties. A network diagram, commonly referred to as a project schedule network diagram, shows the logical and sequential relationships between various tasks. It aids in visualizing the project's flow, locating crucial pathways, and estimating the project's overall length [1], [2].



# Vol 9, Issue 9S, September 2023

Critical Path Analysis: The critical path is the longest chain of interdependent operations that establishes the quickest timeframe for project completion. Delays on the critical route activities will have a direct influence on the project's overall schedule, hence identifying the critical path is essential.

**Resource Allocation:** Assigning resources to particular tasks makes sure that the required knowledge and abilities are available when they are needed. To ensure a balanced task and maximize resource usage, resource allocation takes into account resource availability, skills, and limits. Establishing the start and finish dates for each activity based on their anticipated durations and interdependence results in the creation of the project schedule. The schedule is continually reviewed and updated in order to track development, spot discrepancies, and make the required corrections to keep the project on time [3], [4].

#### **Effective Time Management Advantages**

**Resource Optimization:** Good time management facilitates resource allocation, prevents resource overor under-utilization, and guarantees resource availability. Time planning helps to streamline project activities, cut down on idle time, and optimize resource allocation by helping to create a well-defined project timetable. As a result, projects are more productive and efficient. Delivering projects on time and satisfying stakeholder expectations are both made possible by a well-executed time plan that guarantees that project deliverables are finished on schedule.

**Risk Reduction:** Time planning offers proactive risk reduction measures by identifying important paths, dependencies, and potential bottlenecks. It enables project managers to foresee and deal with unexpected setbacks or problems that can delay or affect project completion dates.

**Enhanced Stakeholder Communication:** A wellstructured project schedule makes it easier to communicate with stakeholders in a transparent and unambiguous manner, keeping them updated on the status of the project, its timescales, and any schedule modifications. In conclusion, time planning is an essential component of project management that entails the methodical distribution of time resources to realize project goals. Time planning increases project efficiency, enables on-time project delivery, optimizes resource use, reduces risks, and strengthens stakeholder communication by establishing a wellstructured project timetable. It establishes the groundwork for effective project execution and is essential to assuring project success. The methodical allocation and scheduling of tasks and activities within a project is a crucial component of time planning, which is a crucial feature of project management. It aims to guarantee that project goals are met within the allocated timeframe and that resources are used wisely. A successful project execution depends on effective time management, which facilitates activity organization, realistic deadline setting, and dependency management [5], [6].

The main ideas and factors to be taken into account while arranging your time are summarized in this chapter. It emphasizes how crucial it is to establish project milestones, recognize important routes, gauge task durations, and order activities. In order to maximize time management, it highlights the necessity of good communication, teamwork, and resource allocation. The chapter also emphasizes the need of visualizing and managing project schedules using project management tools and techniques like Gantt charts and network diagrams. Additionally, it emphasizes how important project managers are in maintaining control over project schedules, spotting violations, and putting appropriate remedies in place. Project teams may control project risks, maximize productivity, and satisfy stakeholder expectations with the help of effective time management. It helps with cost management, timely project completion, and effective resource usage. Project managers can reduce delays, guarantee project progress, and improve overall project success by sticking to a clearly established time plan. Time management is an essential component of project management that provides efficient activity scheduling, coordination, and control. It guarantees that projects are completed on schedule and that resources are used wisely. Project teams may accomplish project goals, fulfill deadlines, and provide positive results by using the right tools, methodologies, and project management strategies [7], [8].

#### DISCUSSION

#### Plan Single Point of Accountability (SPA)

A project management strategy known as planning for single point of accountability (SPA) focuses on designating one person or organization with clear and direct accountability for the accomplishment of a



# Vol 9, Issue 9S, September 2023

given task, activity, or deliverable within a project. SPA makes sure that a specific person or team is in charge of ensuring that the allocated scope is successfully completed and that the anticipated goals are realized. The following measures can be taken to adopt the single point of accountability concept: Clearly describe the tasks, activities, or deliverable's scope if single point of accountability is necessary. This include outlining the goals, anticipated results, and any unique demands or limitations. Choose the person or group who will be responsible for the specified scope as the single point of accountability. This individual or group will be responsible for organizing, carrying out, coordinating, and completing the job according to the agreed-upon timeline, budget, and quality standards.

Give the designated Single Point of Accountability the required power to decide on matters pertaining to the allocated scope. To guarantee the task or deliverable is successfully completed, this includes the power to allot resources, address problems, and take appropriate steps. Clearly identify the duties and responsibilities of the Single Point of Accountability and any team members who are participating in the specified scope. As a result, everyone in the team is on the same page regarding their roles, responsibilities, and contributions. Establishing effective channels of communication between the Single Point of Accountability, the team, and stakeholders. To ensure prompt and transparent communication of progress, issues, and risks relating to the allocated scope, define reporting channels, frequency, and formats.

Measure the performance of the Single Point of Accountability in completing the allocated scope by defining key performance indicators (KPIs) or metrics. This makes it possible to continuously monitor and assess progress and, if necessary, identify areas that need improvement or further support. Collaboration and coordination are encouraged among team members in order to ensure that the allocated scope is carried out successfully. To assist the Single Point of Accountability in their function, promote regular meetings, information sharing, and a collaborative work atmosphere [7], [9]. Identify any risks or difficulties that could affect whether the allocated scope is successfully completed. Assign responsibility for risk management to the Single Point of Accountability and create a risk management plan that details strategies for addressing or minimizing risks.

# Advantages to Implementing Single Points of Accountability

**Clear Accountability:** The Single Point of Accountability makes sure that the allocated scope is being carried out by a specific and designated person or team. By doing so, it is possible to prevent miscommunication, wasted effort, and accountability issues.

**Effective Decision-Making:** By giving the Single Point of Accountability the power to make decisions, the decision-making process is streamlined and made more effective. As a result, problems can be resolved more quickly, and timely development is made possible.

Enhanced Communication: The Single Point of Accountability acts as a hub for communication, encouraging efficient information exchange and coordination between team members, stakeholders, and other project participants. A single point of accountability is emphasized in order to improve project performance and guarantee that the specified scope is delivered on time. It allows for proactive management, quick decision-making, and efficient resource use. Having a single point of accountability that is clearly defined gives stakeholders more assurance since they know who is in charge of seeing that the allocated scope is successfully completed. This promotes strong stakeholder relationships and the development of trust. In conclusion, planning for single points of accountability is a project management technique that clearly designates one person or team as responsible for the accomplishment of a certain task, activity, or deliverable. It improves decision-making, communication, accountability, and overall project performance. Organizations can increase stakeholder satisfaction and enhance project outcomes by implementing single points of accountability.

### Starting the Plan

Follow these steps to begin the Single Point of Accountability (SPA) implementation plan: Clarify the task, activity, or deliverable that needs a single point of accountability by defining the scope. Be precise when describing the goals, anticipated results, and any scope-related restrictions or dependencies.

**Identify the Single Point of Accountability:** Choose the person or group in charge of serving as the Single Point of Accountability. To make sure they are



### Vol 9, Issue 9S, September 2023

appropriate for the position, take into account their knowledge, experience, and availability. With the designated individual or team, go over the duties and expectations.

**Establish Decision-Making and Authority:** Give the Single Point of Accountability the power to decide on matters pertaining to the designated scope. This involves the power to allocate funds, deal with problems, and take the necessary steps to guarantee a job well done. Inform the necessary parties of the decision-making power.

Clarify Roles and Responsibilities: Specify the Single Point of Accountability's and the other team members participating in the scope's duties and responsibilities. To guarantee agreement and clarity among team members, these roles and duties should be documented. This will make it easier to carry out the plan without confusion or controversy. Create a communication strategy outlining how information will be distributed among the team, the single point of accountability, and stakeholders. Define the channels for communication, the frequency of updates, and the communication style. Make sure the communication plan includes the participation of all pertinent stakeholders. Establish metrics or key performance indicators (KPIs) to gauge the effectiveness and performance of the single point of accountability. These metrics ought to be in line with the goals and anticipated results of the scope. Create a system to measure and assess performance on a regular basis using these metrics.

**Risk Management:** Identify any risks or difficulties that could affect whether the scope is successfully completed. Create a risk management strategy that identifies methods for reducing or addressing these risks. Assign the Single Point of Accountability the duty of managing risks, and develop a procedure for doing so throughout the project.

Allocating Resources: Determine the resources needed to complete the allocated scope and collaborate with the Single Point of Accountability to do so. Ascertain the availability of the resources, such as employees, tools, or materials, required to support the effective execution of the scope.

**Timeline and Milestones:** Create a timeline that lists the important deadlines and milestones related to the given scope. Establishing realistic deadlines based on the difficulty of the assignment and the available resources will require collaboration with the Single Point of Accountability. Review the timeline frequently and make necessary updates to make sure progress is being made.

**Implementation and Monitoring:** Put the strategy into action by informing the team members and interested parties. Keep an eye on how the strategy is being carried out, frequently evaluate your progress in relation to the milestones and KPIs, and assist the Single Point of Accountability as needed. Any problems or changes from the plan should be addressed right once. You can start the process of successfully adopting Single Point of Accountability by following these steps. To ensure that the Single Point of Accountability understands and is committed to the position, remember to include them in the planning process. Review and modify the plan as necessary to keep it in line with project objectives and changing requirements on a regular basis.

#### Work Breakdown Structure (WBS)

The project scope is broken down hierarchically into more manageable parts using the Work Breakdown Structure (WBS). It offers a framework for planning, organizing, and directing project work by arranging the project deliverables, activities, and tasks in a systematic and logical manner. The WBS is a key project management tool that forms the basis for scheduling, allocating resources, and estimating costs.

#### Stages Involved in Building a WBS

Project's Goal: Clearly state the project's goal and list the key deliverables needed to get there by defining the project's aim. This serves as the foundation for creating the WBS. Identify the project's primary deliverables by breaking the goal down into work packages. The important outcomes or outputs that must be attained are represented by these, which are WBS's highest-level components. Every the significant output must to be distinct and quantifiable. Deconstruct Deliverables: Divide each significant deliverable into smaller, easier-to-manage parts. The deliverables should be broken down further until each component represents a distinct and achievable task or activity. The project is often divided into smaller, more specialized components utilizing a top-down method to decomposition.

Assign WBS Codes: Give each WBS component a special identification number or code. The codes should be used to reference and arrange the components in a uniform manner while also reflecting the hierarchy of the system. To represent the many levels and sub-levels of the WBS, the codes may



# Vol 9, Issue 9S, September 2023

employ a numbering system, such as a hierarchical sequence of numbers or characters. Create a WBS dictionary or other document that contains comprehensive information on each WBS component. The description, scope, accountable parties, dependencies, and other pertinent specifics of the component are all included in this data. The WBS dictionary serves as a reference for comprehending the extent and requirements of each component and complements the graphical representation of the WBS. Review and Validation: Discuss the WBS with the project team, clients, and other important individuals or groups. Ask for input, check the components, and make sure the WBS appropriately reflects the project's scope and goals. Based on the comments received, make any edits or adjustments that are required.

**Project Management Benefits of the WBS include:** Project scope is more clearly defined and divided into manageable components with the help of the WBS. It makes sure that every project deliverable is recognized and considered, lowering the possibility of scope creep and offering a starting point for scope management.

**Resource Allocation:** By dividing the project into distinct jobs or activities, the WBS makes resource allocation easier. It facilitates accurate resource allocation based on the demands of the project and aids in calculating the resources needed for each component.

**Development of the Project Schedule:** The WBS serves as the basis for creating the Project Schedule. It is possible to identify dependencies, organize work in a logical order, and create a project timeline by breaking down deliverables into smaller tasks. The WBS offers a framework for calculating the resources, materials, and labor necessary for each component, supporting cost estimation. It facilitates budget planning and control, and it makes it possible to produce precise cost projections.

**Communication and Coordination:** The WBS acts as a communication tool to ensure that project stakeholders have a common understanding. By offering a standard vocabulary and structure for talking about project components and progress, it fosters efficient communication and coordination between team members, clients, and other stakeholders. The WBS serves as the foundation for project control and monitoring. It makes it possible to follow development at the component level, giving project managers the ability to evaluate performance, spot variations, and implement the appropriate corrective measures. The Work Breakdown Structure (WBS), which divides the project scope into smaller, more manageable components, is a fundamental tool in project management. It offers a well-structured framework for organizing, scheduling, and managing project work, making it possible to manage the scope, allocate resources, build a timetable, estimate costs, communicate effectively, and manage the project. By providing a thorough understanding, coordination, and management of project activities and deliverables, the WBS is essential in guaranteeing project success.

#### **Responsibilities of the Team**

The tasks that each team member is responsible for in a project are essential to completing them successfully and attaining the project's goals. Based on their knowledge, abilities, and position within the project, each team member is given a set of duties. The following are some typical tasks team members perform on a project:

**Task Execution:** Each team member is in charge of carrying out the tasks or project activities that have been given to them. This entails comprehending the demands, carrying out the necessary tasks, keeping to schedules, and producing products of the highest caliber.

**Communication and Collaboration:** Team members must communicate clearly with each other as well as with stakeholders. They ought to contribute to conversations and decision-making by actively participating in meetings, exchanging information, giving updates on their progress, and sharing information.

**Knowledge & Expertise:** Each team member brings to the project their own knowledge, expertise, and skills. They are in charge of using their knowledge to further the project's success, offering suggestions and insights, and resolving problems that are technical or domain-specific.

**Deliverable Quality:** Each team member is responsible for producing high-caliber work. This entails making certain that the deliverables satisfy the criteria, abiding by set standards or norms, completing extensive evaluations or testing, and taking immediate action in response to any problems or flaws.

**Risk Management:** Each team member is in charge of identifying and controlling risks associated with the duties they have been given or with their areas of expertise. They should proactively identify potential risks, suggest mitigating measures, and alert the



### Vol 9, Issue 9S, September 2023

project manager or other important stakeholders to any material risks or difficulties.

**Reporting and Documentation:** Team members are required to keep complete and accurate records of their work. Progress reports, status updates, meeting minutes, technical specifications, and other projectrelated chapterwork may fall under this category. They need to make sure that stakeholders can quickly obtain complete, organized documents.

**Stakeholder Engagement:** Team members are responsible for interacting with customers, end users, and other project participants. To promote collaboration and project success, they should respond to questions or concerns raised by stakeholders, look for input, and uphold goodwill. Team members are accountable for their own professional development and learning on a continuous basis. To enhance their performance and contribute to the team's and project's overall success, they should actively look for opportunities to pick up new skills, stay current on industry trends, and put lessons acquired from earlier projects into practice.

Respect for Project limits: Team members must work within the project's time, money, and scope limits. They should effectively manage their workload, ask for help or support when necessary, and alert the project manager or other important stakeholder's right once if there are any difficulties or deviations from the plan. Team members are expected to conduct themselves ethically in both their work and interactions. This involves keeping information private, upholding intellectual property rights, acting in the project's and stakeholders' best interests, and adhering to all applicable laws, rules, and organizational policies. It's critical that each team member understands their duties and the standards that have been set for them. To maintain a common understanding and alignment of roles throughout the communication, project lifecycle, effective coordination, and collaboration between team members and with the project manager are essential.

#### CONCLUSION

Last but not least, time planning is a crucial component of project management that entails the methodical distribution of time resources to accomplish project goals within predetermined timescales. By planning project activities, coordinating resources, and facilitating effective project execution, it plays a

critical part in assuring project success. Planning your time efficiently has a number of advantages. It makes it possible for project managers to create accurate project schedules, allocate resources effectively, and spot crucial routes or dependencies that could affect the project's timing. Time planning enables better coordination and sequencing of tasks, ensuring that they are carried out in a logical manner by breaking the project down into manageable tasks. Time management also aids in reducing project risks and uncertainty. Project managers can create mitigation plans and provide buffers to accommodate unforeseen events by taking into account anticipated delays, contingencies, and resource limitations. The likelihood of a timetable slippage is reduced thanks to this proactive approach, which also promotes project completion on time. Effective communication and stakeholder management are two further benefits of time management. All project participants have a shared point of reference thanks to a clearly established project schedule, which guarantees that everyone is aware of the project's duration and important turning points. This makes it easier to collaborate, communicate, and make decisions, which improves project outcomes and stakeholder satisfaction.

#### **REFERENCES:**

- [1] A. Segerstedt, Cover-Time Planning/Takt Planning: A technique for materials requirement and production planning, *Int. J. Prod. Econ.*, 2017, doi: 10.1016/j.ijpe.2017.04.006.
- [2] Dewanto, T. D. Soehari, en M. Amin, Key factors affecting time planning on the long segment road project implementation, *Int. J. Eng. Adv. Technol.*, 2019, doi: 10.35940/ijeat.A1617.109119.
- [3] J. I. Rojas-Méndez en G. Davies, Time Pressure and Time Planning in Explaining Advertising Avoidance Behavior, J. Promot. Manag., 2017, doi: 10.1080/10496491.2017.1297972.
- [4] I. D. Tommelein, Collaborative takt time planning of non-repetitive work, 2017. doi: 10.24928/2017/0271.
- [5] M. L. Carrió-Pastor en F. R. Forteza, Time planning and evaluation in online pre-service teacher training in CLIL, *Tejuelo*. 2019. doi: 10.17398/1988-8430.30.111.
- [6] V. Dimitrova en O. Mancheva-Ali, Planning and Time Management, Int. Conf. KNOWLEDGE-BASED Organ., 2018, doi: 10.1515/kbo-2018-0045.
- [7] C. Wang, K. Wang, J. Tao, en Y. Zhou, Research



developing

# International Journal of Engineering Research in Mechanical and Civil Engineering (IJERMCE)

# Vol 9, Issue 9S, September 2023

on real-time optimal path planning model and algorithm for ship block transportation in shipyard, *J. Mar. Sci. Eng.*, 2020, doi: 10.3390/jmse8120991.

- [8] A. Frandson, K. Berghede, en I. D. Tommelein, Takt-time planning and the Last Planner, 2014.
- [9] P. Dallasega, E. Rauch, en M. Frosolini, A lean approach for real-time planning and monitoring in engineer-to-order construction projects, *Buildings*, 2018, doi: 10.3390/buildings8030038.

Proceedings of Conference on Construction Management

connecti

ISSN (Online) 2456-1290



International Journal of Engineering Research in Mechanical and Civil Engineering (IJERMCE)

Vol 9, Issue 9S, September 2023

# Expected Activity Time Period: Estimating Durations for Project Activities

Dr. Ganpathi Chandankeri

Associate Professor, Department Of Civil Engineering, Presidency University, Bangalore, India Email Id:chandankeri@presidencyuniversity.in

ABSTRACT: The term expected activity time period refers to the anticipated length of time or window of opportunity during which a specific action or event is anticipated to take place. It offers a prediction or estimate of how long the activity is expected to last. Depending on the type of activity, the length of an anticipated activity time period can vary significantly. It could be a few minutes or hours for quick jobs or events, or it could be days, weeks, months, or even years for longer-term or more complicated projects. The activity's scope, available resources, dependencies, and any potential restrictions or impediments must all be taken into account when calculating the anticipated activity time period. The time of the activity can be reasonably estimated using careful planning and estimation procedures. Understanding the anticipated activity will go. By providing an estimate of the time needed to complete various operations within a construction project, the Expected Activity Time Period plays a significant role in construction management. This chapter examines the expected activity time period's use in construction management, emphasizing the importance of this concept for project planning, scheduling, and resource allocation. It examines the main variables affecting activity duration prediction and stresses the significance of precise time projections for a project's successful completion. The chapter also looks at how dependencies and constraints influence the expected activity time period and how that affects project deadlines. The Expected Activity Time Period's significance in construction management and its effect on project success are highlighted in this chapter.

KEYWORDS: Construction, Expected, Management, Project, Time.

#### **INTRODUCTION**

The expected activity time period is a key component of the planning, scheduling, and execution of construction projects in construction management. It speaks of the estimated time frame or duration needed to finish particular project-related tasks. For projects to be successful, deadlines to be met, and resource utilization to be maximized, activity time periods must be managed effectively. The majority of the time, construction projects are intricate and require a wide range of tasks, including excavation, foundation work, structural assembly, electrical installation, plumbing, finishing, and more. To accomplish project goals, each activity has an own set of tasks, dependencies, and requirements that must be carefully planned [1], [2]. Each activity is given a timeline with projected start and end dates in the Expected Activity Time Period. It enables resource planning and allocation for project managers, contractors, and stakeholders. It also enables them to schedule subcontractors, place

material orders, and coordinate activities to create a seamless workflow. The Expected Activity Time Period also aids in identifying crucial tasks that directly affect the project timeline as a whole. These crucial tasksalso referred to as the critical pathare those that, if neglected, would cause the project's completion deadline to slip. Project managers can more effectively prioritize resources and handle potential hazards by comprehending the duration of each activity and their interdependencies [3], [4]. Time Period additionally acts as a baseline for tracking and managing project progress. Project managers can spot delays or variances and take remedial action to get the project back on track by comparing the actual time spent on each task with the anticipated time. In construction management, the project's size and complexity, the availability of resources, the state of the weather, governmental approvals, and unforeseen events like labor or material shortages can all affect the expected activity time period. For the purpose of creating a realistic and workable schedule, these



### Vol 9, Issue 9S, September 2023

aspects must be taken into account throughout the planning phase. In conclusion, a key idea in construction management that permits efficient project planning, scheduling, and control is the expected activity time period. It offers a schedule for finishing project tasks, highlights important jobs, and makes resource allocation easier.

Construction professionals may improve project efficiency, fulfill deadlines, and deliver effective results by carefully monitoring and regulating activity time periods. The Expected Activity Time Period is a crucial tool for efficient project planning and execution in project management. Project managers may make realistic timetables, distribute resources effectively, and set realistic milestones by accurately calculating the length of tasks. Project teams can establish a thorough grasp of the Expected Activity Time Period by taking into account numerous elements such as the complexity of tasks, available resources, and potential dependencies. Better decision-making and proactive risk reduction are also made possible by identifying and managing the restrictions that may have an impact on activity durations [5], [6].

Overall, a clearly defined and meticulously observed time period contributes to better overall success in construction management attempts, improved project performance, and timely completion. The phrase expected activity time period refers to the period of time or window of opportunity that is anticipated to be available for a particular action or event to occur. It provides a forecast or rough time estimate for the duration of the activity. The duration of an anticipated activity time period might vary greatly depending on the type of activity. For fast tasks or events, it might be a few minutes or hours; for longer-term or more difficult initiatives, it might be days, weeks, months, or even years. When determining the projected activity time duration, the scope of the activity, available resources, dependencies, and any potential limitations or barriers must all be taken into consideration. With appropriate planning and estimation techniques, the duration of the activity can be approximatively predicted.

Understanding the projected activity time range enables individuals or groups to allocate resources effectively, establish objectives, and manage expectations for how the activity will go. Time Period is important in construction management because it gives an estimate of how long it will take to perform various operations within a construction project. The projected activity time period's application in construction management is examined in this chapter, with a focus on the significance of this idea for project planning, scheduling, and resource allocation. It looks at the key factors that influence activity duration prediction and emphasizes the importance of accurate time estimates for a project's successful completion. The chapter also examines the relationship between dependencies and constraints and the anticipated activity time frame and project deadlines. This chapter emphasizes the importance of the Expected Activity Time Period in construction management and its impact on project success.

#### DISCUSSION

#### **Calculating the Activity Time Period**

Estimating the time needed to finish a particular activity within a construction project is part of the calculation of the activity time period. The activity time period can be determined using a variety of methodologies, including the examination of historical data, expert opinion, and mathematical methods like PERT (Program Evaluation and Review Technique) or CPM (Critical Path Method). The following is a general formula for determining the activity time period:

Task Dependencies: Identify the connections between the various tasks. Determine any previous tasks that must be done in order for the present activity to start, as well as any subsequent chores that can only begin once the current activity has ended. Determine the amount of resources needed to execute each task. This covers the people, tools, supplies, and any additional resources required for the operation [7]–[9]. Estimating Task Duration: Determine how long it will take to finish each task. This can be accomplished by analyzing previous data from comparable initiatives, talking to subject-matter experts, or running time studies. Take into account elements like task difficulty, necessary skill level, resource availability, and any outside influences that can have an impact on the task length. Breaking the action down into smaller, more doable activities is the first step. Determine each necessary step or action to complete the activity.

**PERT/CPM Analysis:** PERT or CPM methodologies can be used to calculate the activity time period more precisely. With PERT, three time scenarios are



# Vol 9, Issue 9S, September 2023

estimated: the optimistic least time required, pessimistic highest time required, and most likely most probable time required. The anticipated time for each activity is then determined using these estimates. The critical path, which is the longest chain of interdependent jobs that defines the project's overall time, is what CPM, on the other hand, concentrates on determining.

**Calculating the Activity Time Period:** After estimating the lengths of each task, you can determine the Activity Time Period by adding the lengths of each task that makes up the Activity. Take into account any interdependence between activities as well as any potential need for buffers or contingencies.

**Examine and Improvement:** It's crucial to examine and improve your calculations, taking into account any comments or suggestions from project stakeholders, subject matter experts, or seasoned team members. To make sure the estimates are reasonable and in line with the project's goals and limits, make the necessary adjustments. You may determine the activity time period for each activity in your construction project by following these steps and employing the proper estimation techniques. As the project moves on, it is critical to periodically evaluate and update these calculations, taking into account any modifications or unanticipated events that may have an impact on the activity durations.

#### **Time Schedule Preparation**

A crucial part of construction project management is time schedule preparation, which entails developing a detailed plan and timeframe for carrying out different project operations. It facilitates efficient resource management, guarantees work completion on schedule, and aids in project risk management. The following are the essential phases in creating a time schedule: Clearly define the project scope, including its goals, deliverables, and the particular tasks that must be carried out, to start. The basis for constructing the time schedule will be this.

**Identify Activities:** Divide the project into more manageable tasks or activities. Determine the particular parts or work packages needed to finish the project successfully. Make sure the tasks are SMARTspecific, measurable, achievable, relevant, and time-limited. Establish the logical order and connections between the indicated activities by sequencing them. Determine which tasks can begin simultaneously or after a specific activity successor

tasks and which must be finished before others can predecessor tasks. This process promotes effective resource use and the establishment of the work flow. Calculate Activity Times: Determine how long it will take to perform each activity. This can be accomplished utilizing historical information, professional opinion, reference materials, industry standards, or prior knowledge. Take into account elements like task difficulty, resources at your disposal, skill levels, and any potential hazards or uncertainties. Creating the Network Diagram Make a network diagram, commonly referred to as a precedence diagram or a project schedule network diagram. Using nodes which represent the various activities and arrows which show the logical connections between the various activities, this graphical depiction demonstrates the order and dependencies of various activities. The network diagram aids in identifying essential paths and potential bottlenecks while also aiding in the visualization of the project's flow.

Find the Critical Route: The critical route, which is the longest chain of related tasks that determines the minimum project length, should be located. To make sure the project stays on time, activities on the critical route, which have no float or slack, must be continuously monitored. The entire project completion date will be directly impacted by any critical path activity delays. Determine the resources needed for each activity, including staff, tools, supplies, and outside contractors. Make sure resources are distributed as efficiently as possible and take into account any restrictions or limitations that can affect their availability.

**Establish Milestones:** In the project timeline, specify significant milestones or checkpoints. Milestones are important accomplishments or deliverables that act as indicators of progress. They give a sense of success and aid in monitoring the entire project's progress.

**Gantt Chart Creation:** Create a Gantt chart, which is a diagram that shows how the project will be completed. The project timetable, activities, milestones, and their corresponding durations are shown on the Gantt chart. It gives a clear picture of the project's status and aids in distributing the schedule to stakeholders. As the project develops, periodically review and make adjustments to the timetable. Consider any adjustments, unforeseen events, or fresh information that might affect the schedule. Adjust as necessary, then inform the project team of the



### Vol 9, Issue 9S, September 2023

revisions. Construction project managers can efficiently create a time schedule that guarantees effective execution, on-time completion, and successful delivery of the project by following these procedures. It acts as a road map for all parties involved, directing them to reach project objectives within the allotted timeframe.

#### **Gantt Chart**

A Gantt chart is a well-liked project management tool that graphically displays the schedule and timeline of project-related activities. The tasks, their durations, and their interdependencies are all graphically shown. In construction management, Gantt charts are frequently used to plan, schedule, and monitor project progress. The following are the main features and advantages of a Gantt chart:

List of Required Tasks: The Gantt chart often begins with a list of required tasks or activities. In the chart, each task is represented by a distinct row or bar. Project timeline is represented by the horizontal axis of the Gantt chart and is typically shown in days, weeks, or months. It gives a precise picture of the project's timeline and key milestones. Horizontal bars serve as the visual representation of each task in the Gantt chart. The task's duration is indicated by the length of the bar. The bars are placed along the timeline to show the beginning and end times of each task.

**Dependencies:** Gantt charts also show how tasks are related to one another. The logical relationships between activities are depicted with arrows or lines, indicating which tasks must be finished before others may start. Milestones are noteworthy occurrences or important project deliverables. On the Gantt chart, they are shown as diamond-shaped symbols. The accomplishment of significant project phases is tracked by milestones, which act as checkpoints for project progress.

#### **Gantt Chart Advantages**

Gantt charts offer a visual depiction of the project plan, making it simpler for stakeholders to comprehend and discuss the timeframe. It assists project teams in visualizing the order of tasks, their lengths, and their connections. Gantt charts help project managers schedule tasks efficiently by highlighting dependencies and guaranteeing a logical flow of events. Project teams can effectively allocate resources and sequence tasks by viewing the timetable. **Resource Management:** Gantt charts offer a clear perspective of work durations and resource requirements, which aids in managing project resources. By allocating resources in accordance with work schedules, project managers can prevent conflicts or overloading of certain resources. Gantt charts emphasize the critical path, the longest chain of interdependent tasks that establishes the minimum project time. Project managers can concentrate on tasks that have a direct impact on the project timeline and make educated decisions to reduce delays by knowing the critical path.

Monitoring Progress: Gantt charts make it easier to monitor project progress by contrasting the actual development with the anticipated timeline. Teams working on a project can mark milestones, update the chart with tasks that have been accomplished, and visually monitor any changes from the original plan. Collaboration and Communication: Gantt charts are an effective tool for project teams and stakeholders to quickly grasp the project timeline. Because team members can efficiently coordinate their work, discover job dependencies, and synchronize their efforts, it encourages teamwork. Gantt charts offer a visual framework for project management that makes it possible to plan, schedule, and track operations within construction projects efficiently. They raise the likelihood that the project will be completed successfully and on schedule by streamlining project execution, improving communication, and other factors.

#### Arrow Diagram Method (ADM)

The Activity-on-Arrow (AOA) network diagram, sometimes referred to as the Arrow Diagram Method (ADM), is a project management method for representing activities, their relationships, and the critical path inside a project. The Critical Path Method (CPM) and the ADM are frequently combined to plan, schedule, and evaluate project activities. An overview of the Arrow Diagram Method is provided below:

### Arrow Diagram Method Components

Nodes are events or project milestones that are represented by nodes. In the diagram, they are represented by circles or rectangles and show the beginning or end of an activity. Arrows denote tasks or activities that are part of the project. They link the nodes and represent the orderly progression of events. The name of the activity and its duration are written on the arrows. Every action in the ADM has a duration, which is the amount of time needed to perform the



# Vol 9, Issue 9S, September 2023

task. Usually, the duration is shown on or next to the arrow designating the activity. The ADM emphasizes the interdependence of the many operations. The tasks are connected by arrows that highlight which ones must be finished before others can begin. Dependencies may be finish-to-start (FS), start-to-start (SS), finish-to-finish (FF), or start-to-finish (SF) in nature.

**Dummy Activities:** In some circumstances, dependencies that don't actually need to be completed but are required to effectively depict the logical linkages between tasks are represented by dummy activities.

#### Advantages of the Arrow Diagram Approach

**Visualization:** The ADM shows the project's activities, dependencies, and critical path visually. It makes it simpler for project teams and stakeholders to comprehend the flow and complexity of the project by assisting with task sequencing and interdependencies. Project managers can locate the critical paththe longest chain of interdependent operations that establishes the bare minimum project durationby evaluating the Arrow Diagram Method. The critical path aids in resource concentration, risk management, and on-time project completion.

**Resource Allocation:** By clearly displaying the dependencies and durations of activities, the ADM aids in resource allocation. Based on the lengths of the activities, project managers can decide which resources are available and where they should be allocated, guaranteeing effective use of people, tools, and resources. Project tracking is made possible by the ADM, who also monitors project progress. The diagram can be updated to reflect real progress as tasks are performed, allowing project teams to identify any deviations from the original timetable and make the required adjustments.

Scenario Analysis: Project managers can do what-if scenario analysis using the ADM. Project managers can simulate different scenarios and evaluate the potential effects on the project timeline and critical path by modifying activity durations or adding/removing dependents. The Arrow Diagram Method, which provides a clear and straightforward visual representation of project activities and their dependencies, is a useful tool in project management. It helps project teams effectively plan, schedule, and manage project activities so that projects are completed on time and within budget.

#### Precedence Diagram Method (PDM)

A project management method called the Precedence Diagram Method (PDM) is used to graphically represent activities and their dependencies. The PDM is frequently used in project planning, scheduling, and analysis. It is also known as the Activity-on-Node (AON) network diagram. An overview of the precedence diagram approach is given below:

# What Makes the Precedence Diagram Method Work

Nodes or Events: In the PDM, nodes stand in for project-related milestones or events. They represent the beginning or end of an activity and are portrayed as rectangles or circles. Arrows or Activities: In the PDM, arrows stand in for project-related tasks or activities. They link the nodes and represent the orderly progression of events. The name of the activity and its duration are written on the arrows. Each activity in the PDM has a duration that corresponds to the amount of time needed to perform the task. Usually, the duration is shown on or next to the arrow designating the activity. Dependencies are highlighted by the PDM as being important. The tasks are connected by arrows that highlight which ones must be finished before others can begin. Dependencies may be finish-to-start (FS), start-to-start (SS), finishto-finish (FF), or start-to-finish (SF) in nature.

#### Precedence Diagram Method Advantages

**Visualization:** The project's activities, their flow, and their dependencies are represented visually by the PDM. For project teams and stakeholders, it provides a clear and succinct summary of the project's flow, making it simpler for them to understand the connections between tasks.

Analysis of Dependencies: Project managers can locate the crucial dependencies between activities by examining the PDM. Understanding the dependencies helps in scheduling and coordinating tasks effectively, ensuring that activities are completed in the correct order. Using the PDM, project managers can locate the critical route, the longest chain of interdependent operations that establishes the minimum project time. The critical path aids in resource concentration, risk management, and on-time project completion.

**Resource Allocation:** The PDM offers insights into the dependencies and durations of activities, which aid in resource allocation. Based on the lengths of the activities, project managers can decide which



# Vol 9, Issue 9S, September 2023

resources are available and where they should be allocated, guaranteeing effective use of people, tools, and resources. Project tracking and progress monitoring are made possible by the PDM. The diagram can be updated to reflect real progress as tasks are performed, allowing project teams to identify any deviations from the original timetable and make the required adjustments.

Scenario Analysis: Project managers can do what-if scenario analysis using the PDM. Project managers can simulate different scenarios and evaluate the potential effects on the project timeline and critical path bv modifying activity durations or adding/removing dependents. The Precedence Diagram Method, which provides a visual representation of project activities and their dependencies, is a useful tool in project management. It helps project teams effectively plan, schedule, and manage project activities so that projects are completed on time and within budget.

# **Program Evaluation and Revie w Technique** (PERT)

Using the Program Evaluation and Review Technique (PERT), complicated projects with ambiguous activity durations can be analyzed and planned. PERT helps determine the key route and project completion date by using a probabilistic approach to estimate activity durations. An outline of the Program Evaluation and Review Technique (PERT) is provided below:

#### PERT's Main Components

Activity Identification: The first stage in PERT is to recognize and define each of the distinct tasks or activities needed to finish the project. Every task needs to be SMARTspecific, measurable, achievable, relevant, and time-bound. Determine the logical order and connections between activities by doing an activity sequencing. Determine which tasks can run concurrently or after a specific activity successor tasks and which ones must be finished before others can begin predecessor tasks.

**Time Estimation:** PERT employs a probabilistic method as opposed to conventional project management methodologies, which use a single-point estimate for activity durations. It entails evaluating three possible outcomes for each activity: the most likely, the most pessimistic, and the optimistic least time required. **Calculation of Expected Time:** A weighted average formula is used to determine the expected time for each action based on the optimistic, pessimistic, and most likely predictions. Usually, the equation is (optimistic + 4 \* most likely + pessimistic)

**Network Diagram:** The project activities, their order, and their dependencies are depicted visually in the PERT network diagram. The dependencies are represented by arrows, whereas the activities are represented by nodes. Usually, the estimated times for each task are shown on or close to the arrows.

#### CONCLUSION

The Expected Activity Time Period is a key instrument in construction management for efficient project planning and execution. Project managers may make realistic timetables, distribute resources effectively, and set realistic milestones by accurately calculating the length of tasks. Project teams can establish a thorough grasp of the Expected Activity Time Period by taking into account numerous elements such as the complexity of tasks, available resources, and potential dependencies. Better decision-making and proactive risk reduction are also made possible by identifying and managing the restrictions that may have an impact on activity durations. Overall, a clearly defined and meticulously observed Expected Activity Time Period contributes to better overall success in construction management attempts, improved project performance, and timely completion.

#### **REFERENCES:**

- [1] A. P. Yunus, Y. Masago, en Y. Hijioka, COVID-19 and surface water quality: Improved lake water quality during the lockdown, *Sci. Total Environ.*, 2020, doi: 10.1016/j.scitotenv.2020.139012.
- [2] F. A. Savoie, R. Hamel, A. Lacroix, F. Thénault, K. Whittingstall, en P. M. Bernier, Luring the motor system: Impact of performance-contingent incentives on pre-movement beta-band activity and motor performance, J. Neurosci., 2019, doi: 10.1523/JNEUROSCI.1887-18.2019.
- [3] C. Mcclellan, M. M. Ali, R. Mutter, L. Kroutil, en J. Landwehr, Using social media to monitor mental health discussions-evidence from Twitter, J. Am. Med. Informatics Assoc., 2017, doi: 10.1093/jamia/ocw133.
- [4] G. Rohenkohl en A. C. Nobre, Alpha oscillations related to anticipatory attention follow temporal expectations, J. Neurosci., 2011, doi:



leveloping

# International Journal of Engineering Research in Mechanical and Civil Engineering (IJERMCE)

### Vol 9, Issue 9S, September 2023

#### 10.1523/JNEUROSCI.3387-11.2011.

- [5] L. Klompstra, A. W. Ekdahl, B. Krevers, A. Milberg, en J. Eckerblad, Factors related to healthrelated quality of life in older people with multimorbidity and high health care consumption over a two-year period, *BMC Geriatr.*, 2019, doi: 10.1186/s12877-019-1194-z.
- [6] B. Silver, X. He, S. R. Arnold, en D. V. Spracklen, The impact of COVID-19 control measures on air quality in China, *Environ. Res. Lett.*, 2020, doi: 10.1088/1748-9326/aba3a2.
- [7] Z. M. Nofal, M. I. El-Zahar, en S. S. Abd El-Karim, Novel coumarin derivatives with expected biological activity, *Molecules*, 2000, doi: 10.3390/50200099.
- [8] T. Chordia, A. Subrahmanyam, en V. R. Anshuman, Trading activity and expected stock returns, *J. financ. econ.*, 2001, doi: 10.1016/S0304-405X(00)00080-5.
- [9] T. Chordia, S. W. Huh, en A. Subrahmanyam, The cross-section of expected trading activity, *Rev. Financ. Stud.*, 2007, doi: 10.1093/rfs/hhl014.

Vol 9, Issue 9S, September 2023

# Resource Management: Optimizing Allocation and Utilization

Mr. Narayana Gopalakrishnan

Assistant Professor, Department Of Civil Engineering, Presidency University, Bangalore, India Email Id:gopalakrishnan@presidencyuniversity.in

ABSTRACT: A crucial component of project management is resource management, which entails efficiently planning, allocating, and utilizing resources to accomplish project goals. It includes a variety of resources, including people, tools, supplies, and money. The key components of maximizing resource allocation and use over the course of a project are summed up in the resource management chapter. It emphasizes how crucial resource planning, tracking, and coordination are to the smooth execution of projects and their successful completion. Techniques for resource identification, estimate, acquisition, scheduling, and optimization may be covered in the chapter. It also underlines how crucial it is to strike a balance between resource capacity, availability, and requirements in order to prevent bottlenecks, delays, and cost overruns. By ensuring that the appropriate resources are available in the appropriate amounts at the appropriate times, effective resource management supports increased productivity, risk mitigation, and stakeholder satisfaction.

KEYWORDS: Functional, Organizational, Project, Resources, Structure.

#### **INTRODUCTION**

Resource management, which involves effectively planning, allocating, and utilizing resources to achieve project goals, is an essential part of project management. It consists of a range of resources, such as personnel, equipment, materials, and cash. The resource management chapter encapsulates the essential elements of maximizing resource allocation and utilization across a project. It highlights how important resource planning, tracking, and collaboration are to the successful execution of projects. The chapter may cover methods for resource identification, estimation, acquisition, scheduling, and optimization. Additionally, it emphasizes how vital it is to balance resource availability, capacity, and needs in order to avoid bottlenecks, delays, and cost overruns. Effective resource management supports greater productivity, risk mitigation, and stakeholder satisfaction by ensuring that the necessary resources are available in the appropriate amounts at the appropriate times [1], [2].

A key component of project management is resource management, which entails efficiently planning, allocating, and utilizing the resources required to carry out the project's goals. Resources for completing project operations can include people, tools, supplies, money, and other assets. Effective resource management is essential for raising productivity, cutting costs, and guaranteeing the success of projects. It involves a number of procedures, including resource estimation, acquisition, allocation, monitoring, and optimization. Project managers examine the project's resource needs in resource management and create plans to acquire and distribute resources in the most effective and economical way possible. To increase efficiency and reduce delays, they try to match the appropriate resources with the appropriate tasks at the appropriate time.

#### **Process for Managing Resources**

Resource Identification: Determining the types and quantities of resources required for the project is the first stage in resource management. In order to identify the precise resources needed, it is necessary to evaluate the project's scope, requirements, and objectives. Project managers estimate the quantity and duration of each resource required for specific project tasks once they have identified the resources. This involves evaluating the quantity of workers, equipment requirements, material needs, and budgetary resources.

**Resource Acquisition:** Project managers create a plan to obtain the required resources after estimating the resource requirements. This could entail hiring or training staff, purchasing tools and supplies, or



# (IJERMCE) Vol 9, Issue 9S, September 2023

securing funding or budgeting to secure financial resources.

**Resource Allocation:** Project managers assign resources to particular project activities after they have been acquired. To make sure that resources are distributed effectively and that tasks can be carried out as planned, they take into account variables including resource availability, skill sets, dependencies, and priorities. Resource tracking and monitoring are ongoing tasks for project managers throughout the duration of a project. They make necessary adjustments based on a comparison of actual resource usage and planned allocations. This assists in locating any resource limitations, bottlenecks, or timetable deviations.

**Resource Optimization:** By making sure that resources are used effectively and avoiding both overallocation and underutilization, project managers aim to maximize resource utilization. They might reassign resources in response to shifting project requirements, settle disputes or solve problems, and make modifications to raise resource productivity as a whole [2], [3].

#### **Resource Management Advantages**

**Increased Efficiency:** Good resource management promotes effective resource utilization, prevents shortages or surpluses, and reduces waste. It guarantees that resources are accessible when required, cutting down on downtime and increasing production. Timely project delivery is made possible by effective resource planning and allocation, which help project teams finish tasks within the allotted time. Projects can fulfill deadlines and produce outcomes on time by having the appropriate resources available at the appropriate time.

**Cost Control:** By maximizing resource consumption and reducing needless costs, resource management improves cost control. It aids in precisely defining resource needs, avoiding overinvestment in pointless resources, and cutting project costs. Resource management aids in the identification and management of risks related to resource availability, talent gaps, or external dependencies. Project teams can reduce hiccups and guarantee more efficient project execution by proactively addressing these risks.

**Effective Communication and Collaboration:** Resource management helps project team members and stakeholders communicate and collaborate effectively. Plans for the allocation and use of

resources that are clear allow for greater coordination, less disagreements, and improved teamwork. In conclusion, resource management is essential to the success of projects because it guarantees that the required resources are efficiently planned, allotted, and used. Project managers can increase productivity, accomplish project goals, keep costs under control, and complete projects on schedule through optimizing resource use. The efficiency of a project as a whole is increased through effective resource management, which also helps a project to be completed successfully. A crucial component of project management is resource management, which entails efficiently planning, allocating, and utilizing resources to accomplish project goals. It includes a variety of resources, including people, tools, supplies, and money. The key components of maximizing resource allocation and use over the course of a project are summed up in the resource management chapter. It emphasizes how crucial resource planning, tracking, and coordination are to the smooth execution of projects and their successful completion. Techniques for resource identification, estimate, acquisition, scheduling, and optimization may be covered in the chapter. It also underlines how crucial it is to strike a balance between resource capacity, availability, and requirements in order to prevent bottlenecks, delays, and cost overruns. By ensuring that the appropriate resources are available in the appropriate amounts at the appropriate times, effective resource management supports increased productivity, risk mitigation, and stakeholder satisfaction [4], [5].

**ISSN (Online) 2456-1290** 

#### DISCUSSION

### **Project Organization**

The structure and configuration of the people and teams working on a project are referred to as project organization. In order to ensure that resources are effectively allocated and coordinated to accomplish project objectives, it outlines the roles, responsibilities, and reporting connections within the project team. Throughout the course of the project, the project organization creates the foundation for efficient decision-making, communication, and collaboration.

#### **Important Project Organizational Elements**

**Project Manager:** The project manager is in charge of leading, organizing, and carrying out the entire project. They manage stakeholders, supervise the



# Vol 9, Issue 9S, September 2023

project team, make important decisions, and guarantee the project's success within set parameters.

**Project Team:** The project team is made up of people who provide their knowledge and skills to particular project activities. Team members may originate from different organizational functional areas or departments or they may be outside resources like consultants or contractors.

**Tasks and Responsibilities:** The project structure clearly outlines each team member's tasks and responsibilities. To maintain clarity and accountability within the team, this includes specifying precise duties, deliverables, and accountability requirements.

**Reporting Structure:** The project organization creates the channels of communication and the reporting connections within the project team. It establishes who reports to whom, promotes information exchange, and guarantees efficient coordination and collaboration. Stakeholders in a project are people or organizations that are interested in or impacted by it. The project organization locates and interacts with stakeholders while taking into account their requirements, expectations, and potential impact on the project's results.

**Project Governance:** Within the project organization, project governance outlines the decision-making procedures, power structures, and control systems. It guarantees rapid decision-making, risk management, and project goals that are in line with company objectives [6], [7].

**Project Support Functions:** In addition to the primary project team, an organization may also incorporate support roles like project coordinators, support personnel, or subject matter experts. The success of the project is influenced by these support activities that offer expert assistance.

#### Benefits of Successful Project Management

**Clear Communication:** A well-defined project organization makes it easier to have open lines of communication, ensuring that team members, stakeholders, and project managers can successfully share information. This facilitates successful teamwork and helps everyone stay focused on the project's objectives.

**Effective Resource Allocation:** A well-organized project makes it possible to allocate resources effectively by determining the capacities, knowledge, and abilities required for each project activity. It aids

in minimizing resource conflicts and maximizing resource usage.

**Role Clarity and Accountability:** Each team member is aware of their allocated duties, deliverables, and areas of responsibility thanks to clearly defined roles and responsibilities within the project organization. This encourages accountability and eliminates uncertainty. Project organization offers a framework for decision-making processes, enabling prompt and well-informed decisions. It specifies who has the right to make decisions and gives team members the freedom to do so within the parameters of their assigned responsibilities.

Risk Management: By identifying potential risks, designating risk owners, and developing procedures for risk mitigation and contingency planning, a wellstructured project organization makes it easier to manage risks effectively Project managers may track performance, spot discrepancies, and take corrective action when necessary with the help of effective project organization processes, which also improve project control. In conclusion, effective project organization is crucial to the completion of projects. It outlines the project team's organizational structure, job descriptions, and reporting arrangements. Project organization improves project coordination, collaboration, and overall project success by establishing clear communication channels, appropriate resource allocation, and effective decision-making processes [7], [8].

#### **Types of Organization**

Various organizational structure types are frequently used in project management and business. The advantages and considerations of each kind vary, and the choice of organizational structure is influenced by things like project complexity, goals, size, and industry. Some of the most typical forms of organizational structures are listed below: Employees in functional organizations are divided into groups according to their functional specialties, such as marketing, finance, operations, or engineering. People work autonomously for their respective department heads in each department or functional area. Large firms frequently have this type of organizational structure, which encourages specialization, distinct career pathways, and effective resource management within each department.

**Project-Based Organization:** Teams are formed expressly for each project in a project-based



# Vol 9, Issue 9S, September 2023

organization. These cross-functional teams bring together members from several departments or fields of expertise to work on a project. After the project is over, team members could go on to other endeavors. This organizational structure enables adaptability, effective communication, and committed project concentration. Project-based structures are combined with components of functional structures in the matrix organization. Employees in a matrix organization have two reporting lines. They are accountable to a project manager who directs their project-specific activities as well as a functional manager who oversees their technical work. This organizational style encourages efficient collaboration, resource sharing, and specialization while keeping the project objectives in mind.

**Divisional Organization:** Businesses with many product lines, services, or geographical regions sometimes employ a divisional organizational structure. With this organizational structure, the company is split up into independent divisions, each of which is in charge of a certain product or market niche. Each division functions as a distinct organization with its own functional areas, such as operations, finance, and marketing. Decentralized decision-making, rapid reaction to market demands, and divisional specialization are all made possible by this organizational structure.

Organization Based On Teams: In a structure based on teams, teams serve as the structural core. Selfmanaged teams in the organization are in charge of particular tasks or projects. To accomplish organizational goals, the teams collaborate and exercise decision-making authority. This organizational structure encourages teamwork, employee empowerment, and a sense of responsibility. A network organization is a decentralized, adaptable structure that focuses on strategic partnerships, alliances, and outsourcing. Instead of having a formal hierarchy, the company collaborates with outside organizations to carry out particular tasks or projects. This framework enables flexibility, easy access to specialist knowledge, and resource scalability. It's vital to remember that organizations can combine these structures or modify them to fit their particular requirements. The type of projects, industry dynamics, company culture, and strategic goals are only a few of the variables that influence the choice of organizational structure. When choosing the best organizational strategy for their projects, project

managers should carefully analyze the advantages and disadvantages of each structure.

#### Project Organization as Part of the Company

The manner that projects are structured, handled, and integrated into the larger organizational framework is referred to as project organization within the context of the company. It entails defining the responsibilities, relationships, and interactions between project teams and other corporate functional divisions. A company's project structure has an impact on how projects are carried out, how resources are distributed, and how project outputs are matched with the firm's overarching strategic objectives. The following are some crucial elements of project management within the company. The company's centralized Project Management Office (PMO) is in charge of guiding and assisting project management procedures. For the organization as a whole, it offers guidelines, standards, tools, and procedures to assure consistency and effectiveness in project execution. Project selection, prioritization, and resource allocation may also be handled by the PMO.

Within an organization, project governance refers to the processes, rules, and regulations that direct how projects are carried out. Establishing authority levels. authorizing project initiatives, establishing project performance standards, and monitoring compliance with organizational norms and rules are all included in this process. Projects frequently call for cooperation and integration with a number of functional units or corporate departments. Project teams and these functional units have established channels of communication and coordination thanks to the project organization. It makes sure that resources and knowledge from all departments of the business are used wisely to promote project success. Information flow between project teams, project managers, functional managers, and higher-level executives is governed by the project organization, which also establishes who reports to whom and how. Within the organization, effective communication, teamwork, and decision-making are made possible by a clearly defined reporting structure.

When distributing resources for projects, the project organization is essential. It entails determining the necessary resources, negotiating resource availability with functional managers, and ensuring that project teams have access to the required staff, tools, and materials. To reduce conflicts and guarantee that



# Vol 9, Issue 9S, September 2023

initiatives receive the necessary assistance from functional units, resources are allocated in a balanced manner. Knowledge Sharing and Lessons Learned. The project management team supports knowledge exchange and the documentation of lessons discovered during earlier initiatives. Project teams are encouraged to record best practices, triumphs, and areas for development. Through information exchange, organizations can learn continuously, perform better on projects, and advance through time.

The project organization makes sure that project results are in line with the strategic objectives of the business. The vision, mission, and overarching strategic direction of the organization are supported through the selection, prioritization, and execution of projects. The project organization assists in reviewing project ideas, determining how well they align with strategic goals, and ensuring that resources are directed to initiatives that will be most beneficial to the business. Project managers can promote optimal resource use, encourage collaboration between project teams and other functional units, and align projects with organizational goals by building an efficient project structure inside the company. The company's capacity to carry out projects successfully, achieve intended results, and adjust to changing business needs is improved by having a clearly defined project organization.

#### **Independent Project Organization**

An independent body or structure that is created specifically for the administration and execution of a given project is referred to as an independent project organization. Large-scale, complex, or long-term projects that need for devoted resources, concentrated attention, and specialized knowledge frequently adopt this style of project organization. With its own project management team, resources, and governance, the independent project organization can operate independently of the current corporate structure. The following are crucial components of autonomous project management:

**Project Management Team:** The autonomous project organization has a team of individuals who are solely responsible for project management, including coordinators, managers, and other essential positions. These people are in charge of the project's planning, carrying it out, and controlling it to make sure it is completed successfully and within the set parameters of time, money, and scope.

**Resource Management:** The autonomous project organization is in charge of allocating and overseeing the management of resources expressly for the project. This entails allocating staff, acquiring tools and supplies, and obtaining the required funds. The organization has control over how its resources are distributed, which enables efficient project resource coordination and optimization.

**Project Governance:** The independent project organization sets up its own decision-making procedures and governance framework. To ensure successful project management, risk minimization, and adherence to relevant legislation, it establishes project-specific policies, processes, and guidelines. Clear roles, duties, and authority levels are provided by the governance framework for project decision-making.

**Integration with External Stakeholders:** The independent project organization engages in communication and collaboration with external stakeholders, including customers, vendors, contractors, and regulatory bodies. In order to align project goals and expectations with those of outside partners, it creates channels for communication and coordination.

**Financial Management:** The independent project organization is in charge of overseeing the finances and budget for the project. It manages financial control, compiles project-specific financial reports, and keeps track of project expenditures. This makes it possible to accurately track project expenses and financial results.

**Communication and Reporting:** The autonomous project organization sets up communication and reporting channels to give project updates, progress reports, and other pertinent information to stakeholders on both the internal and external levels. It guarantees transparent project-related communication and efficient communication routes.

**Project Closure:** After the project is over, the independent project organization helps with the closure process. This include carrying out project reviews, gathering knowledge gained, preserving project records, and transferring project deliverables to pertinent parties.

#### **Perks of Independent Project Management**

Focus and Competence: The independent project organizations committed focus enables it to deliver the project specialized expertise and attention. This encourages effectiveness in decision-making,



# Vol 9, Issue 9S, September 2023

efficiency, and thorough project management techniques.

**Flexibility and Agility:** An independent project organization offers agility in adjusting to the needs and dynamics of a given project. It enables prompt decision-making, resource redistribution, and appropriate modifications to project needs. Accountability for project results is clearly established when there is a separate project organization. The organization's project management team directly assumes responsibility for the project's success, establishing clear lines of accountability.

**Risk Management:** The independent project organization can concentrate on locating, controlling, and reducing project risks. To reduce potential project disruptions, it enables specialized risk assessment, risk response planning, and risk monitoring.

**Improved Project Performance:** The independent project organization increases the likelihood of project success with its committed resources and project management know-how. It encourages prompt delivery of project objectives as well as excellent execution, control, and management. Independent project organization has many benefits, but it also has drawbacks, including the need to build up a distinct project management structure, additional expenses, and potential difficulties in coordinating with the current organizational structure. The choice to create a separate project organization should be based on the particular requirements, degree of difficulty, and strategic significance of the project.

#### **Matrix Organization**

The hybrid organizational structure known as a matrix organization contains aspects of both functional and project-based structures. Employees in a matrix structure are subordinated to both a functional manager, who is in charge of their technical work, and a project manager, who is in charge of their projectspecific duties. A flexible and dynamic work environment that supports both functional excellence and project execution is made possible by the dual reporting structure. The following are the main traits and advantages of a matrix organization: The traits of a matrix organization are as follows:

**Dual Reporting:** In a matrix organization, employees are subject to both a functional manager's and a project manager's authority. While the project manager is in charge of project planning, execution, and coordination, the functional manager is in charge of technical direction, skill development, and career advancement.

**Project Teams:** Members of diverse functional divisions or units are brought together to form project teams. These cross-functional teams work together to complete project deliverables and goals. While collaborating on duties related to the project, team members bring their respective functional knowledge to the endeavor. Employees in matrix organizations continue to specialize in and have competence in their respective functional areas. While working on projects, they continue to contribute to their respective functional areas. This enables the effective use of specialist knowledge and abilities across many projects.

**Project-Based Structure:** In a matrix organization, projects serve as the main sources of work motivation. Projects are started, carried out, and finished on schedule and on budget. A dedicated project manager is in charge of overseeing resources, organizing tasks, and making sure projects are successful.

**Clear Project Goals:** In a matrix organization, projects have clearly defined deliverables, goals, and objectives. In order to define milestones, allocate resources, and track advancement toward project objectives, project managers collaborate closely with project teams.

#### **Matrix Organization Advantages**

**Effective Resource Utilization:** A matrix structure enables efficient resource use. Depending on their expertise and availability, employees can be spread over several projects. Better resource management, less downtime, and more production result from this.

**Increased Collaboration and Communication:** Matrix organizations encourage effective collaboration and communication between project teams and functional departments. It is possible to effectively share information, solve problems, and make decisions thanks to the establishment of clear communication and coordination channels.

**Flexibility and Adaptability:** The organization is able to respond swiftly to shifting project requirements and market dynamics thanks to the matrix structure. Projects can be flexible and responsive to requirements by reallocating resources as needed or adding new ones.

**Cross-Functional Learning and Development:** By cooperating with experts from many functional fields, employees in a matrix organization have the chance to



### Vol 9, Issue 9S, September 2023

increase their knowledge and skill set. This encourages career advancement, cross-functional learning, and a better grasp of the organization as a whole.

**Balanced Priorities:** In a matrix organization, project objectives and functional goals are both given weight. The dual reporting structure creates a balance between project success and functional excellence, assisting the business in achieving its strategic goals.

**Better Project Control:** The activities and resources of projects are better controlled by matrix organizations. Due to their direct control over projectrelated choices, project managers may efficiently coordinate, monitor, and regulate the development of their projects.

Even though matrix organizations have many advantages, they can also provide difficulties, including more complex reporting connections, potential disputes between functional and project managers, and the requirement for excellent communication and teamwork abilities. Clear roles, duties, and communication protocols, supporting leadership, and a culture that values cooperation and teamwork are all necessary for the successful adoption of a matrix structure.

#### CONCLUSION

In conclusion, effective resource management is a key element of project management. To accomplish project goals, it entails efficiently planning, allocating, and utilizing resources. Project managers may maximize productivity, cut costs, and guarantee project success by putting good resource management methods into effect. Identification of resource needs, estimation of resource availability and usage, and efficient resource allocation include resource management. Additionally, it requires keeping an eye on and tracking resource usage, adjusting as necessary, and improving resource utilization over the course of the project lifecycle. Effective resource management has many advantages. By ensuring resources are used wisely and preventing shortages or overages, it increases efficiency. The timely delivery of projects is made possible by effective resource planning, allocation, and coordination. By maximizing resource consumption and reducing wasteful expenditures. efficient resource management also helps to keep costs under control. Additionally, by recognizing and managing risks related to resource availability, talent

gaps, or external dependencies, resource management plays a critical role in risk reduction. Between project team members and stakeholders, it encourages effective communication and collaboration, fostering teamwork and coordinating efforts for project success. Project managers can make sure that resources are distributed in a way that maximizes their impact on project outcomes by coordinating resource management with organizational objectives and project goals. Projects can be completed effectively, on schedule, and under budget if the right resource management procedures are in place.

#### **REFERENCES:**

- S. Strohmeier, Digital human resource management: A conceptual clarification, *Ger. J. Hum. Resour. Manag.*, 2020, doi: 10.1177/2397002220921131.
- [2] W. Huo, X. Li, M. Zheng, Y. Liu, en J. Yan, Commitment to human resource management of the top management team for green creativity, *Sustain.*, 2020, doi: 10.3390/su12031008.
- [3] M. F. Ahammad, K. W. Glaister, en E. Gomes, Strategic agility and human resource management, *Hum. Resour. Manag. Rev.*, 2020, doi: 10.1016/j.hrmr.2019.100700.
- [4] V. Geissen *et al.*, Emerging pollutants in the environment: A challenge for water resource management, *Int. Soil Water Conserv. Res.*, 2015, doi: 10.1016/j.iswcr.2015.03.002.
- [5] E. Bombiak, Green human resource managementthe latest trend or strategic necessity?, *Entrep. Sustain. Issues*, 2019, doi: 10.9770/jesi.2019.6.4(7).
- [6] C. Boon, D. N. Den Hartog, en D. P. Lepak, A Systematic Review of Human Resource Management Systems and Their Measurement, J. Manage., 2019, doi: 10.1177/0149206318818718.
- [7] S. R. Weiskopf *et al.*, Climate change effects on biodiversity, ecosystems, ecosystem services, and natural resource management in the United States, *Science of the Total Environment.* 2020. doi: 10.1016/j.scitotenv.2020.137782.
- [8] H. Xu, P. V. Klaine, O. Onireti, B. Cao, M. Imran, en L. Zhang, Blockchain-enabled resource management and sharing for 6G communications, *Digit. Commun. Networks*, 2020, doi: 10.1016/j.dcan.2020.06.002.



Vol 9, Issue 9S, September 2023

# Basics Features of Selecting the Best Organization

Dr. Jagdish Godihal

Professor, Department Of Civil Engineering, Presidency University, Bangalore, India Email Id:drjagdishgodihal@presidencyuniversity.in

ABSTRACT: The process of selecting the best organizational structure for a particular project or effort is referred to as selecting the best organization. This entails comparing several organizational options based on the size, industry, project complexity, and goals of the business. In order to maximize project execution, resource allocation, communication, and overall project success, the organizational structure must be determined. Different organizational structures, such as functional, project-based, matrix, divisional, team-based, or network organizations are often evaluated throughout the selection process. Each structure possesses unique advantages, disadvantages, and adaptability for particular project requirements. The evaluation may take into account factors such as the availability of resources, the level of knowledge needed, interdependencies, decision-making procedures, communication routes, and risk management capacities. Aligning the project structure with project goals, maximizing resource utilization, encouraging good communication and collaboration, and reducing risks are the ultimate goals of choosing the optimal organization. Project managers can establish an atmosphere that supports effective project execution, improves team performance, and raises the possibility of project success by selecting the most appropriate organizational structure. It is crucial to remember that choosing the ideal organization is a dynamic process because project specifications and external variables may change over time. To maintain continuous project effectiveness and adaptability, the organizational structure may need to be evaluated and adjusted on a regular basis.

KEYWORDS: Communication, Goals, Organizational, Project, Structure.

#### **INTRODUCTION**

When deciding which organizational structure is ideal for their operations, firms must make an important decision on which organization to choose. The organization a company chooses will have a big impact on how well it runs, how efficiently it works, and how well it can accomplish its goals. The company's goals, resources, culture, and external influences must all be carefully examined before choosing the best organization. It entails weighing the pros and cons of numerous organizational models to choose the one that best serves the needs of the business and fosters its long-term success. Selecting the best organization refers to the process of choosing the optimal organizational structure for a specific project or endeavor. This comprises contrasting several organizational choices in accordance with the company's size, industry, project complexity, and strategic goals. It is necessary to decide on the organizational structure in order to maximize project execution, resource allocation, communication, and overall project success. Various organizational

structures, including project-based, matrix, divisional, team-based, and network organizations are frequently assessed during the hiring process.

Every structure has different advantages, drawbacks, and adaptability for different project requirements. The evaluation could consider variables including the accessibility of resources, the required degree of knowledge, interdependencies, decision-making processes, communication channels, and risk management capabilities. The ultimate objectives of selecting the ideal organization are to minimize risks, maximize resource utilization, foster effective communication and collaboration, and align the project structure with the project goals. By choosing the most suitable organizational structure, project managers can create a setting that fosters efficient project execution, enhances team performance, and increases the likelihood that the project will succeed. It is critical to keep in mind that selecting the best organization is a dynamic process because project specifications and external variables may alter over time. The organizational structure might need to be



### Vol 9, Issue 9S, September 2023

reviewed and changed periodically in order to sustain ongoing project effectiveness and adaptability [1], [2]. To stay competitive and responsive to market demands in the modern, dynamic business environment, businesses must adapt and optimize their structure. Making the right choice is a strategic choice that necessitates thorough analysis of numerous elements. Understanding the benefits, drawbacks, and applicability of various organizational structures in light of the specific traits and goals of the company is required. A thorough investigation of the company's internal and external environment is necessary for choosing the optimum organization. This entails evaluating the organization's goals, objectives, resources, culture, market dynamics, market trends, and legal and regulatory needs. Organizations can identify the best structure for facilitating effective decision-making, effective resource allocation, and streamlined operations by looking at these characteristics.

A variety of organizational structures, including functional, divisional, matrix, network, and teambased ones, can be taken into account while choosing the optimal one. The choice depends on elements like firm size, industry, complexity, and growth goals. Each structure has unique advantages and disadvantages. Organizations should also think about how much cross-functional collaboration is necessary, how flexible they need to be to adjust to shifting market conditions, and their communication needs. They should also assess the organizational culture that already exists and determine whether or not it is compatible with various structures. The success of the organization as a whole depends on cultural alignment since it affects employee cooperation, conduct, and success [3], [4]. Additionally, when choosing the finest organization, businesses must consider future expansion and scalability. The chosen structure should be capable of accommodating growth, incorporating new technology, and meeting changing business needs without causing too much disruption.

Obtaining feedback from important stakeholders, including as top management, department heads, employees, and outside consultants, is a common step in the process of choosing the ideal organization. Stakeholder participation in the decision-making process aids in obtaining a variety of viewpoints and guarantees that all pertinent factors are taken into account. In conclusion, choosing the best organization is a strategic choice that profoundly affects the

effectiveness, adaptability, and profitability of a business. Businesses can choose the best organizational structure by carefully analyzing their objectives, available resources, culture, and market dynamics. In this procedure, numerous structural types are taken into account, their benefits and drawbacks are evaluated, and they are then matched with the unique requirements and goals of the organization. The basis for efficient operations, teamwork, and expansion in a business environment that is constantly changing is formed by choosing the ideal organization. In order to choose the finest organizational structure for a particular project or endeavor, one must first select the best organization. This entails comparing several organizational solutions in light of the complexity, goals, size, and sector of the project. Finding the organizational setup that will improve resource project execution, distribution, communication, and overall project success is the goal.

In the selection process, different organizational structures, such as functional, project-based, matrix, divisional, team-based, or network organizations, are often evaluated. Each structure has unique benefits, drawbacks, and adaptability for particular project requirements. Resources that are available, required knowledge, interdependencies, decision-making processes, communication routes, and risk management abilities are just a few of the variables that may be taken into account during the evaluation. The ultimate purpose of choosing the optimal organization is to minimize risks, maximize resource utilization, encourage good communication and collaboration, and align the project structure with the project goals. Project managers can establish an atmosphere that promotes effective project execution, improves team performance, and increases the likelihood that their projects will succeed by selecting the most suitable organizational structure. Because project requirements and external conditions might vary over time, it is crucial to keep in mind that choosing the ideal organization is a dynamic process. To maintain project effectiveness and adaptability. regular examination and adjustment of the organizational structure may be required [5], [6].



### Vol 9, Issue 9S, September 2023

#### DISCUSSION

#### Selecting the Best Organization

A crucial choice that businesses must make in order to create an organizational structure that supports their goals, objectives, and operational requirements is choosing the optimal organization. The effectiveness, communication, decision-making procedures, and general success of the corporation are significantly influenced by the organization choice. In the selection process, various organizational structures are carefully analyzed while taking into account elements like firm size, industry, culture, and strategic direction. The following actions are crucial in choosing the finest company. Start with comprehending the mission, vision, and strategic goals of the organization. Determine the main objectives that the company wants to accomplish, such as expansion, innovation, costeffectiveness, or customer pleasure. The achievement of these objectives should be supported and made possible by the organizational structure adopted. Consider the company's size and complexity when conducting your analysis.

Small businesses may profit from more straightforward organizational structures like functional or team-based organizations that encourage tight communication and agility. To efficiently handle various roles, products, or geographical regions, larger firms may need more complicated structures, including divisional or matrix organizations. Assess the specific market and industry dynamics that the company operates in by evaluating the industry. Organizational structures that are specialized to a given industry may be necessary to meet their distinctive difficulties and seize available market possibilities. Take into account elements like competitiveness, legal obligations, consumer needs, and technology developments. Analyze the current organizational culture, values, and conventions to better understand it. To achieve successful adoption and employee acceptability, the chosen organizational structure should complement the company's culture. Take into account elements like employee empowerment, decision-making procedures, and communication styles [7], [8].

Consider the Needs for Collaboration and Communication. Examine the organization's needs for collaboration and communication. Establish the degree of communication and information exchange that is required between teams, departments, and people. Pick a structure for your organization that promotes productive communication, information exchange, and cross-functional cooperation. Consider the company's need for flexibility and adaptability in light of shifting market conditions or expansion opportunities when evaluating flexibility and adaptability. According to project or market demands, some structures, such as network organizations or matrix organizations, offer more flexibility and the capacity to allocate resources more quickly. Analyze the ease of introducing new functions or business units as well as the possibilities for future scalability.

Invite Key Stakeholders to Participate.. Invite top management, department heads, and employees to provide input and comments. Their viewpoints and knowledge can help to shed light on the requirements of the business and guide the hiring process. Consider employing outside consultants or specialists to provide an unbiased evaluation of the organization's structure choices as well. Assess the benefits and drawbacks of organizational structures: Based on the needs and factors unique to the company, weigh the benefits and drawbacks of various organizational structures. Take into account elements like responsibility, reporting lines, decision-making power, and hierarchy. Examine how each structure fits with the objectives, culture, and operational requirements of the organization.

Choose the optimal organizational structure for the business based on the evaluation and analysis. Take into account the long-term effects, potential difficulties, and the amount of change management necessary for a successful implementation. After putting the appropriate organizational structure in place, periodically assess its efficacy and make adjustments as necessary. New possibilities or problems may arise as the firm develops, necessitating changes to the organizational structure to maintain continued alignment with the company's aims and objectives. In conclusion, choosing the right organization is a strategic choice that needs careful evaluation of business objectives, competitive factors in the market, cultural norms, and communication requirements. Companies can create an organizational structure that promotes efficient operations, teamwork, and the accomplishment of strategic objectives by examining these aspects and comparing various organizational structures. The chosen structure will assist assure its continuous relevance and effectiveness in a constantly changing business



## Vol 9, Issue 9S, September 2023

environment through regular assessment and adaption [9], [10].

#### **Roles and Responsibilities of the Project Manager**

In order to ensure the proper planning, implementation, and completion of projects, the function of a project manager is essential. Project managers are in charge of supervising every stage of a project, from planning to completion. Their main objective is to satisfy all stakeholders while completing the project on schedule and within budget. The following are the main duties and roles of a project manager:

Project Planning: Project managers are in charge of creating a thorough project plan that specifies the goals, parameters, deliverables, deadlines, and resources needed for the project. They develop a project roadmap that details the tasks, dependencies, and checkpoints. Project managers interact with stakeholders to learn about their expectations, compile their needs, and oversee their participation throughout the project. They foster relationships, provide clear communication, and respond to stakeholder concerns. Project managers inspire and lead their teams by giving them direction and advice that is both clear and concise. They delegate duties, establish priorities, and promote a cooperative and effective team atmosphere. They manage any arising conflicts, empower team members, and support their professional growth. Project managers identify, evaluate, and manage risks over the course of a project. They create risk reduction tactics, keep an eye on prospective problems, and carry out backup preparations. They deal with hazards proactively to lessen their influence on project goals.

Budget and Resource Management: Project managers are responsible for monitoring and regulating spending to ensure that budgetary restrictions are followed. They also oversee the management of project resources, effectively distributing them and maximizing their use to satisfy project needs. Project managers create clear channels for communication and ensure timely and efficient communication within the project team and with stakeholders. To keep stakeholders updated on project status, risks, and changes, they deliver frequent progress reports, updates, and presentations. Project managers monitor and enforce quality standards to guarantee that project deliverables satisfy predetermined standards. To maintain the intended level of quality, they set up quality control procedures,

perform evaluations, and carry out corrective actions as needed.

Change Management: Project managers manage change proactively by spotting possible changes, weighing their effects, and putting the right change management processes in place. They assess change requests, come to educated conclusions, and tell the project team and stakeholders of changes. Project Closure: By checking that all project deliverables have been completed, holding lessons-learned meetings, and recording project results, project managers ensure proper project closure. They coordinate the distribution of project deliverables to the proper parties and carry out post-project assessments. Project managers foster a culture of continuous improvement by reviewing project results, finding potential areas for improvement, and applying best practices and lessons gained to subsequent initiatives. They support continuing professional growth and add to the organization's body of project management efficiently managing knowledge. Overall, by risks, stakeholders, resources. and project deliverables, project managers contribute significantly to the success of projects. To guarantee that initiatives are carried out effectively and meet or exceed stakeholder expectations, they offer leadership, coordination, and direction.

### Project Manager as a Leader

A project manager leads the project team by directing and motivating the team members to achieve the project's objectives. Project managers provide crucial leadership duties that promote team cohesiveness, motivation, and overall project success in addition to managing project activities and resources. The following are significant facets of a project manager's leadership role:

**Vision and Direction:** A project manager creates and conveys to the team a clear vision for the project. They clearly state the project's goals, objectives, and desired results, giving the team members a sense of direction and purpose.

**Motivating and Inspiring:** Project managers encourage and inspire their teams to give their best work. They promote a healthy work environment, acknowledge and celebrate accomplishments, and offer support and encouragement when difficulties emerge. Their management style has an impact on the dedication, engagement, and morale of the workforce.



### Vol 9, Issue 9S, September 2023

**Building and Empowering the Team:** By utilizing individual abilities and encouraging collaboration, project managers may create a cohesive and high-performing team. They support a culture of trust and accountability, respect for different viewpoints, and open communication. They give team members liberty, delegate work, and provide possibilities for professional development. A project manager is excellent at communicating with both the project team and stakeholders. They make sure that communication within the team runs smoothly, promoting cooperation and mutual understanding. They guarantee that communication is crystal clear, succinct, and catered to the needs of the audience while actively listening to team members' concerns.

**Conflict Resolution:** The project manager serves as a team's leader by addressing disagreements and finding solutions. They encourage a positive response to conflict by fostering open communication and identifying win-win solutions. They promote civil discourse, resolve conflicts, and sustain cohesiveness within the team.

Making Decisions: Project managers decide carefully based on the information at hand and the project's goals. When it is appropriate, they include team members in decision-making processes while taking into account their viewpoints and areas of expertise. They exhibit confidence in their choices, accept accountability for results, and change course as necessary. Project managers act as leaders by foreseeing and controlling hazards. Within the team. they foster a culture of risk awareness that promotes proactive risk detection and reduction. They encourage a problem-solving mindset and direct the team in creating backup plans to handle unforeseen difficulties. Project managers use a continuous improvement approach and look for ways to improve project procedures, techniques, and results. They foster lessons learned sessions, promote innovation, and incorporate best practices from prior initiatives. They set an example by continually expanding their own project management abilities and expertise.

Project managers engage stakeholders in productive ways, creating and sustaining fruitful connections. They recognize and comprehend the wants, needs, and expectations of stakeholders. They manage expectations, convey project progress, and deal with any problems or adjustments that can have an effect on stakeholders. Project managers who practice ethical leadership uphold moral principles and encourage moral conduct among team members. In making decisions, they exhibit justice, integrity, and transparency. They also make sure that company rules and laws are followed. In conclusion, project managers are vital leaders who direct and motivate their project teams. They provide a positive and effective team atmosphere by offering vision, inspiration, and direction. They develop a culture of cooperation, constant progress, and success through effective communication, dispute resolution, and decision-making.

### Administrative Organization for Total Quality Management

The effective application of Total Quality Management (TQM) inside a business is significantly influenced by administrative organization. Continuous improvement, customer happiness, and staff involvement in all facets of the business are the three main themes of the TQM management philosophy. The application and maintenance of TQM concepts and practices are supported by an efficient administrative organizational structure. The following are important factors to take into account while creating a total quality management administrative organization:

**Quality Department:** For managing and coordinating TOM initiatives, it is crucial to have a special quality department or quality management team. The main point for quality-related activities is this department, which also facilitates continuous improvement programs and ensures that TQM principles are followed. Defining and communicating the organization's quality policy and objectives is the administrative organization's responsibility. The quality objectives set quantifiable goals for achieving quality excellence, while the quality policy describes the organization's commitment to quality and customer happiness. Establishing a quality council or steering committee with senior leaders and members from several departments encourages involvement and commitment at the highest levels in TQM. The council directs the organization, establishes priorities, and supports activities that improve quality.

**Process Owners:** To ensure responsibility and ownership, it is essential to designate process owners for each important process inside the organization. Process owners are in charge of assessing process performance, spotting possibilities for improvement,



### Vol 9, Issue 9S, September 2023

and putting TQM procedures into practice in their specific domains.

**Cross-Functional Teams:** Putting together crossfunctional teams makes it possible for people from many departments and functions to collaborate and solve problems. Together, these teams build improvement projects, spearhead organizational-wide continuous improvement programs, and detect and address quality issues.

**Training and Development:** To improve employees' grasp of TQM practices and principles, the administrative organization should set up training and development programs. Topics like quality awareness, process improvement methodologies, problemsolving strategies, and customer focus should be covered in training.

**Communication Channels:** Facilitating information flow and encouraging employee participation in TQM initiatives require a strong communication framework. In order to facilitate the sharing of best practices. lessons learned, and success stories linked to quality improvement efforts, the administrative organization should set up clear communication channels. Implementing a system for tracking and reporting important quality metrics is crucial for tracking development and fostering improvement. To promote transparency and accountability, the administrative organization should define pertinent quality indicators, implement assessment techniques, and routinely report performance against targets.

**Recognition and Rewards:** Showing appreciation for team members' and individuals' efforts to TQM promotes employee engagement and strengthens the culture of quality. The administrative structure should put in place procedures for praising and recognizing staff members who exhibit exceptional performance, creative ideas, and a dedication to ongoing improvement. Auditing and evaluation: Periodic internal audits and assessments of TQM procedures aid in determining the efficiency of the administrative organization's framework and operational procedures. Audits help identify best practices that can be copied throughout the organization, identify areas for improvement, and assure compliance with quality standards.

### CONCLUSION

In conclusion, choosing the ideal organization is an important choice for organizations since it affects the

foundation and structure of their operations. The process of choosing the appropriate organization entails a thorough examination of the firm's objectives, size, culture, market dynamics, and communication requirements. Companies can determine which organizational structure best fits their unique needs and goals by carefully considering these variables and comparing various organizational models. The organization structure adopted should support the company's strategic objectives, permit effective allocation, resource foster teamwork and communication, and provide flexibility in response to shifting market conditions. It should also support employee empowerment, accountability, and participation in line with the company's culture. To guarantee a thorough grasp of the organization's requirements and issues, the selection process should entail input from key stakeholders, including senior management, department heads, and employees. When making decisions, external consultants or experts can offer insightful advice and unbiased viewpoints. After choosing the ideal organizational structure, it is crucial to assess its performance and make any necessary adjustments. Organizations should routinely assess how well their organizational structure fits with their changing objectives and market trends, making any required adjustments and implementing continual improvements.

### **REFERENCES:**

- [1] T. Hamed, R. Dara, en S. C. Kremer, Network intrusion detection system based on recursive feature addition and bigram technique, *Comput. Secur.*, 2018, doi: 10.1016/j.cose.2017.10.011.
- [2] S. Soltan en M. Ashrafi, Predicting project duration and cost, and selecting the best action plan using statistical methods for earned value management, *J. Proj. Manag.*, 2020, doi: 10.5267/j.jpm.2020.3.002.
- [3] A. Shameli-Sendi, R. Aghababaei-Barzegar, en M. Cheriet, Taxonomy of information security risk assessment (ISRA), *Comput. Secur.*, 2016, doi: 10.1016/j.cose.2015.11.001.
- [4] M. A. Schaffer, K. E. Sandau, en L. Diedrick, Evidence-based practice models for organizational change: Overview and practical applications, J. Adv. Nurs., 2013, doi:



developing

## International Journal of Engineering Research in Mechanical and Civil Engineering (IJERMCE)

### Vol 9, Issue 9S, September 2023

### 10.1111/j.1365-2648.2012.06122.x.

- [5] Y. A. Turker, K. Baynal, en T. Turker, The evaluation of learning management systems by using Fuzzy AHP, fuzzy topsis and an integrated method: A case study, *Turkish Online J. Distance Educ.*, 2019, doi: 10.17718/tojde.557864.
- [6] M. N. S. Zainudin, M. N. Sulaiman, N. Mustapha, T. Perumal, en R. Mohamed, Recognizing complex human activities using hybrid feature selections based on an accelerometer sensor, *Int. J. Technol.*, 2017, doi: 10.14716/ijtech.v8i5.879.
- [7] R. M. Czekster, T. Webber, A. H. Jandrey, en C. A. M. Marcon, Selection of enterprise resource planning software using analytic hierarchy process, *Enterp. Inf. Syst.*, 2019, doi: 10.1080/17517575.2019.1606285.
- [8] Unlocking employee value by forming an open strategy: A case for loosening senior management's grip in favor of organizational democracy, *Strategic Direction*. 2020. doi: 10.1108/SD-06-2020-0125.
- [9] G. L. Angulo Cuentas, J. A. Camacho Pico, en A. Jaime Arias, Frameworks to Identify Best Practices at the Organization Level: An Analysis, *J. Bus. Econ. Manag.*, 2015, doi: 10.3846/16111699.2012.745813.
- [10] T. Greckhamer, S. Furnari, P. C. Fiss, en R. V. Aguilera, Studying configurations with qualitative comparative analysis: Best practices in strategy and organization research, *Strateg. Organ.*, 2018, doi: 10.1177/1476127018786487.



Vol 9, Issue 9S, September 2023

## Quality Control in the Design Phase: Ensuring Excellence from the Start

Dr. Mohammad Shahid Gulgundi

Assistant Professor, Department Of Civil Engineering, Presidency University, Bangalore, India Email Id:mohammadshahid@presidencyuniversity.in

ABSTRACT: A key element in assuring the success of a building project is quality control throughout the design phase. The need of quality control throughout the design stage of a building project is briefly discussed in this chapter, along with several important factors to keep in mind. The importance of quality control throughout the design phase, which lays the groundwork for the entire project, is highlighted in the chapter. It underlines how crucial it is to plan a project that satisfies the standards, requirements, and customer expectations while reducing errors, rework, and cost overruns. The chapter highlights important factors for quality control during the design phase, such as observing any applicable laws, rules, and standards. In order to find and fix any potential design faults or inconsistencies, it highlights the importance of thorough design reviews, documentation, and verification methods. The chapter also discusses how crucial it is for clients, stakeholders, and members of the design team to collaborate and communicate effectively during the design phase. It emphasizes the importance of open lines of communication that are used frequently to assure awareness of the project's requirements and design intent. The chapter highlights the importance of quality control in reducing risks and guaranteeing the project's security, usability, and longevity. It highlights how crucial it is to implement quality control procedures including design reviews, peer reviews, and the usage of software and technological tools for design validation and verification.

KEYWORDS: Construction, Design, Phase, Project, Standards.

#### **INTRODUCTION**

The successful completion of construction projects depends on quality control at the design phase. Effective quality control procedures during this phase aid in identifying and resolving potential design defects, errors, and inconsistencies before construction gets underway. The design phase lays the groundwork for the entire project. An overview of the significance and important factors of quality control throughout the design process are given in this introduction. In order to achieve a high level of quality and ensure that the project satisfies the specified standards and specifications, quality control is essential during the design process. Architects, engineers, and other design experts work together throughout the design phase to comprehensive plans, drawings, create and specifications that will direct the construction process. Strong quality control procedures are put in place throughout the design phase to aid in the early detection and correction of design-related faults, avoiding costly rework, delays, and potential safety

risks during construction. It entails a thorough examination, confirmation, and validation of design chapters to guarantee their accuracy, thoroughness, and compliance with legal and industry standards [1], [2].

### **Important Factors for Quality Control**

Design specialists are responsible for making sure that the design conforms to all applicable construction codes, laws, and standards. The design must adhere to all applicable criteria, including those for structural integrity, fire safety, accessibility, and energy efficiency, according to quality control procedures. Plans, drawings, specifications, and calculations are all types of design chapters that must be reviewed and verified for accuracy and completeness as part of quality control procedures. This makes sure that all necessary elements are incorporated and that the design appropriately reflects the project requirements. Coordination and Integration of Design aspects, Examining the coordination and integration of various design aspects is a part of quality control during the design phase. This entails checking the functioning



### Vol 9, Issue 9S, September 2023

and compatibility of many systems, including the structural, mechanical, electrical, and plumbing ones, to make sure they all function together properly.

Quality control procedures aid in the identification and mitigation of design risks and weaknesses. To find and fix design defects, weak spots, or locations vulnerable to future problems, design professionals undertake rigorous risk assessments. In order to lessen the likelihood and effects of these risks, mitigation methods are put into practice [3], [4]. Peer Review and Collaboration, Peer reviews and teamwork among design professionals are frequent components of quality control during the design phase. Engaging specialists from various fields to assess the design aids in finding flaws, consistency issues, and areas for improvement. Cross-validation, information sharing, and group problem-solving are all encouraged by collaboration. Value Engineering and Optimization. During the design phase, quality control procedures put a lot of emphasis on value engineering and optimization. To find potential for cost savings, material efficiency gains, and constructability enhancements while retaining the intended quality and usefulness, design professionals critically assess the design. Quality control procedures call for meticulous documentation and record-keeping of design reviews, modifications, and approvals. This guarantees openness, responsibility, and a historical record of design choices, making them easier to return to in the future and perhaps make changes.

To produce a building project of the highest caliber, it is essential to use reliable quality control procedures during the design phase. It aids in the early detection and correction of design-related problems, assuring regulatory compliance, accuracy, completeness, and the integration of design aspects. Construction projects can move forward without costly rework, delays, or potential safety issues by addressing any design defects and dangers in the design phase. Setting the groundwork for a successful building process and the delivery of a high-quality end product is effective quality control in the design phase. A key element in assuring the success of a building project is quality control throughout the design phase. The need of quality control throughout the design stage of a building project is briefly discussed in this chapter, along with several important factors to keep in mind. The importance of quality control throughout the design phase, which lays the groundwork for the entire project, is highlighted in the chapter. It underlines how

crucial it is to plan a project that satisfies the standards, requirements, and customer expectations while reducing errors, rework, and cost overruns [5], [6]. The chapter highlights important factors for quality control during the design phase, such as observing any applicable laws, rules, and standards. In order to find and fix any potential design faults or inconsistencies, it highlights the importance of thorough design reviews, documentation, and verification methods. The chapter also discusses how crucial it is for clients, stakeholders, and members of the design team to collaborate and communicate effectively during the design phase. It emphasizes the importance of open lines of communication that are used frequently to assure awareness of the project's requirements and design intent. The chapter highlights the importance of quality control in reducing risks and guaranteeing the project's security, usability, and longevity. It highlights how crucial it is to implement quality control procedures including design reviews, peer reviews, and the usage of software and technological tools for design validation and verification. The chapter as a whole emphasizes how crucial quality control is throughout the design stage of a construction project. It offers a succinct summary of the crucial factors and procedures involved in ensuring the design's quality, laying the groundwork for a fruitful building project.

#### DISCUSSION

#### **Quality Control in the Design Phase**

To guarantee that building projects adhere to the necessary standards and specifications, quality control throughout the design process is a crucial step. Before beginning construction, it is crucial to identify and correct any design-related difficulties that may have arisen during the design phase, which is when the project concept takes shape. By doing so, you can avoid expensive mistakes, rework, and constructionrelated delays, and you can make sure that the finished product satisfies the specified quality standards. Conducting thorough design reviews is essential to finding any faults, inconsistencies, or weaknesses in the designs. Architectural plans, engineering drawings, and specifications are carefully examined by design professionals to make sure they are accurate, comprehensive, and in conformity with all relevant codes, regulations, and standards. Cross-checking design components, validating computations, and



## Vol 9, Issue 9S, September 2023

making sure all relevant information is included are all part of this process. Several important factors that affect quality control are taken into account during the design phase:

**Technical Accuracy:** Technical accuracy of the design documents is the main focus of quality control during the design process. The technical viability and implement ability of the concepts must be confirmed by design professionals. To make sure the design satisfies all the technical requirements, they evaluate elements including structural integrity, functional requirements, safety precautions, energy efficiency, and sustainability [6], [7].

**Coordination and Integration:** Effective coordination and integration of various design disciplines is ensured by quality control procedures. This entails evaluating the functionality and compatibility of numerous systems, including those related to architecture, structures, mechanical systems, electrical systems, and plumbing systems. Design experts work collaboratively to make sure all design aspects mesh together without any conflicts or inconsistencies.

**Regulation and Standard Compliance:** During the design phase, quality control makes sure that the design conforms with all applicable building codes, rules, and standards. The design must adhere to all relevant safety, accessibility, and environmental standards, thus design professionals need to stay current on the latest criteria. It is crucial to follow these rules in order to prevent problems and legal snags down the road.

**Risk Identification and Mitigation:** During the design phase, quality control procedures are focused on locating and reducing any design risks. Design experts examine the plan for weaknesses, flaws, or potential trouble spots. They can create effective mitigation plans to lessen the possibility and impact of potential problems during construction and throughout the project's lifecycle by recognizing and addressing these risks early on.

**Documentation and Record Keeping:** Thorough documentation and record keeping are essential for effective quality control during the design process. It is important to properly document design reviews, design modifications, approvals, and other pertinent information. This guarantees accountability, transparency, and a historical record of design choices, allowing for future reference, adjustments, and lessons learned. Construction projects can reduce the possibility of mistakes and rework, maximize construction efficiency, and improve the overall quality of the finished product by using strong quality control procedures in the design phase. Quality control during the design phase ensures that the project fulfills the desired standards, requirements, and customer expectations. It also lays the groundwork for a successful construction process [7], [8].

### **Inputs and Outputs of the Design Phase**

A construction project's design phase entails developing and producing specific plans, drawings, and specifications that will direct the construction process. The project concept takes shape at this essential phase, during which the project requirements are transformed into concrete design documents. The design phase receives input from a variety of sources and generates a number of outputs that form the framework for the ensuing construction phase. The main inputs and outputs of the design phase are listed below:

### Inputs

Project Requirements: The main source of information for the design process is the project requirements. These criteria include the project's goals, its scope, its functional specifications, its financial limitations, and any particular customer preferences. For the design team to provide designs that satisfy the project's criteria, a clear understanding of the project requirements is necessary. Site study and surveys are important tools for learning about the project site's topography, soil composition. environmental considerations, and any utilities or structures that may already be there. This knowledge affects design choices and guarantees that the design is appropriate for the site conditions.

**Regulations and Standards:** Adherence to building codes, rules, and industry standards is an important factor to take into account throughout the design stage. The required criteria and restrictions that the design must abide by are provided through input from regulatory bodies and pertinent standards organizations.

**Stakeholder Inputs:** The design process is influenced by the opinions of a variety of stakeholders, including the project owner, end users, members of the community, and pertinent authorities. Their needs, suggestions, and worries aid in developing a design



### Vol 9, Issue 9S, September 2023

that meets their expectations and guarantees stakeholder satisfaction.

Architectural and Engineering Expertise: During the design process, the knowledge of architects, engineers, and other design specialists is crucial. Their expertise, experience, and abilities help to produce design solutions that are structurally strong, practical, appealing to the eye, and economical.

### **Outputs**

Design Drawings and Plans: A series of intricate design drawings and plans is the main result of the design phase. These drawings consist of mechanical electrical blueprints. and plumbing lavouts. architectural plans, structural plans, and other pertinent technical drawings. These documents convey the design purpose, as well as the measurements, requirements, and other pertinent information. Detailed information about the materials, finishes, equipment, and installation requirements is provided in written specifications that are produced during the design phase in addition to design drawings. Specifications make sure that everyone participating in the project is aware of the quality requirements and materials that will be employed.

**Design Calculations and Analysis:** Design calculations and analysis validate the technical viability of the design and support the design decisions. These calculations include lighting calculations, HVAC system sizing, structural analysis, energy efficiency evaluations, and other pertinent analyses.

**Cost Estimates:** Based on the design chapters and specifications, the design phase gives cost estimates. These projections take into account the projected costs of supplies, labor, tools, and other project-related costs. Budgeting, financial planning, and feasibility analyses are all made easier by cost estimates.

**Design Documentation:** The design phase produces a variety of design-related documents. Meeting minutes, design change requests, design review reports, and other project-specific records that document the progress, choices, and modifications made throughout the design phase fall under this category. Design presentations and communication materials aid in expressing the design concept and intent to various stakeholders, such as the project owner, governing bodies, and members of the construction crew. These resources aid in the design review process's debates, criticism, and approvals.

The design phase's inputs and outputs serve as the foundation for the ensuing construction phase. They direct the building crew in carrying out the project in accordance with the agreed design concept and requirements. A smooth transition from the design phase to the building phase is guaranteed by effective communication, collaboration, and documentation, which also supports the project's successful completion. Each department should identify the project team members' roles in order to make clear what is expected of them throughout the design stage. This form lists important project design inputs, such as the project's overall specifications, the Structure type, necessary structural analysis, and necessary drawing kind. Through the SOR and BOD documents, which communicate the exact requirements of the owner, it establishes the size of the final drawing and indicates the sources of its information as set forth by the owner and the engineering office.

After the designs are finished, the final product is evaluated and approved by the team. A quality assurance team conducts their review, ensuring that each signature is in place in accordance with the person's responsibilities and that each engineer has successfully completed all necessary procedures without skipping any. Only when all these stages have been completed and validated are drawings submitted Any earlier drafts that had been to the client. generated and saved earlier in the project's history are noted in this model of documentation for the design phase of the project. Indirectly demonstrating the effectiveness of the departments in question in terms of how they manage the utilization of time, it may also be used to quantify the discrepancy between the estimated time to complete the drawings and the actual time spent.

### **Design Verification**

In order to make sure that the design complies with the requirements and standards given, design verification is a crucial step in engineering and building projects. It entails a methodical analysis and evaluation of the specifications, calculations, and design chapters to verify their accuracy, completeness, and conformity with the project's goals and relevant laws. Verifying a design's technical viability, functionality, and conformity to quality standards is its main objective. **Design Verification's Essential Components** 

**Examination:** Design verification begins with a careful examination of the design drawings, plans,



## Vol 9, Issue 9S, September 2023

specifications, and other pertinent documents. The alignment of the design with the project's requirements, scope, and objectives is examined in this evaluation. It comprises verifying compliance with pertinent codes, regulations, and industry standards as well as looking for errors, omissions, and inconsistencies.

**Technical Feasibility Evaluation:** The design verification process evaluates the design's technical viability. By taking into account aspects like site conditions, structural integrity, constructability, and compatibility with existing systems or infrastructure, it determines if the design can be effectively implemented within the set limits.

**Analysis and Calculation Verification:** The validity and accuracy of design calculations and analyses are checked. Verification may involve checking the accuracy and conformance to recognized engineering standards and principles of structural calculations, load studies, energy efficiency evaluations, and other engineering computations.

**Compliance with Rules and Standards:** Design verification is making sure the design complies with any rules, laws, and industry standards that may be relevant. This evaluation makes that the plan complies with all applicable safety, environmental, accessibility, and other legal regulations.

**Performance Validation:** Using simulations, experiments, or prototypes, the design verification process may include performance validation. This validation guarantees that the design satisfies performance standards and can successfully carry out its planned functions.

Collaboration and Expert Input: Collaboration among design professionals, stakeholders, and subject matter experts is frequently involved in design verification. Their knowledge and suggestions help to thoroughly review the design, offering insightful information and ensuring that all viewpoints are taken into account Design verification results are recorded and reported, and any discrepancies, problems, or suggested design changes are brought to light. As a record of the verification process, this chapterwork serves as a foundation for subsequent actions, such as design adjustments or approvals. Experienced individuals, such as design engineers, architects, and quality control staff, often carry out design verification. It guarantees that the design is technically sound, complies with specifications, and lowers the possibility of mistakes or flaws that could affect the

construction process and the project's final conclusion. Project stakeholders can feel confident in the design's quality, viability, and compliance by completing extensive design verification. Early detection and resolution of any design-related issues lowers the possibility of expensive rework, delays, or safety issues during the building phase. Design verification is an essential stage in making sure a project is delivered successfully and that its goals are met while upholding high standards.

### Change in the Design

Changes to the initial design of a construction project that are made during the design phase or even during the construction phase are referred to as changes to the design. A variety of factors, such as changing project requirements, unforeseen restrictions, stakeholder feedback, technical improvements, or regulatory updates, may result in changes to the design. Effective change management is essential to keeping the project on track, achieving the targeted goals, and upholding quality standards. Important factors in managing design changes include:

**Change Identification:** Changes in the design can be found by carefully reading, analyzing, and evaluating the design documents, hearing from stakeholders, looking at the site, or looking for other elements that might call for changes. Regular design evaluations and efficient communication channels aid in the prompt identification of modifications.

**Impact Evaluation:** When a modification is suggested, it's critical to determine how it might affect the project. This entails assessing the effects on price, time, available resources, functionality, constructability, and regulatory compliance. The feasibility and potential hazards of the suggested modification are both determined by the impact assessment.

**Change Request and Approval:** A change is normally formalized through a change request after it has been recognized and evaluated. The proposed changes, justification, and potential effects are described in the change request. Depending on the nature of the change, the request is then forwarded to the appropriate stakeholders for approval, such as the project owner, design team, or regulatory authorities.

**Design Modification:** The design documentation and specifications are adjusted in accordance with the change request's approval. To reflect the accepted changes, the design team updates the relevant

Proceedings of Conference on Construction Management



### Vol 9, Issue 9S, September 2023

drawings, plans, calculations, and specifications. To ensure that the changes are properly incorporated into the design during this phase, collaboration and coordination among design professionals are crucial.

**Communication and Documenting:** To have a complete record of the changes made during the project, proper documenting of design changes is essential. Change orders, updated specifications, updated design drawings, and any pertinent reports are all included in this record. All project stakeholders are notified of the design modifications and their repercussions by means of effective communication channels.

**Effect on Construction Phase:** Modifications to the design could have an impact during the construction phase. It's critical to assess how the modifications affect the project's overall project management, resource allocation, and construction timetable. The construction crew should be informed of the changes in design as soon as possible so that they can modify their plans and implementation techniques accordingly.

Quality Control: Following the implementation of design adjustments, a comprehensive quality control process should be carried out to ensure that the changes have been accurately incorporated and adhere to the necessary standards. To confirm that the modifications have been successfully incorporated into the design, this may entail extra reviews, inspections, or testing. Effective communication, cooperation, and coordination are necessary for managing design modifications among project stakeholders, including the design team, project manager, contractors, and applicable authorities. Striking a balance between allowing for critical adjustments while reducing their effects on the project's cost, time, and quality is crucial. Construction projects can adapt to changing requirements and provide successful results by properly managing changes.

### CONCLUSION

In order to ensure that the design satisfies the desired standards, requirements, and objectives, quality control is essential during the design phase of a building project. The accuracy, completeness, and conformity of design documentation, calculations, and specifications are reviewed, evaluated, and verified systematically. Effective quality control during design

reduces the possibility of mistakes, rework, delays, and cost overruns during construction. Design-related concerns are identified and addressed early on thanks to effective quality control throughout design. By doing this, you can be sure that the design complies with all relevant laws and industry standards, is technically possible, and performs well. Compliance with laws and standards, accuracy and thoroughness of design documentation, coordination and integration of design elements, risk identification and mitigation, and stakeholder involvement are important aspects of quality control during the design phase. Potential mistakes, omissions, and inconsistencies are found and fixed through design verification, assuring the design's integrity and compliance with project requirements. Collaboration between subject matter experts, stakeholders, and design professionals improves the review process and ensures a thorough assessment of the design. The design phase's deliverables, including as design drawings, requirements, computations, and cost estimates, act as the basis for the ensuing construction phase. A record of decisions, changes, and approvals is provided by thorough documenting and reporting of the design verification process, enabling future reference and alterations.

### **REFERENCES:**

- A. Keshavan, E. Datta, I. M. McDonough, C. R. Madan, K. Jordan, en R. G. Henry, Mindcontrol: A web application for brain segmentation quality control, *NeuroImage*. 2018. doi: 10.1016/j.neuroimage.2017.03.055.
- [2] L. G. Roser, F. Agüero, en D. O. Sánchez, FastqCleaner: An interactive Bioconductor application for quality-control, filtering and trimming of FASTQ files, *BMC Bioinformatics*, 2019, doi: 10.1186/s12859-019-2961-8.
- [3] I. Kusyadi, The Design of Monitoring Application Web-Based Quality Control in Utama Raya Motor Industri, J. Inform. Univ. Pamulang, 2019, doi: 10.32493/informatika.v4i2.2474.
- [4] C. Paciarotti, G. Mazzuto, en D. D'Ettorre, A revised FMEA application to the quality control management, *Int. J. Qual. Reliab. Manag.*, 2014, doi: 10.1108/IJQRM-02-2013-0028.
- [5] E. Mansfield, A. Kar, en S. A. Hooker, Applications of TGA in quality control of SWCNTs, Anal. Bioanal. Chem., 2010, doi: 10.1007/s00216-009-3319-2.
- [6] W. Huang, J. Liu, V. Chalivendra, D. Ceglarek, Z. Kong, en Y. Zhou, Statistical modal analysis for



developing

# International Journal of Engineering Research in Mechanical and Civil Engineering (IJERMCE)

## Vol 9, Issue 9S, September 2023

variation characterization and application in manufacturing quality control, *IIE Trans. (Institute Ind. Eng.*, 2014, doi: 10.1080/0740817X.2013.814928.

- [7] M. V. Voinova, The theory of acoustic sensors application in air quality control, *Urban Clim.*, 2018, doi: 10.1016/j.uclim.2018.04.002.
- [8] . D., APPLICATION OF QUALITY CONTROL TOOLS IN A BICYCLE INDUSTRY: A CASE STUDY, Int. J. Res. Eng. Technol., 2016, doi: 10.15623/ijret.2016.0507020.

connecti



Vol 9, Issue 9S, September 2023

## Cost Management: Controlling Expenses and Maximizing Value

Mr. Medikeranahalli Santhosh

Assistant Professor, Department Of Civil Engineering, Presidency University, Bangalore, India Email Id:santhoshmb@presidencyuniversity.in

ABSTRACT: A key component of project management is cost management, which includes cost planning, budgeting, monitoring, and control. It strives to produce the intended results while maximizing the use of resources and making sure the project is finished within the allocated budget. The main points and significance of cost management in project execution are briefly covered in this chapter. The chapter emphasizes how crucial efficient cost management is to meeting project goals and preserving financial stability. In order to build a strong basis for cost management throughout the course of the project lifecycle, it highlights the necessity of accurate cost estimation and budget preparation during the planning phase. Cost estimation, cost control, and cost monitoring are three of the main elements of cost management that are covered in the chapter. In order to create accurate cost estimates, it investigates methods like bottom-up estimation, parametric estimation, and similar estimation. It also underlines how crucial it is to continuously track expenditures against the baseline budget in order to spot variations and implement the necessary corrective measures. The chapter also discusses how crucial it is for project stakeholders to collaborate and communicate well in order to successfully manage expenses. It emphasizes the project manager's responsibility for cost management, which includes cost forecasting, benefit-cost analysis, and decision-making for cost-control methods.

KEYWORDS: Budget, Costs, Estimation, Expenses, Financial, Management.

### **INTRODUCTION**

Planning, estimating, budgeting, monitoring, and controlling project costs are all essential components of cost management. It includes actions intended to maximize resource utilization, cut expenses, and guarantee that the project is completed within the allocated spending limit. Since it aids in maximizing value, reducing financial risks, and accomplishing the targeted project objectives, effective cost management is crucial for project success. Cost management, which focuses on the financial aspects of a project from its inception to conclusion, is an essential component of project management. It entails a methodical approach to project cost planning, estimation, budgeting, oversight, and management. Throughout the project lifecycle, good cost management guarantees that resources are used effectively and that decisions are taken that are affordable [1], [2].

### **Important Factors for Cost Management**

**Project Activities:** Assessing the costs related to various project activities, resources, and deliverables is known as cost estimation. This involves taking into account the costs of labor, materials, equipment rents, subcontractor fees, licenses, overhead, and any other

expenditures specifically associated with the project. A reasonable project budget must be created using accurate cost estimation. Budgeting is the practice of allocating money to various project components in accordance with cost projections. Setting cost benchmarks and adjusting resource allocation are involved. A well-defined budget allows for tracking and comparing actual expenditures to expected costs throughout the project, acting as a guide for expenditure control.

Cost Management: The goal of cost management is to monitor and regulate project costs so that they stay within the allocated budget. It entails keeping track of costs, examining cost variances, locating cost overruns or savings, and carrying out corrective measures as required. Effective cost control enables proactive decision-making to limit costs and helps prevent budget deviations. Value engineering is a cost management strategy that tries to maximize project outcomes' value while lowering costs. It entails design alternatives, materials, examining and production methods to find areas where cost reductions possible without are sacrificing effectiveness or quality. Value engineering aims to enhance the project's total value proposition and effectively accomplish the targeted goals [3], [4].



### Vol 9, Issue 9S, September 2023

Change Management: Modifications to the project's requirements, specifications, or scope may have an effect on the project's cost. Any requested modifications are examined, documented, and authorized in a controlled manner thanks to good change management procedures. As a result, it is possible to weigh the financial impact of modifications and determine their cost implications. Cost management and risk management are closely related concepts. It's critical to recognize and evaluate any risks that could have an impact on project expenses. Financial risks such as unforeseen cost increases, supply chain disruptions, or changes in market circumstances can be reduced with the aid of risk management measures. Cost overruns can be reduced and project profitability can be secured by proactively addressing risks.

Reporting and Analysis: Regular cost reporting and analysis provide light on the project's financial situation. Making educated judgments is made easier with the use of cost performance indicators and metrics that aid in monitoring and assessing project progress. Analyzing cost data enables the discovery of cost-saving options, resource optimization, and increased cost estimation accuracy in the future. The discipline of cost management is crucial to project management because it guarantees that projects are completed within the specified budget while meeting their goals. Careful planning, estimating, budgeting, oversight, and spending control are necessary for effective cost management. It necessitates proactive decision-making, risk reduction, and ongoing project cost analysis. Project managers may optimize resource usage, reduce financial risks, and increase the amount of value the project delivers by putting strong cost management techniques into place. A key component of project management is cost management, which includes cost planning, budgeting, monitoring, and control. It strives to produce the intended results while maximizing the use of resources and making sure the project is finished within the allocated budget. The main points and significance of cost management in project execution are briefly covered in this chapter [5]-[8].

**Cost Estimation:** The chapter emphasizes how crucial efficient cost management is to meeting project goals and preserving financial stability. In order to build a strong basis for cost management throughout the course of the project lifecycle, it highlights the necessity of accurate cost estimation and budget

preparation during the planning phase. Cost estimation, cost control, and cost monitoring are three of the main elements of cost management that are covered in the chapter. In order to create accurate cost estimates, it investigates methods like bottom-up estimation, parametric estimation, and similar estimation. It also underlines how crucial it is to continuously track expenditures against the baseline budget in order to spot variations and implement the necessary corrective measures. The chapter also discusses how crucial it is for project stakeholders to collaborate and communicate well in order to successfully manage expenses. It emphasizes the project manager's responsibility for cost management, which includes cost forecasting, benefit-cost analysis, and decision-making for cost-control methods.

Cost Management: In the chapter, it is emphasized the importance of taking a proactive approach to cost management, which includes recognizing and minimizing cost risks as well as taking advantage of value engineering opportunities. The use of technology and project management software to streamline cost management procedures and boost precision and effectiveness is also covered Organizations can efficiently allocate resources, reduce cost overruns, improve project performance, and increase overall project success by employing effective cost management strategies. The chapter gives a succinct explanation of the main ideas and factors involved in cost management, assisting stakeholders and project managers in understanding its significance for project success and long-term financial viability [9]–[11].

### DISCUSSION

### **Cost Management**

Planning, estimating, budgeting, regulating, and monitoring project expenses are the main goals of cost management, an essential component of project management. In order to guarantee that the project is finished within the allocated budget and while achieving the specified objectives, it entails the systematic and strategic allocation of resources. A key aspect of project management, cost management is to maximize resource usage and keep project costs under control. From the first planning phases through the last project closing, it includes a variety of tasks throughout the project lifecycle. Projects are executed



## Vol 9, Issue 9S, September 2023

on time, under budget, and in compliance with quality standards thanks to effective cost management.

### **Important Factors for Cost Management**

Cost estimating entails evaluating the costs related to various project components, activities, and deliverables. Considerations including labor costs, material costs, equipment costs, subcontractor fees, license fees, overhead costs, and any other costs directly associated with the project must be considered. Setting realistic project budgets and making informed decisions depend on accurate cost estimation. Budgeting entails distributing financial resources to various project components in accordance with cost projections. It creates the project's financial foundation and acts as a starting point for budgeting and expense control. Effective cost control is made possible by keeping track of actual spending and comparing it to budgeted spending through a welldefined budget.

Cost Control: The process of keeping track of and controlling project expenses to make sure they adhere to the authorized budget. It includes keeping track of spending, examining cost variances, spotting potential cost reductions or overruns, and taking remedial action as required. Measures taken to control expenses aid in maintaining financial restraint and guarantee that project expenditures are kept within reasonable bounds. Management of procurement procedures, vendor selection, and contract negotiations are all part of effective cost management. To make sure that procurement activities contribute to cost efficiency and project success, it entails assessing vendor proposals, negotiating advantageous terms, and monitoring vendor performance. Value engineering is a cost management strategy that tries to enhance the project's value proposition without sacrificing quality or performance. It entails evaluating design alternatives, materials, processes, and requirements to find areas where cost savings or value enhancement potential may exist. Value engineering encourages effective resource management while maximizing the advantages of the project.

**Change Management:** Modifications to the project's requirements, specifications, or scope may have an effect on project costs. Effective change management procedures aid in determining the financial effects of requested modifications, assessing their viability, and controlling their impact on the project budget. Cost

overruns can be reduced and project finances can be managed by properly controlling modifications. Cost management requires regular reporting of project expenses as well as cost analysis. Cost performance metrics, like cost variance and cost performance index, shed light on the project's financial stability. Analyzing cost data makes it possible to spot trends, budgetary outliers, and cost-cutting possibilities. It makes it possible to make well-informed decisions and modify cost-management plans. Cost management is a crucial project management discipline that guarantees projects are finished within the budget allotted while accomplishing the required goals. Planning, estimating, budgeting, cost-control methods, and proactive decision-making are all necessary for effective cost management. Project managers can improve resource usage, reduce financial risks, and aid in the timely and cost-effective completion of projects by putting in place effective cost management procedures.

### **Cost Types**

Different cost kinds are taken into account while planning, estimating, budgeting, and controlling project spending in cost management. Effective cost management and decision-making depend on having a solid understanding of the various costs. The most typical costs that appear in projects are as follows:

**Direct Costs:** Direct costs are expenses that can be directly linked to a particular project activity or assignment. Usually, these expenses may be identified and measured. Labor costs for project team members, material costs, subcontractor fees, equipment rents, and any other expenditures directly related to the completion of project activity are examples of direct costs.

**Indirect Costs:** Indirect costs, usually referred to as overhead costs, are outlays required for project operations but not directly related to a particular project activity. These expenses cannot easily be attributed to specific tasks or activities because they are incurred to support the project as a whole. Rent, utilities, office fees, general supplies, and other shared resources are examples of indirect costs. Fixed costs are outlays that are constant regardless of the volume of work or product produced by the project. These fees are fixed regardless of the project's scope or amount of effort. Full-time project staff pay, office space rent, insurance premiums, and yearly software licenses are a few examples of fixed expenditures.



### Vol 9, Issue 9S, September 2023

**Variable Costs:** Variable costs are outlays that change according to the volume of project activity or output. They are directly correlated with the volume of work completed or resources used. Hourly pay for additional personnel, fuel costs for equipment use, material costs that change as a project progresses, and utility costs that rise as a project progresses are examples of variable costs. Costs that are incurred repeatedly over the course of the project are referred to as recurring costs. These expenses are ongoing and essential to keeping the project operating. Monthly rent for project buildings, continuous contractor employee pay, and software subscription fees are a few examples of recurring expenses.

**Non-Recurring Costs:** Expenses that are incurred only once throughout the course of a project are referred to as non-recurring costs, one-time costs, or project-specific costs. These expenses are related to one-of-a-kind actions or events that aren't anticipated to happen again. Costs for design or feasibility studies, license fees, equipment purchases, or specialized project-related training may all be considered nonrecurring expenses.

**Sunk Costs:** Expenses that have already been incurred and cannot be reversed or recovered are referred to as sunk costs. Since these expenses have already been incurred, they are not taken into account when choosing future projects. Costs incurred previously to the project's current phase, such as those for project planning, feasibility studies, or research, are referred to as sunk costs.

**Opportunity Costs:** When one initiative or line of action is chosen over another, there are potential benefits or profits that are lost. It stands for the worth of the best option that was rejected. Opportunity costs are difficult to quantify but are crucial to take into account when weighing trade-off alternatives and project possibilities. Project managers may efficiently plan projects, assign resources, and take cost control measures by having a thorough understanding of these various cost kinds. Project teams can maximize resource usage, reduce financial risks, and produce successful project outputs within the specified budget restrictions by taking into account the various cost kinds.

#### Cost Estimate

An assessment or approximation of the projected costs related to a project, activity, or scope of work is known as a cost estimate. It serves as a foundation for budgeting, resource allocation, and financial decisionmaking, which is a crucial component of cost management and project planning. A trustworthy and precise cost estimate aids in decision-making by enabling project stakeholders to comprehend the project's financial ramifications. Leading factors to take into account while creating a cost estimate are:

**Scope Definition:** Accurate cost estimation depends on a clear and well-defined project scope. It provides a detailed breakdown of the project's parameters, deliverables, and goals, enabling a thorough evaluation of the associated expenses. Cost estimates may be incorrect if the scope is not clearly defined or is only partially defined.

Work Breakdown Structure (WBS): A work breakdown structure divides the job into more manageable tasks or smaller, more attainable components. A WBS allows for a more thorough review of the resources, people, materials, and equipment required for each task and facilitates more accurate cost estimation by breaking down the project work into separate components.

**Estimation Methods:** A number of estimation methods can be used to calculate project expenses. These methods include bottom-up estimation costs at the task level and rolling them up, expert judgment relying on the experience and expertise of professionals, and analogical estimation using historical data from similar projects. Parametric estimation using mathematical models based on project parameters.

**Cost Information and References:** Having access to pertinent cost information and market references is essential for creating precise cost estimates. For calculating labor rates, material costs, and other project expenses, historical cost data from previous projects, industry benchmarks, published construction cost guides, and vendor quotes offer useful insights and benchmarks.

**Contingency Allowances:** Contingency allowances are built into cost estimates to cover unexpected risks, unforeseen circumstances, and other uncertainties that might affect project costs. These allowances act as a safety net to handle unanticipated events and guarantee that the project budget is solid and realistic. Cost estimates should take into account market and inflationary factors that may affect project costs over time. The accuracy of the cost estimate can be affected by changes in material prices, labor costs, currency exchange rates, and market conditions. As the project develops, it's crucial to take these into account and



## Vol 9, Issue 9S, September 2023

revise the estimate on a regular basis. Detailed documentation of the assumptions, methodology, and data sources utilized in the estimation process is required for cost estimates. To provide openness and serve as a foundation for future reference and modifications, it is important to clearly clarify any assumptions that were made during the estimation.

Cost estimates should be routinely evaluated and modified during the course of a project because they are not static. Cost projections may need to be updated to account for changes in scope, market conditions, or other factors as the project develops and more information becomes available. The cornerstone for efficient cost management, budget control, and decision-making throughout the project is a wellprepared and trustworthy cost estimate. It aids those involved in the project in determining whether it is financially feasible, allocating resources effectively, and keeping track of project expenses in relation to the budget. Accurate cost estimates are essential to a project's successful completion since they guarantee that the project will stay within the allocated budget and achieve its goals.

### **Top-Down Estimates**

Top-down estimates are a high-level method of project management cost estimation. By using incomplete data and wide assumptions, this estimation technique creates an overall cost estimate for a project or a set of deliverables. It aids in the early stages of project planning and offers a quick and preliminary assessment of the project's financial viability. Topdown estimates have several important features, including:

**High-Level View:** Top-down estimates are carried out at the project or key delivery level and offer a comprehensive picture of the anticipated expenses. When there is a lack of precise information during the early stages of project planning, they are frequently used. Top-down estimates are typically created based on high-level project parameters, historical data, or expert judgment, which leaves them with little information and assumptions. These estimates don't include task- or activity-level specifics.

**Simplified Techniques:** Top-down estimates make use of parametric estimating or analogical estimation, for example. Rough estimates based on recognized cost patterns are frequently developed using historical data from previous projects with a comparable scope or industry benchmarks. **High-Level Assumptions:** Top-down estimations mainly rely on assumptions because they lack precise knowledge. On the basis of prior experiences, expert judgment, and project knowledge, assumptions are developed. These presumptions aid in cost estimation using scant data.

Trade-off in Accuracy: Top-down estimates are generally more uncertain and potentially inaccurate than comprehensive bottom-up estimations. Instead of precise budgeting, they are often utilized for highlevel decision-making and provide an approximate order of magnitude cost. Top-down estimates offer a quick evaluation of the project's financial viability and assist in deciding whether to move forward with further in-depth planning. They enable stakeholders to assess the project's viability rapidly based on initial budgetary projections. Top-down estimates are frequently offered as cost ranges rather than as exact numbers. This range reflects the costs' potential to vary depending on various assumptions and uncertainties. It offers flexibility and a broad awareness of the potential financial repercussions.

Top-down estimates provide a quick, high-level analysis of project costs, but they are more prone to uncertainty and may not provide precise cost information. It is crucial to fine-tune the estimates using increasingly precise methodologies, including bottom-up estimation or parametric estimation based on specific project components, as the project advances and more precise information becomes available. Top-down estimates act as the basis for cost talks, high-level choices, and preliminary feasibility studies. As the project advances into more intricate planning and execution phases, they aid in creating realistic project goals, identifying investment requirements, and directing additional cost estimation efforts.

### **Bottom-Up Estimates**

A thorough method of cost estimation in project management is known as bottom-up estimates. In order to create an overall cost estimate for the project, this technique entails first calculating the costs of specific tasks, activities, or work packages. By taking into account the actual components and resources necessary, it delivers a more precise and accurate assessment of project costs. The following are some essential traits of bottom-up estimates:

**Detailed Analysis:** To estimate a project from the bottom up, the project must be divided into smaller,



### Vol 9, Issue 9S, September 2023

more manageable parts, such as work packages, activities, or tasks. The resources, labor, materials, and associated expenses needed to fulfill each component are carefully examined.

Work Breakdown Structure (WBS) or Task Hierarchy Estimation: Bottom-up estimates concentrate on estimating expenses at the lowest level of the WBS or task hierarchy. Each activity is evaluated on an individual basis, taking into account its duration, required resources, and any unique cost drivers. Bottom-up estimates take into account the resources needed for each task, such as labor, tools, supplies, and subcontractor expenses. Based on the precise rates, amounts, or market values for each resource, estimates are created.

**Techniques that are precise and thorough:** Bottomup estimates make use of more precise and in-depth estimation methodologies, like resource-based estimation, activity-based pricing, or cost data from a particular industry. To more accurately predict costs, these strategies rely on comprehensive analysis and specific resource requirements.

**Summarization and Aggregation:** Following the estimation of the costs of individual jobs or work packages, these costs are combined to create an overall cost estimate for the project. As the estimates are rolled up through the WBS hierarchy, a thorough understanding of the project's overall expenses is possible.

**Increased Accuracy:** When compared to top-down estimations, bottom-up estimates offer a higher level of accuracy and reliability. Bottom-up estimates assist decrease uncertainties and improve accuracy by taking into account the specifics of each task and the accompanying resource requirements, potential cost drivers, and potential dangers.

### CONCLUSION

The planning, estimating, budgeting, managing, and monitoring of project expenses are all part of cost management, which is a crucial component of project management. It is crucial for assuring the project's feasibility and financial success. Effective cost management enables project stakeholders to take wellinformed decisions, make the most use of available resources, and complete the project's goals within the allocated budget. Cost management, which encompasses cost planning, budgeting, monitoring, and control, is a crucial aspect of project management.

It aims to achieve the desired outcomes while making the best use of available resources and ensuring that the project is completed within the allotted budget. In this chapter, the key ideas and importance of cost management in project execution are briefly discussed. The chapter stresses the need of effective cost management in achieving project objectives and maintaining financial stability. It emphasizes the requirement of precise cost estimation and budget preparation during the planning phase in order to create a solid foundation for cost management over the duration of the project lifetime. Three of the key components of cost management are discussed in the chapter: cost estimation, cost control, and cost monitoring. It examines techniques including bottomup estimating, parametric estimation, and similar estimation in order to get precise cost estimates. Additionally, it emphasizes how important it is to regularly compare expenditures to the baseline budget in order to identify differences and put the appropriate remedial measures in place.

### **REFERENCES:**

- J. F. Henri, O. Boiral, and M. J. Roy, "Strategic cost management and performance: The case of environmental costs," *Br. Account. Rev.*, 2014, doi: 10.1016/j.bar.2015.01.001.
- [2] M. A. Jimenez-Franco and V. Gasparetto, "Practices for logistic costs management in large industrial companies in Colombia," *Estud. Gerenciales*, 2020, doi: 10.18046/j.estger.2020.156.3754.
- [3] R. D. Banker, D. Byzalov, S. Fang, and Y. Liang, "Cost Management Research," *J. Manag. Account. Res.*, 2018, doi: 10.2308/jmar-51965.
- [4] L. Obi, M. Arif, and J. Goulding, "Low-cost housing: a cost management model for process integration and evaluation," *Archit. Eng. Des. Manag.*, 2020, doi: 10.1080/17452007.2020.1738993.
- P. Smith, "Project Cost Management with 5D BIM," Procedia - Soc. Behav. Sci., 2016, doi: 10.1016/j.sbspro.2016.06.179.
- [6] M. A. Ronald Simanjuntak, "Analysis ofProject Cost Management and The Effect On Cost Overrun In Construction Projects," *Int. J. Innov. Res. Sci.*, 2018.
- [7] A. Kumar and Shafabi, "Strategic Cost Management – Suggested Framework for 21st Century," J. Bus. Manag. Res., 2011.
- [8] K. Divakar and J. Britto, "Factors Affecting Effective Implementation Of Cost Management



leveloping

# International Journal of Engineering Research in Mechanical and Civil Engineering (IJERMCE)

### Vol 9, Issue 9S, September 2023

Process In Construction Industry," Int. Res. J. Eng. Technol., 2018.

- [9] N. Wang, Y. C. Chang, and A. A. El-Sheikh, "Monte Carlo simulation approach to life cycle cost management," *Struct. Infrastruct. Eng.*, 2012, doi: 10.1080/15732479.2010.481304.
- [10] P. Smith, "Global Professional Standards for Project Cost Management," *Procedia - Soc. Behav. Sci.*, 2016, doi: 10.1016/j.sbspro.2016.06.170.
- [11] Y. Wang, "Strategic Cost Management—A Review of Research Status at Home and Abroad," *Mod. Econ.*, 2019, doi: 10.4236/me.2019.102035.

connecti

Vol 9, Issue 9S, September 2023

## Team Member Selection: Building the Right Project Team

Ms. Anju Mathew

Assistant Professor, Department Of Civil Engineering, Presidency University, Bangalore, India Email Id:anjumathew@presidencyuniversity.in

ABSTRACT: Identification, evaluation, and selection of the best candidates to join a project team are all important steps in the construction management process. A construction project's success is dependent on the team members' competence, abilities, and cooperation as a whole. The selection procedure for team members strives to put together a diverse and qualified team that can successfully contribute to project success. During the selection process for team members, a number of variables are taken into account, including the person's credentials, experience, technical expertise, interpersonal skills, and capacity for teamwork. The procedure entails a methodical assessment of candidates through interviews, tests, reference checks, and a careful examination of their credentials and prior performance. The selection of team members is a crucial step in creating a successful, cohesive team for a project. It entails carefully identifying and selecting people who have the qualifications, expertise, and talents to contribute successfully to the project. The team member selection chapter concentrates on the main factors and factors to be taken into account when choosing team members. The critical process of choosing team members affects a project team's makeup and functions as a major factor in how well it performs. The knowledge, teamwork, and synergy of the team members are crucial to a project's success. For the project to succeed, it is crucial to choose the proper people who have the necessary aptitude, wisdom, and traits. There are several crucial elements in the selecting process for team members. Project managers must first determine the precise roles and duties needed for the project. This aids in establishing the prerequisite knowledge, abilities, and expertise required for each role. To direct the hiring process, precise job descriptions and expectations are established.

KEYWORDS: Construction, Management, Project, Process. Team.

### **INTRODUCTION**

The process of choosing team members is essential to creating a productive and cohesive team for any project or organization. Assessing a candidate's abilities, credentials, experience, and suitability with the project's objectives and dynamics is necessary when choosing the correct team members. The procedure necessitates careful evaluation of team dynamics, individual strengths, and the general project objectives. The cornerstone for successful project execution and the accomplishment of intended results is effective team member selection. The success of a project depends heavily on choosing the correct team members in today's collaborative work environments. Selecting team members entails finding people with the knowledge, experience, and attitude required to contribute successfully to the project. Beyond assessing credentials and prior experience, the procedure also considers aspects like team dynamics, diversity, and general context appropriateness for the project [1], [2].

The methodical procedure of choosing team members often entails the following steps. This includes being aware of the particular expertise, knowledge, and abilities required for each function. It is simpler to locate people who have the necessary skills when positions are clearly defined.Evaluation of Competencies and Skills: It is critical to assess the capabilities and skills of prospective team members. This evaluation may involve looking over resumes, conducting interviews, or giving skill-based tests. It makes it easier to find people with the necessary technical knowledge, problem-solving capabilities, communication ability, other pertinent and competencies. Experience and competence are important factors to take into consideration when choosing team members. Think about the amount of experience needed for the project and look for people who have a history of completing projects similar to it effectively or who have the necessary subject expertise. Experience provides useful insights and the capacity to successfully overcome difficulties [3], [4].



### Vol 9, Issue 9S, September 2023

A project's success is greatly influenced by the effectiveness of the team. Take into account a possible team member's interpersonal abilities and fit with the project's culture. To create a positive and effective working environment, evaluate how people interact, cooperate, and work in a team setting. A varied team contributes a range of viewpoints, concepts, and problem-solving techniques. Take into account the importance of diversity in terms of gender, cultural background, experiences, and areas of competence when choosing team members. A diverse team generates innovation, creativity, and greater judgment. Evaluation of Motivation and Commitment. Team members that are motivated and committed are more likely to make positive contributions to the project's success. Assess the motivation and dedication of potential team members during the hiring process. Look for people who are enthusiastic, have a good work ethic, and are prepared to go above and above to complete the assignment.

Successful teams depend on effective teamwork and communication. Examine a potential team member's communication skills, including their capacity to listen, articulate ideas clearly, and offer constructive criticism. Look for those who can work well in a team atmosphere and who possess good interpersonal abilities. Evaluation of Problem-Solving and Adaptability Skills. Projects frequently face unforeseen obstacles, necessitating the hiring of with strong critical thinking people and improvisational skills. Evaluate potential team members' flexibility and problem-solving skills. Look for those who can adapt to changing circumstances, take initiative, and make sense of complex situations. Organizations can construct a team that is qualified to meet project objectives by adhering to a planned and thorough team member selection process. The correct team members are chosen to improve collaboration, productivity, and innovation, which produces effective project results. The selection of team members is a crucial step in creating a successful, cohesive team for a project. It entails carefully identifying and selecting people who have the qualifications, expertise, and talents to contribute successfully to the project.

The team member selection chapter concentrates on the main factors and factors to be taken into account when choosing team members. The critical process of choosing team members affects a project team's makeup and functions as a major factor in how well it performs. The knowledge, teamwork, and synergy of

the team members are crucial to a project's success. For the project to succeed, it is crucial to choose the proper people who have the necessary aptitude, wisdom, and traits. There are several crucial elements in the selecting process for team members. Project managers must first determine the precise roles and duties needed for the project. This aids in establishing the prerequisite knowledge, abilities, and expertise required for each role. To direct the hiring process, precise job descriptions and expectations are established. The next step is to evaluate potential candidates using a methodical way. To examine individuals' technical proficiency, problem-solving skills, and relevant experience, this may involve analyzing resumes, conducting interviews, and giving applicable evaluations or tests. It's crucial to take into account a candidate's communication skills, collaborative abilities, adaptability, and cultural fit with the project team in addition to their technical qualifications. When choosing team members, compatibility are crucial collaboration and considerations.

Project success depends on the team members' ability to collaborate well, balance each other's strengths and limitations, and promote a positive team environment. Therefore, it is crucial to assess individuals' interpersonal abilities, communication preferences, and prior experiences working in teams when deciding whether or not they are a good fit for the project team [5]–[7]. The diversity of the team is a crucial factor as well. A diverse workforce can produce creative solutions because they bring a range of viewpoints, concepts, and methods to the table. Therefore, efforts should be taken to ensure that the team members' backgrounds, experiences, and areas of expertise are diverse. Transparency, justice, and equal opportunity should be upheld throughout the selecting process. Candidates should be informed of the selection criteria in detail, and judgments should be based on unbiased assessments and evaluations. In conclusion, choosing the right team members is a crucial step that directly affects a project's success. Project managers can create a high-performing team that can successfully complete projects by carefully considering the unique requirements of each project, evaluating candidates' technical skills, interpersonal skills, and cultural fit, and encouraging diversity within the team.

### Vol 9, Issue 9S, September 2023

#### DISCUSSION

#### **Team Member Selection**

The process of choosing team members is essential to creating a productive and high-performing team. The qualifications, aptitudes, and compatibility of a team's members play a critical role in the accomplishment of a project or organization. A methodical and deliberate process must be used when choosing team members. The following factors and actions should be taken into account when choosing team members: Roles and responsibilities definition Establish the roles and duties required for the project or team in the beginning. Establish the precise knowledge, ability, and experience needed for each function. This makes it easier to pinpoint the precise qualities to seek for in possible team members. Determine the desired competencies. Determine the skills and qualities necessary for the team or project to succeed. Technical expertise, problem-solving prowess, communication skills, leadership traits, flexibility, and teamwork are a few examples. Create a list of desirable skills that will serve as a guide for the hiring process.

Examine resumes and applications. Consider the applications, resumes, and other materials supplied by prospective team members. Look for credentials. encounters, and accomplishments that fit the job's needs and ideal candidates. Interview candidates to see whether they are a good fit for the team. Prepare a list of questions that probe their prior experiences, problem-solving techniques, capacity for cooperation, and agreement with the project's goals. Assess their interpersonal skills, disposition, and cultural fit with the team using the interviews. Analyze the dynamics of the current team and how prospective team members will fit in while evaluating team compatibility. Examine whether or not they mesh well with the team's culture, values, and working method. Look for people who can work well with others, foster a supportive team atmosphere, and enhance the skills of the current team members [6]–[8].

Consider the candidates' relevant experience and industry knowledge while evaluating their qualifications. Examine how well they have performed in the past on projects that are similar, how well they can handle difficulties, and how well they have delivered outcomes. Experience offers real-world knowledge and the capacity to mentor and direct other team members. Think about Diversity and Inclusion: Adopt diversity and inclusion by taking into account candidates with different backgrounds, viewpoints, and experiences. A varied workforce offers a variety of thoughts, originality, and ways to tackling issues. In order to encourage innovation and inclusive decisionmaking, make sure the team represents a diverse range of genders, ethnicities, backgrounds, and expertise.

Request References and Recommendations. Speak with the candidates' references to learn more about their past performance, work ethic, and teamwork skills. A candidate's strengths, shortcomings, and fit for the team can all be learned from recommendations from reliable sources. Analyze Candidates' Motivation and Commitment. Analyze candidates' motivation, zeal, and dedication to the task or team. Look for people who have a strong work ethic, a genuine interest in the job, and a desire to contribute to the team's success. Evaluate their long-term dedication and compatibility with the undertaking's or organization's objectives. Based on the evaluation of applicants, choose the team members at the end. Inform the chosen applicants of the choice and walk them through a thorough onboarding procedure. To facilitate a seamless transition into the team, make roles, responsibilities, expectations, and team dynamics clear during onboarding. Organizations can create a cohesive, effective team by using a strict and careful selection procedure for team members. The correct team members support a productive workplace, good teamwork, and the accomplishment of project goals [9], [10].

### Managing the Team

A key component of effective organizational and project management is team management. The team needs to be watched over and led in order to maximize productivity, engagement, and alignment with project objectives. It calls for a blend of interpersonal, leadership, communication, and motivational abilities. The following are crucial ideas and methods for leading a team: Establish clear and defined goals for the team as a whole as well as for each team member. deadlines. Project goals, deliverables, and performance standards should all be made clear. Make sure the team members are aware of their tasks and roles within the project. Foster open and honest dialogue among team members for effective communication. Keep channels of communication open and frequent so that you may share information, give updates, and address any issues or concerns.



### Vol 9, Issue 9S, September 2023

Encourage two-way conversation, respect for differing viewpoints, and active listening.

Show the team that you are a supportive and approachable leader. Give team members instruction, mentorship, and guidance. Provide assistance as required and foster a welcoming environment where team members can freely ask for assistance or share ideas. Promote a positive team culture by organizing team-building exercises. Promote teamwork, respect, and trust among teammates. Encourage a feeling of community and provide opportunities for team members to interact, form bonds, and promote cooperation. Make sure that everyone on the team is aware of their specific tasks, duties, and areas of accountability. To prevent confusion or overlapping tasks, specify each team member's area of responsibility in detail. Throughout the project, periodically review and update roles as necessary. Delegating duties and responsibilities helps team members feel more empowered. Allow team members the freedom to decide for themselves and take responsibility for their job. Have faith in their skills and, when necessary, offer help and direction. Establish performance benchmarks and routinely evaluate team members' performance. Give them enlightening criticism and thank them for their accomplishments. Offer opportunities for development and swiftly address any performance concerns.

Deal with team disagreements promptly and effectively. To resolve disputes and come up with winwin solutions, promote courteous and open conversation. If required, act as a mediator, and encourage a cooperative strategy for resolving disputes. Maintain team members' motivation and engagement by acknowledging their contributions and offering them chances for professional advancement. Promote innovation, creativity, and a sense of ownership for the project. Encourage an environment at work that is upbeat and encourages a sense of fulfillment. Foster an environment where constant development is valued within the team. Encourage team members to discuss their experiences, novel concepts, and recommendations for process improvements. To improve the team's capabilities, offer opportunities for training, knowledge exchange, and professional development. Project managers may maximize the potential of their teams and ensure the success of their projects by employing effective team management. A successful team requires strong

leadership, transparent communication, unambiguous expectations, and support.

### Allocate Resources to Project Plan

A crucial component of project management is allocating resources to a project plan. It entails figuring out the resources that are required, estimating how much of them are needed, and then efficiently allocating and scheduling them to the tasks and activities in the project plan. Resource allocation makes ensuring that the appropriate resources are available when they're needed to complete tasks and accomplish project goals. A project plan's resource allocation should take into account the following factors and actions:

Determine Resource Needs: Begin by determining the different types of resources required for the project. This includes physical resources equipment, buildings, materials, people resources such as project team members, subject matter experts, and stakeholders, and financial resources budget, money. Calculate the estimated amount of each resource that will be needed to complete each task or activity in the project plan. This may entail making an estimation of the number of team members' hours or work, the quantity of supplies or equipment needed, and the financial resources required to acquire them. Assess the availability of resources and any restrictions on their availability. Consider elements including team accessibility, their knowledge members' and experience, the availability of equipment, and any restrictions imposed by the budget or procurement procedures. Take into account any potential resource use conflicts or overlaps.

**Resource Leveling and Smoothing:** Eliminate resource conflicts or imbalances to improve resourcedistribution. Resource leveling modifies task dependencies, durations, or resource assignments to eliminate or lessen resource overloads or underutilization. To overcome resource conflicts, resource smoothing includes modifying resource assignments while maintaining fixed task durations.

Assign Resources to Tasks: Assign the identified resources to the project plan's detailed tasks or activities. Ascertain that each task has the resources assigned to it that are required based on the anticipated needs and availability. When assigning tasks, consider the resources' availability, talents, and experience.

**Create a Resource Timetable:** Create a timetable for your resources that explains how they will be

## Vol 9, Issue 9S, September 2023

distributed over time. This schedule ought to specify the times and durations at which each resource will be devoted to certain jobs or activities. Make sure that assignments resource match the project's dependencies and timetable. Throughout the project execution phase, keep an eye on how your resources are being used. Keep track of how resources are actually being used in comparison to the intended allocations. Take corrective action if necessary after identifying any deviations or problems. To handle shifting project demands or priorities, reallocate resources or modify resource assignments as necessary.

To maximize resource usage and project performance, regularly analyze resource allocation and make necessary adjustments. Take into account any modifications to the project's scope, priorities, or resource availability that would necessitate adjusting the resource allocation. Look for ways to improve resource use efficiency and reduce waste. Ensure efficient communication and coordination between project team members with reference to resource allocation. Update the team on any changes to the resource allocation, deadlines, and the assigned resources. Encourage cooperation and information exchange to guarantee efficient resource use. As the project develops, adjustments may be required because resource allocation is a dynamic process. Keep an open mind and be ready to adjust resource allocations in response to shifting project needs, unexpected occurrences, or insights from earlier phases. Project managers may maximize resource usage, control project costs, and make sure the correct resources are available at the right time to support successful project execution by wisely allocating resources to the project plan. To achieve effective resource allocation throughout the project lifespan, careful planning, constant monitoring, and flexibility are necessary.

### **Relation between Project Parties**

The interactions and linkages between the many people and organizations involved in a project are referred to as the relationship between project parties. The project owner or client, the project manager, the project team, and additional stakeholders like suppliers, contractors, and regulatory agencies are examples of these parties. The interaction between these parties is vital to the project's success and can have a big impact on communication, teamwork, and ultimate project results. The following are some significant facets of the interactions between project parties:

**Relationship between Client and Project Manager:** The client, who originates and finances the project, and the project manager, who is in charge of carrying it out, have an important relationship. As the main point of contact, the project manager represents the client's interests and makes sure that their needs are met. A good client-project manager relationship depends on clear communication, mutual trust, and a knowledge of the project's objectives. Collaboration within the project team is essential to achieving project goals because it consists of people with a variety of responsibilities and specialties. To enhance information sharing decision-making, and communication channels should be developed and team members should have clear roles and responsibilities. Building a coherent team culture that values open communication, respect for one another, and teamwork develops fruitful connections between team members.

**Stakeholder Management:** Effective stakeholder management is essential to the success of any project. End users, residents of the community, representatives of the government, and other groups with an interest in or sway over the project are examples of stakeholders. Effective communication, resolving their concerns, and including them in the decision-making process are all essential to developing healthy relationships with stakeholders and ensuring that their demands are taken into account.

**Relationships with Suppliers and Contractors:** For resources, supplies, or specialized services, projects frequently depend on outside suppliers or contractors. Strong communication with these stakeholders is essential for on-time delivery, quality assurance, and cost control. A collaborative approach, clear contracts, and good communication all contribute to building trust and ensuring alignment with project goals.

**Regulatory and Governing Bodies:** Governing bodies frequently put numerous regulations and requirements on projects. It's crucial to establish connections with these organizations and adhere to their rules and regulations. To prevent delays or compliance difficulties, project managers should proactively interact with regulatory bodies, comprehend their expectations, and establish open channels of communication. Participating in the decision-making process with relevant project partners





### Vol 9, Issue 9S, September 2023

is known as collaborative decision-making. This strategy encourages ownership, agreement, and dedication to the project's results. Participating in decision-making with all interested parties fosters a variety of viewpoints, makes it easier to solve problems, and improves the quality of decisions.

**Conflict Resolution:** Conflicts may develop amongst project participants owing to disparate interests, viewpoints, or aims. To resolve conflicts in a constructive manner and sustain healthy relationships, effective conflict resolution strategies are required. To resolve conflicts fairly and equitably, it is necessary to have open lines of communication, engage in active listening, engage in mediation, and have bargaining skills.

**Feedback and Continuous Communication:** Maintaining healthy relationships among project parties requires frequent and open communication. Regular progress reports, feedback channels, and discussion forums develop trust, resolve worries, and encourage a sense of shared ownership and teamwork. project success, effective problem-solving, and better project outputs are all boosted by positive and cooperative relationships between project partners. Project managers may create a setting that encourages open communication, respect for one another, and teamwork. This environment will help all parties involved in the project forge lasting relationships.

#### CONCLUSION

Whether a project or an organization is successful is greatly influenced by the critical process of selecting team members. Each person's skills, experience, compatibility, and general fit with the project's goals and dynamics must be taken into account when choosing team members. A thorough and careful approach to team member selection can help businesses build high-performing teams that can provide outstanding results. Establishing clear roles responsibilities, assessing talents and and competencies, accounting for experience and expertise, and determining compatibility with the team and project culture are all necessary. The team will be more imaginative, creative, and receptive to a wider range of opinions if diversity and inclusion are prioritized. There should be clear communication during the selection process as well as open and transparent engagement to ensure that expectations are met and that both the company and the chosen team

members are aware of their obligations and responsibilities. The success of the selected team members depends heavily on the team manager's leadership qualities, support, and guidance. By cultivating a healthy team culture, fostering a supportive work environment, and giving team members more autonomy, managers can increase team cohesion, motivation, and productivity. Team members must be given every opportunity to grow and develop by routinely receiving constructive criticism, performance-based evaluations, and opportunities for growth. By praising and rewarding both individual and group achievements, an excellence culture is further strengthened and team morale is raised. In the end, selecting the best team members is a process that is ongoing, and adjustments may be needed as the project progresses or as new requirements emerge. By routinely reviewing and adjusting the team makeup, organizations can make sure they have the right balance of skills and expertise to meet shifting project difficulties and generate effective results.

#### **REFERENCES:**

- M. Oh en S. Choi, The competence of project team members and success factors with open innovation, *J. Open Innov. Technol. Mark. Complex.*, 2020, doi: 10.3390/JOITMC6030051.
- [2] A. A. Al-Tit, The impact of AMO-HR systems on proactive employee behavior: The mediating contribution of leader-member and team-member exchange, *Int. J. Eng. Bus. Manag.*, 2020, doi: 10.1177/1847979020947236.
- [3] V. Martínez-Tur *et al.*, Reciprocity of trust between managers and team members, *Pers. Rev.*, 2020, doi: 10.1108/PR-08-2018-0319.
- [4] K. Lee, The joint effects of leader-member exchange and team-member exchange in predicting job crafting, *Sustain.*, 2020, doi: 10.3390/SU12083283.

[5] H. H. M. Tse en M. T. Dasborough, A study of exchange and emotions in team member relationships, *Gr. Organ. Manag.*, 2008, doi: 10.1177/1059601106293779.

[6] S. C. Hsu, K. W. Weng, Q. Cui, en W. Rand, Understanding the complexity of project team member selection through agent-based modeling, *Int. J. Proj. Manag.*, 2016, doi: 10.1016/j.ijproman.2015.10.001.

[7] M. C. Arnold, R. L. Hannan, en I. D. Tafkov, Team member subjective communication in homogeneous and heterogeneous teams, *Account. Rev.*, 2018, doi: 10.2308/accr-52002.

Proceedings of Conference on Construction Management



leveloping

# International Journal of Engineering Research in Mechanical and Civil Engineering (IJERMCE)

## Vol 9, Issue 9S, September 2023

- [8] C. J. Wang en L. Y. Wu, Team member commitments and start-up competitiveness, J. Bus. Res., 2012, doi: 10.1016/j.jbusres.2011.04.004.
- [9] I. Zdonek, M. Podgórska, en B. Hysa, The Competence for Project Team Members in the Conditions of Remote Working, *Found. Manag.*, 2017, doi: 10.1515/fman-2017-0017.
- [10] M. C. Arnold, R. L. Hannan, en I. D. Tafkov, Mutual monitoring and team member communication in Teams, *Account. Rev.*, 2019, doi: 10.2308/ACCR-52659.

connecti

### Vol 9, Issue 9S, September 2023

## Steel Structure Cost Estimate: Assessing the Financial Investment

Ms. Appaji Gowda Shwetha

Assistant Professor, Department Of Civil Engineering, Presidency University, Bangalore, India Email Id:shwetha.a@presidencyuniversity.in

ABSTRACT: The important data and conclusions related to evaluating the cost of a steel structure project are succinctly summarized in the chapter of a steel structure cost estimate. It emphasizes the key features of the cost estimation procedure and the estimate that is produced. Here is an illustration of an chapter for a cost estimate on a steel structure. The cost estimation process for a steel structural project is summarized in this chapter. Based on project parameters and design requirements, the estimation's goal was to ascertain the estimated costs related to building a steel structure. Various elements, including material costs, labor costs, equipment costs, and other project-related expenses, were taken into account during the cost estimation gave a preliminary high-level evaluation of the project's expenses while taking the project's size, complexity, and historical data into account. The specific parts of the steel structure, such as the structural members, connections, finishes, and related installation requirements, were thoroughly examined as part of the bottom-up estimating process

KEYWORDS: Account, Costs, Estimate, Project, Structure.

### INTRODUCTION

The planning and budgeting of building projects using steel structures heavily depends on the cost estimation of those structures. Steel is a popular material because of its strength, durability, and adaptability in a variety of construction applications. Finding the costs related to the purchase, manufacturing, installation, and finishing of steel components is part of the cost estimation process for steel constructions. Analyzing the costs associated with the design, production, shipping, and installation of steel components is necessary for cost assessment of steel structures. This estimation procedure is essential for assessing a project's financial viability, creating a reasonable budget, and guaranteeing effective resource allocation [1], [2]. The estimate took into account variables like the cost of steel, labor rates, subcontractor fees, and inflation and contingency allowances. In addition, any particular project requirements were taken into account, such as the need for specialty coatings, seismic design considerations, or unusual structural arrangements. The finished cost estimate for the steel structure project is shown, together with any specific assumptions or estimating method restrictions, as well as the estimated overall cost and cost breakdown by major components. The estimate forms the foundation

for the project's financial planning, resource allocation, and budgeting. It aids in decision-making throughout the course of the project by giving stakeholders a grasp of the anticipated costs.

### Key Factors for Cost Estimation of Steel Structures

**Design and Engineering:** Steel structure cost estimation starts with the design stage. The price is influenced by the steel structure's size, complexity, and configuration. The cost estimate includes the design and engineering expenses for the structural analysis and detailing of steel components.

**Material Costs:** A large portion of the total cost estimate is made up of steel material costs. Considerations include the type, grade, and quantity of steel needed, as well as related costs such coatings, fire protection, and corrosion control measures. Market factors including changes in supply and demand have an impact on steel prices.

**Fabrication:** The process of creating completed steel products like beams, columns, trusses, and plates from raw steel resources is known as fabrication. The cost estimate takes surface preparation, welding, cutting, and shaping costs into account. The cost is influenced by how intricate and complex the fabrication process is. Cost estimation takes into account the logistics and transportation required to get fabricated steel components from the manufacturing facility to the



### Vol 9, Issue 9S, September 2023

construction site. The price of transportation is impacted by elements like distance, handling equipment, unique transportation needs, and any required permissions or escorts [3], [4].

**Installation:** Skilled manpower, specific tools, and techniques are needed for the installation of steel structures. Costs for site preparation, lifting and rigging, bolting or welding, connection details, and quality check during installation are all included in the cost estimate.

**Coatings and Finishing:** Steel constructions frequently need coatings and finishes for protection, aesthetics, or unique practical needs. The cost estimate accounts for costs associated with protective coatings such as galvanizing, fireproofing, paint systems, and surface treatments.

**Project Management and Overhead:** The cost estimate includes general conditions pertaining to the building of steel structures as well as project management fees, overhead charges, and conditions. This covers office overhead, site management, security precautions, insurance, and other ancillary costs related to project execution.

**Contingencies:** To account for unforeseen events or changes that can occur during the construction process, contingencies are incorporated in the cost estimate. It acts as a safety net to handle unanticipated circumstances, design modifications, or scope changes. The availability of comprehensive project information, correct material pricing, cooperation with steel fabricators, and expertise in estimating comparable projects all play a role in how accurate the steel structure cost estimate will be. In order to maintain alignment between the cost estimate and the actual costs incurred, regular monitoring and updates are required throughout the project lifespan.

Project stakeholders may make wise decisions, distribute resources effectively, and successfully manage project finances by precisely predicting the cost of steel structures. The efficient execution of projects, adherence to budgets, and the timely completion of steel structure construction projects are all influenced by well-prepared cost estimates. The important data and conclusions related to evaluating the cost of a steel structure project are succinctly summarized in the chapter of a steel structure cost estimate. It emphasizes the key features of the cost estimation procedure and the estimate that is produced. Here is an illustration of an chapter for a cost estimate on a steel structure: The cost estimation process for a steel structural project is summarized in this chapter. Based on project parameters and design requirements, the estimation's goal was to ascertain the estimated costs related to building a steel structure. Various elements, including material costs, labor costs, equipment costs, and other project-related expenses, were taken into account during the cost estimation process [5]–[7].

Top-down and bottom-up estimating methods were combined in the estimate methodology. Top-down estimation gave a preliminary high-level evaluation of the project's expenses while taking the project's size, complexity, and historical data into account. The specific parts of the steel structure, such as the structural members, connections, finishes, and related installation requirements, were thoroughly examined as part of the bottom-up estimating process. The estimate took into account variables like the cost of steel, labor rates, subcontractor fees, and inflation and contingency allowances. In addition, any particular project requirements were taken into account, such as the need for specialty coatings, seismic design considerations, or unusual structural arrangements.

The finished cost estimate for the steel structure project is shown, together with any specific assumptions or estimating method restrictions, as well as the estimated overall cost and cost breakdown by major components. The estimate forms the foundation for the project's financial planning, resource allocation, and budgeting. It aids in decision-making throughout the course of the project by giving stakeholders a grasp of the anticipated costs. In general, the cost estimation method offers insightful information about the project's financial elements. It enables those involved in the project to take wellinformed judgments, determine whether it is financially feasible, and guarantee efficient cost control throughout the building process.

#### DISCUSSION

### **Steel Structure Cost Estimate**

An exhaustive analysis of the costs connected with the design, manufacture, shipping, and installation of a steel structure is a steel structure cost estimate. It entails calculating the expenses related to material procurement, steel component production, delivery to the construction site, and structure erection. For steel structural projects, accurate cost estimation is essential for budgeting, resource allocation, and financial



### Vol 9, Issue 9S, September 2023

decision-making. The engineering and design phase is where the cost estimation process starts. The cost of the steel structure is influenced by its complexity, size, and particular specifications. The cost includes design expenses, engineering calculations, and architectural drawings. A large portion of the total estimate is made up of steel material costs. There are expenditures related with coatings, fire protection, and corrosion control methods, as well as the type, grade, and quantity of steel needed for the construction.

Costs associated with fabrication include the production and shape of steel parts including beams, columns, trusses, and plates. Surface preparation, drilling, welding, and cutting are all involved. The cost of fabrication is influenced by the components' complexity and intricate design as well as the level of precision needed. Logistics and transportation costs are included in the cost estimate for moving fabricated steel parts from the production facility to the construction site. The price of transportation is impacted by elements like distance, handling equipment, unique transportation needs, and any required permissions or escorts [8], [9]. Skilled manpower, specific tools, and techniques are needed to install a steel structure. Costs for site preparation, lifting and rigging, bolting or welding, connection details, and quality checking during the installation process are all included in the estimate. Steel constructions frequently need coatings and finishes for protection, aesthetics, or unique practical needs. The cost estimate takes into account the costs for protective coatings such as galvanizing, fireproofing, paint systems, and surface treatments. Costs for general overhead, project management fees, and indirect costs related to the building of the steel structure are all included in the estimate. This covers office overhead, site management, security precautions, insurance, and other ancillary costs. The estimate includes contingencies to cover unanticipated events or changes that may arise during construction. It acts as a cushion to handle unforeseen circumstances, design modifications, or scope alterations. Having a thorough understanding of the project specs, working with steel fabricators, researching steel prices on the market, and having experience estimating similar projects are all necessary for accurate cost projection. Throughout the course of the project, the cost estimate must be continually reviewed and updated to make sure it remains accurate. Project stakeholders may make wise judgments, allocate resources efficiently, and manage

project finances with the help of an accurate steel structure cost estimate. It encourages effective project management, budget adherence, and the prompt completion of steel structure projects. The thorough breakdown of all expenditures related to a construction project is included in the detailed cost estimate. It offers a thorough examination of all project-related costs, including those for materials, labor, equipment, subcontractors, overhead, and any other costs associated with project execution Figure 1.

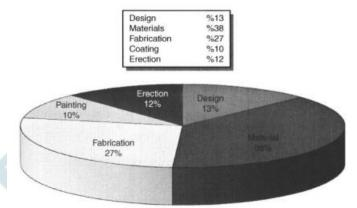


Figure 1: Represting the percentage of cost for steel structures [Research Gate].

#### **Important Factors**

**Costs of Materials:** All the materials needed for the project, including concrete, steel, lumber, roofing materials, fixtures, fittings, and finishes, are thoroughly evaluated in the estimate. It entails acquiring precise price data and accounting for quantities in accordance with project needs and design specifications.

Labor Expenses: The salary, benefits, and taxes related to the project's employees are included in the labor expenses. The estimate uses the appropriate labor nates while taking into account the amount of labor hours needed for each task or activity. It considers the many trades and levels of expertise used in the construction process. Equipment costs are expenses incurred when using tools, cars, and other construction equipment. The calculation takes fuel costs, maintenance expenses, depreciation, and equipment rental fees into account. It takes into account how long and how hard the project's equipment was used. Costs for subcontractors are factored into the estimate if they are working on the project. For specialized projects or specific jobs, this

Proceedings of Conference on Construction Management



## Vol 9, Issue 9S, September 2023

entails getting proposals or bids from subcontractors and accounting for their fees, supplies, and labor costs. **Costs Associated With Overhead:** Costs Associated with Overhead include indirect project expenses such as office space, utilities, administrative employees, insurance, licenses, and project management fees. To make sure they are properly accounted for, the estimate involves a thorough evaluation of these expenses. Contingencies are built into the estimate to provide for unforeseen circumstances, scope modifications, or unanticipated cost swings. It acts as a cushion to handle uncertainties and assists in reducing risks all throughout the project.

**Profit Margin:** To cover the company's targeted profit and take into account business costs and risks, the full cost estimate includes a profit margin or markup. This guarantees that the estimate accurately represents the client's entire cost.

Documentation and Assumptions: The estimate is backed up by thorough chapterwork, which includes a breakdown of expenses, assumptions that were made throughout the estimation process, and any qualifications or exclusions. This aids in giving the client transparency and clarity. A solid understanding of the project requirements, reliable information, and coordination with suppliers and subcontractors are the foundations of a well-prepared detailed cost estimate. Making educated financial decisions and limiting expenses during project execution are made possible by routinely reviewing and updating the estimate. The comprehensive cost estimate acts as the cornerstone for financial planning, contract negotiations, and project budgeting. It enables project stakeholders to fully comprehend the project's financial elements, make wise decisions, and guarantee the project's success and viability on a financial level.

### **Cost Estimate to Project Control**

By acting as a starting point for monitoring, managing, and controlling project spending, the cost estimate plays a critical part in project control. It gives project managers a benchmark to compare actual expenses against, allowing them to evaluate the project's financial performance and make the necessary modifications to maintain cost control and budget adherence. Key things to keep in mind while using the cost estimate for project control. Throughout the project, real costs are assessed in relation to the cost estimate as a benchmark. Project managers can quickly resolve any deviations or variances by regularly analyzing and comparing actual costs against expected expenditures. Project managers can do variance analysis to determine the causes of cost variances by comparing actual costs to expected expenses. This analysis aids in identifying if the variances are the result of modifications to the scope, changes in resource usage, productivity, or external variables. It enables project managers to behave appropriately and make wise choices to keep costs under control.

The cost estimate gives the project's intended budget. Project managers use it as a guide to manage spending and make sure the project stays within the approved spending limit. Cost tracking identifies any budgetary deviations so that any necessary modifications can be made to manage costs and avoid cost overruns. Project managers can predict the anticipated project costs for the remaining time by combining the cost estimate, actual cost data, and variance analysis. This forecast aids in making proactive decisions, allocating resources, and modifying project plans to stick to budgetary constraints. Cost estimation is essential for managing changes to the project's requirements or scope during change management. Project managers assess the financial effects of changes by contrasting the estimated costs of the original scope with the expected costs of the suggested revisions. This study aids in determining whether to approve or mitigate changes based on their potential financial impact. Cost estimates are used as a starting point for performance indicators like Cost Performance Index (CPI) and Cost Variance (CV) that are connected to project cost control. These indicators give project managers information about the project's efficiency and financial health, allowing them to evaluate performance, pinpoint areas for improvement, and take remedial action as needed.

A technique for integrating the performance of cost, schedule, and scope, the cost estimate is a key part of EVM. Project managers can evaluate the development, effectiveness, and cost performance of the project by comparing the planned value (PV), earned value (EV), and actual cost (AC). EVM assists in estimating project completion costs and locating areas that require remedial action. Project managers can monitor expenses, spot trends, and take preventative action to keep the project on budget by using the cost estimate for project control. It enables efficient cost control, guarantees budget adherence,



## Vol 9, Issue 9S, September 2023

and aids in the project's successful completion within the specified financial restrictions.

### **Economic Analysis of Project Cost**

A project's financial ramifications and economic viability are assessed as part of an economic study of project expenses. By taking into account the project's wider economic aspects, hazards, and advantages, it goes beyond the simple cost projection. The goal is to determine whether the project offers a favorable return on investment and whether its advantages exceed its drawbacks. This analysis contrasts the project's expenses with anticipated advantages. To evaluate their net value, it entails putting both the advantages and the costs into monetary terms. The project is deemed economically viable if the benefits outweigh the expenses. Time worth of Money. Economic research takes into consideration the fact that money's worth changes over time as a result of inflation, interest rates, and the opportunity cost of capital. In order to make meaningful comparisons, it employs strategies like discounting to bring future costs and benefits to their present worth. Net Present Value (NPV) is a financial statistic used to assess the profitability of a project. It determines the difference between the projected cash inflows and outflows over the course of the project's existence. A project is financially viable if the NPV is positive.

Internal Rate of Return (IRR) is yet another monetary indicator that assesses how profitable a project is. It stands for the discount rate at which a project's NPV is equal to zero. The project is regarded as economically acceptable if its IRR exceeds the needed rate of return. Sensitivity analysis measures how sensitive a project is to changes in important factors like costs, revenues, and discount rates. It enables risk mitigation strategies and aids in identifying the crucial elements that could have a substantial impact on the project's financial viability. The length of time it will take for project cash inflows to reimburse the project's initial investment is known as the payback period. It helps determine the project's liquidity and risk as well as how quickly positive returns will be generated. Economic analysis comprises a thorough assessment of the risks and uncertainties associated with a project. Identifying potential risks, calculating their likelihood and influence on costs and benefits, and adding risk mitigation techniques into the analysis are all necessary steps in this process. Comparative analysis entails contrasting the financial viability of several

project alternatives or scenarios. By weighing their prices, advantages, risks, and anticipated returns, it aids in choosing the most financially viable alternative.

The financial viability and desirableness of a project are both significantly impacted by the economic analysis of project expenses. It helps decision-makers make wise investment decisions, ensure efficient resource allocation, and assess the project's potential influence on the organization's bottom line. Stakeholders can assess the project's capacity to produce profitable returns and contribute to long-term sustainability and success by taking into account both the costs and the economic rewards.

### Work Breakdown Structure (WBS)

The project deliverables are broken down into smaller, easier-to-manage parts using a Work Breakdown Structure (WBS). It provides a disciplined framework for planning, carrying out, and controlling project operations by breaking down the project work into more manageable, logical portions. The WBS offers a visual depiction of the project's work packages, subtasks, and deliverables and assists in breaking down the project scope into manageable tasks. The following are crucial ideas to comprehend regarding the Work Breakdown Structure (WBS). Organizing the WBS in a hierarchical manner entails starting with the highest-level deliverables and subsequently reducing them down into smaller components. Major Deliverables, work packages, subtasks, and individual activities are often arranged in decreasing order of importance, starting with the project itself.

The WBS focuses on the end products, outcomes, or results that must be attained since it is deliverableoriented. A specific deliverable or component that contributes to the overall project objectives is represented by each level of the WBS. Decomposition is the process of dividing the project scope into more manageable, smaller chunks. It entails breaking down deliverables into smaller units called work packages and sub deliverables, which can then be broken down even further into individual tasks or activities. The WBS lays the groundwork for scope control by distinctly outlining the project's boundaries. Any modifications or additions to the project scope can be compared to the WBS to ascertain how they will affect the work packages and deliverables. The WBS aids in determining how much time and resources will be needed for a project. By dividing the project into



## Vol 9, Issue 9S, September 2023

smaller parts, it is possible to estimate the time, effort, and resources required for each work package or task with greater accuracy.

The WBS offers a structure for setting up and allocating duties within the project team. It is possible to designate individual team members to each work package or subtask, facilitating coordination and accountability. WBS as a Foundation for Scheduling and Cost Estimation. The WBS is used as a foundation for scheduling and cost estimation of projects. The ability to correlate anticipated durations. dependencies, and cost estimates with each work package or job in the WBS allows for the formulation of a comprehensive project plan. A degree of management control for a group of work packages is represented by control accounts, which are management control points in the WBS. At particular management levels, control accounts assist in tracking and regulating the performance, costs, and progress of projects. A key tool in project management, the activities Breakdown Structure (WBS) offers a formal method for decomposing the project scope and organizing project activities. It makes it possible to plan, allocate resources, track progress, and manage scope effectively, all of which help projects be completed successfully.

### CONCLUSION

In conclusion, a cost estimate for steel structures is an essential part of organizing and carrying out steel building projects. Effective resource allocation, realistic budgeting, and informed decision-making are all made possible by accurate and thorough cost estimation. The chapter of a steel structure cost estimate provides a concise summary of the crucial information and findings relevant to assessing the cost of a steel structure project. It highlights the salient characteristics of the cost assessment process and the resulting estimate. An example of an chapter for a cost estimate for a steel construction is shown here: This chapter provides a summary of the cost estimation procedure for a steel structural project. The estimation's objective was to determine the expected costs associated with constructing a steel structure based on project factors and design specifications. The cost estimation procedure took into account a number of factors, including material costs, labor costs, equipment costs, and other project-related charges. The estimate methodology blended top-down and

bottom-up estimating techniques. Top-down estimation provided a high-level preliminary assessment of the project's costs while taking into consideration its size, complexity, and previous data. As part of the bottom-up estimate approach, the various components of the steel structure, such as the structural members, connections, finishes, and associated installation needs, were carefully analyzed. The estimate included in things like the price of steel, labor costs, subcontractor fees, inflation allowances, and contingency funds.

### **REFERENCES:**

- Y. S. Mohamed, H. M. Shehata, M. Abdellatif, en T. H. Awad, Steel crack depth estimation based on 2D images using artificial neural networks, *Alexandria Eng. J.*, 2019, doi: 10.1016/j.aej.2019.10.001.
- [2] O. S. Alshamrani, Construction cost prediction model for conventional and sustainable college buildings in North America, J. Taibah Univ. Sci., 2017, doi: 10.1016/j.jtusci.2016.01.004.
- [3] G. Quaranta, C. Demartino, en Y. Xiao, Experimental dynamic characterization of a new composite glubam-steel truss structure, *J. Build. Eng.*, 2019, doi: 10.1016/j.jobe.2019.100773.
- [4] S. S. Hashemi, K. Sadeghi, A. Fazeli, en M. Zarei, Predicting the Weight of the Steel Moment-Resisting Frame Structures Using Artificial Neural Networks, *Int. J. Steel Struct.*, 2019, doi: 10.1007/s13296-018-0105-z.
- [5] O. Mirza, S. K. Shill, F. Mashiri, en D. Schroot, Behaviour of retrofitted steel structures using cost effective retrofitting techniques, *J. Constr. Steel Res.*, 2017, doi: 10.1016/j.jcsr.2016.12.026.
- [6] S. W. Jin, H. Ohmori, en S. J. Lee, Optimal design of steel structures considering welding cost and constructability of beam-column connections, *J. Constr. Steel Res.*, 2017, doi: 10.1016/j.jcsr.2017.03.020.
- H. Hou, H. Wang, G. Du, X. Jiang, B. Qu, en Y. Mou, A Life Cycle Cost Analysis for Pre-fabricated Steel Structure Buildings, *Prog. Steel Build. Struct.*, 2020, doi: 10.13969/j.cnki.cn31-1893.2020.03.015.
- [8] L. Meng, J. Lu, J. Tang, Q. Wang, Z. Liu, en G. Yu, A Mathematical Model for Cost Control of Steel Structure Pre-assembly, *Prog. Steel Build. Struct.*, 2019, doi: 10.13969/j.cnki.cn31-1893.2019.06.016.
- [9] F. Ranalli, F. Flager, en M. Fischer, A Ground Structure Method to Minimize the Total Installed Cost of Steel Frame Structures, *Int. J. Civ. Environ. Eng.*, 2017.

Vol 9, Issue 9S, September 2023

## A Brief Overview about Bidding, Tenders, and Contracts

Mr. Bhavan Kumar

Assistant Professor, Department Of Civil Engineering, Presidency University, Bangalore, India Email Id:bhavankumar.m@presidencyuniversity.in

ABSTRACT: Contracts, bids, and tenders are essential components of the planning and execution of building projects. An overview of these procedures and their importance to the construction sector is given in this chapter. Contractors submit their ideas through the bidding procedure in order to compete for a construction project. It entails asking for bids from qualified contractors and assessing their responses according to a number of criteria, including cost, experience, credentials, and project strategy. Through competitive bidding, project owners may choose the best contractor for their project, guaranteeing that it will fulfill their needs and goals. The formal offers or bids that contractors submit in response to a tender request are referred to as tenders. The contractor's suggested strategy, job scope, timetable, price, and terms and conditions are all fully described in the tender. To choose the best contractor for the project, project owners examine and assess the tenders. Contracts are written agreements between parties to a construction project that specify their respective legal rights, obligations, and duties. Contracts define the terms and circumstances under which the project will be carried out, including the project's scope, timeline, payment terms, risk distribution, and dispute resolution procedures. Contracts offer a framework for the law that safeguards the interests of all parties and supports the project's successful conclusion. The procedures for bidding, tendering, and contracting are essential for a number of reasons. First and foremost, they make it possible for project owners to request competitive bids and choose contractors based on their credentials, talents, and suggested pricing. This encourages fair competition and makes sure that a contractor who can carry out the project is chosen to receive the contract. Second, the tendering procedure gives project owners the chance to contrast various proposals and choose the most reasonably priced and technically competent option. Additionally, it offers accountability and openness in the procurement proc

KEYWORDS: Cost, Contractor, Construction, Project, Scope.

### INTRODUCTION

Contracts, bids, and tenders are essential components of the construction project procurement process. They entail the procedure of requesting proposals from suppliers or contractors, reviewing those offers, and creating contracts that are legally binding and set the terms and conditions of the project. These procedures and efficient guarantee openness, impartiality, administration of the project's procurement procedures. Contracts, bids, and tenders are all crucial components of the construction project procurement process. They offer a structure for choosing capable suppliers or contractors, negotiating costs, and setting up precise expectations and duties. These processes are governed by legal and contractual requirements and involve a number of parties, including the client, contractors, subcontractors, and suppliers [1], [2].

### Key Factors to Keep In Mind When Bidding, Tendering, And Contracting

Inviting suppliers or contractors to submit their bids in response to a tender or request for proposals (RFP) is known as the bidding process. Typically, the procedure involves promoting the opportunity, offering comprehensive project details, and laying out the submission requirements. The client can choose the best qualified contractor or supplier while it assures fair competition among interested parties.

**Tender Evaluation:** After receiving the bids or proposals, a tender evaluation process is carried out. This entails looking over and evaluating the submitted bids in accordance with predefined standards, including cost, technical proficiency, experience, and adherence to project objectives. Finding the most competitive and capable bidder or supplier is the goal of the evaluation process.

**Contract Negotiation:** Following the evaluation, a contract is negotiated with the chosen supplier or bidder. The terms and conditions, cost, work scope,



## Vol 9, Issue 9S, September 2023

project schedule, and any other pertinent contractual duties must all be completed at this point. Prior to signing a contract that is enforceable by law, the negotiation stage makes sure that all terms and conditions have been agreed upon by all parties.

**Contract Types:** There are many different types of contracts, including lump-sum agreements, unit pricing agreements, cost-plus agreements, and designbuild agreements. The requirements of the project, the distribution of risk, and the preferred mode of project delivery all influence the choice of contract type. Each style of contract has benefits, drawbacks, and implications for cost and schedule management.

**Contract Administration:** After the agreement has been made, this is a crucial step. This calls for handling change orders, settling conflicts, managing change orders, and making sure payments are made on time. Effective contract management assists in risk mitigation, project control, and project success.

**Legal and Regulatory Considerations:** Depending on the jurisdiction, different legal and regulatory frameworks may apply to bids, tenders, and contracts. To maintain compliance and reduce legal risks, it is essential to follow all applicable laws, rules, and industry standards throughout the procurement process [3], [4].

**Fairness and Transparency:** The contracting, tendering, and bidding procedures should be fair and handled ethically. This entails giving all qualified bids an equal chance to win the contract, protecting the privacy of sensitive data, and preventing conflicts of interest.

**Documentation and Record-Keeping:** The bidding, tendering, and contracting processes require extensive documentation and record-keeping. It supports efficient project management and communication, contributes to the preservation of a transparent audit trail, and offers proof of compliance. Construction projects can choose qualified suppliers or contractors, set up clear expectations, and reduce legal and financial risks by using a thorough and open procedure for bids, tenders, and contracts. These procedures aid in the project's successful completion and the accomplishment of its intended results. Contracts, bids, and tenders are essential components of the planning and execution of building projects. An overview of these procedures and their importance to the construction sector is given in this chapter. Contractors submit their ideas through the bidding procedure in order to compete for a construction

project. It entails asking for bids from qualified contractors and assessing their responses according to a number of criteria, including cost, experience, credentials, and project strategy. Through competitive bidding, project owners may choose the best contractor for their project, guaranteeing that it will fulfill their needs and goals.

The formal offers or bids that contractors submit in response to a tender request are referred to as tenders. The contractor's suggested strategy, job scope, timetable, price, and terms and conditions are all fully described in the tender. To choose the best contractor for the project, project owners examine and assess the tenders. Contracts are written agreements between parties to a construction project that specify their respective legal rights, obligations, and duties. Contracts define the terms and circumstances under which the project will be carried out, including the project's scope, timeline, payment terms, risk distribution, and dispute resolution procedures. Contracts offer a framework for the law that safeguards the interests of all parties and supports the project's successful conclusion. The procedures for bidding, tendering, and contracting are essential for a number of reasons. First and foremost, they make it possible for project owners to request competitive bids and choose contractors based on their credentials, talents, and suggested pricing.

This encourages fair competition and makes sure that a contractor who can carry out the project is chosen to receive the contract. Second, the tendering procedure gives project owners the chance to contrast various proposals and choose the most reasonably priced and technically competent option. Additionally, it offers accountability and openness in the procurement process. Contrarily, contracts specify the nature of the legal connection between the project owner and the contractor. They lay forth the terms, conditions, and expectations for the project, as well as any scope adjustments, price changes, and project milestones. Contracts assist in risk management and responsibility distribution, reducing conflict and ensuring that all parties are aware of their responsibilities. In conclusion, contracts, tenders, and bids are crucial steps in the construction process. They promote fair competition, help project owners choose the best contractor, and create a framework of law that regulates how the project is carried out. Successful project delivery, cost control, and the development of cooperative relationships amongst project



### Vol 9, Issue 9S, September 2023

stakeholders are all impacted by the management of these processes [5]–[7].

### DISCUSSION

#### Contracts

Contracts are legally enforceable agreements that specify the duties, obligations, and rights of the parties to a project or business deal. Contracts are essential in the contexts of construction and project management because they establish the terms and conditions for the supply of products and services, reduce risk, and guarantee project success. The parameters of the contract between the customer and the contractor, the subcontractor, the supplier, and the client are all outlined in the contract. They offer a structure for handling project connections, dividing up risks, and setting up specific expectations. Construction contracts are often written agreements that detail the nature of the work to be done, the project schedule, the terms of payment, the procedures for resolving disputes, and other important clauses.

#### **Contracts to Be Considered**

Contracts list all of the parties to the agreement, including the customer, suppliers, contractors, subcontractors, and any other pertinent stakeholders. The contract specifies in detail the rights, duties, and obligations of each party.

**Work Scope:** The contract specifies the range of work to be done, along with project deliverables, requirements, and performance standards. It makes sure that everyone involved is on the same page in terms of what needs to be delivered and the quality standards that must be reached.

Project Timeline: The project timeline, including start and end dates, milestones, and any other time-related duties, is established by the contracts. This aids in tracking development, assuring prompt delivery, and controlling expectations for project duration. Contractual agreements specify the terms of payment, including the set pricing structure, the payment schedule, and any clauses allowing for payment changes or variations. It clarifies the manner and timing of how and when parties will be paid for their labor or services.

**Risk Distribution:** Contracts distribute risks across the project's participants. It describes how these risks will be managed and who will be responsible for the associated costs or liabilities. Potential risks are identified, including those related to changes in scope, delays, faults, or unforeseen occurrences.

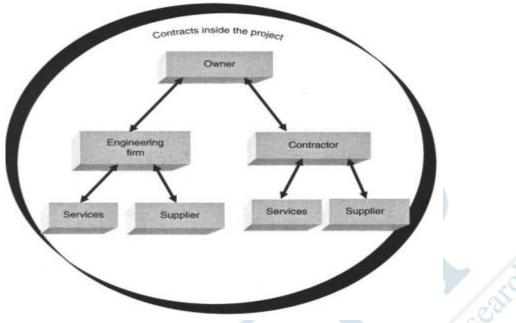
**Change Orders:** Contracts frequently have clauses addressing how to handle modifications to the initial scope of work. Change requests and approval procedures are outlined in change orders, making sure that any project adjustments are properly recorded and accepted by all parties. Contracts contain procedures for addressing disagreements that might occur throughout the project. This might cover clauses for arbitration, litigation, or mediation. Conflicts can be settled fairly and effectively with the use of procedures for dispute resolution that are well specified [8], [9].

Legal and Regulatory Compliance: Contracts must abide by all laws, rules, and industry standards that may be in effect. To ensure compliance and reduce legal risks, they should take into account legal requirements such as health and safety laws, building rules, and environmental standards. For managing project relationships, reducing uncertainty, and safeguarding the interests of all parties involved in building projects, contracts are an essential instrument. They offer a structure for efficient project management, conflict resolution, and communication. Contracts help to successfully complete construction projects by defining expectations, duties, and obligations clearly while reducing potential disagreements and legal problems Figure 1.

### The Measured Contract

A measured contract is a kind of building agreement where the contractor is paid according to the measured amounts of work that are finished. It is frequently employed in construction projects where it is challenging to specify the scope of work exactly or where modifications are anticipated throughout the project. In a measured contract, the contractor is often compensated based on predetermined unit rates for the actual amounts of work completed. By allowing for modifications in the scope of work and payment based on the actual quantities of work done, measured contracts offer flexibility in building projects. When the project's scope is not clearly defined or when changes are anticipated as a result of design revisions, unforeseen circumstances, or changes in project requirements, this sort of contract is frequently employed.





## Vol 9, Issue 9S, September 2023

Figure 1: Represting the Contracts structure inside the project [Research Gate].

### **Key Factors for Measuring Contracts**

Work Measurement: Under a measured contract, the contractor must measure and quantify the work they do using specific units of measurement. Depending on the type of job, this could comprise areas, volumes, lengths, or other pertinent units. Usually, a designated individual, such as a quantity surveyor or an engineer, performs the measurement.

Unit Rates: In measured contracts, the payment for each measurable quantity of work is calculated using predefined unit rates. During the contract negotiation stage, the unit prices are agreed upon by the client and the contractor. Based on variables including labor, materials, equipment, overheads, and profit margins, they reflect the pricing for particular goods or services. Calculating the value of the work involves multiplying the measured amounts of work that the contractor completed by the applicable unit rates. The basis for paying the contractor is established by this. Depending on the negotiated payment plan, the valuation is often performed at regular intervals, such as monthly or quarterly. Measured contracts take into account variations and modification orders that can occur during the project. The contract usually includes a system for valuing and pricing these deviations if the scope of the work needs to be changed or more work

is needed. For the additional or altered work, the unit rates may be revised, or new prices may be negotiated. **Payment Requests:** In accordance with the measured amounts of work finished, the contractor presents payment requests or requests for interim payments. These applications provide specifics on the work done during the designated time frame, including measured quantities, unit rates, and the valuation that resulted. Before paying the contractor, the client examines and confirms the payment applications.

Measurement Disputes: The contract may contain provisions for resolving measurement disputes in the event that disagreements arise regarding the measured quantities or the value of the job. This could entail a procedure of measurement rechecks, impartial evaluations. or alternate conflict resolution procedures. Accurate documentation and recordkeeping of the measured quantities, unit rates, and payment requests are necessary for measured contracts. In addition to facilitating appropriate auditing and financial management throughout the project, this ensures transparency and responsibility. By allowing for modifications in the scope of work and payment based on the actual quantities of work done, measured contracts offer flexibility for building projects. They provide a transparent and equitable system for valuing and paying contractors while



## Vol 9, Issue 9S, September 2023

accommodating alterations and modifications that can occur throughout the project. To ensure successful execution and prevent disputes, it is crucial to have defined measuring and valuation methods in place, in addition to efficient contract administration.

#### **The Lump-Sum Contract**

A lump-sum contract is a kind of building agreement where the contractor consents to finish a certain scope of work for a set fee. In a lump-sum agreement, the client pays the contractor a predetermined lump sum sum when the project or predetermined milestones have been satisfactorily completed. When the project's criteria and scope are clearly defined and all potential risks are taken on by the contractor, this sort of contract is frequently used. By providing a fixed fee for a specified scope of work, lump-sum contracts bring clarity and certainty to building projects. When the project requirements and specifications are thoroughly recorded and there is little chance of significant changes or deviations occurring during the course of the project, this sort of contract is frequently used.

#### Key Factors for Lump-Sum Contracts

**Fixed Cost:** The lump-sum agreement establishes a fixed cost for the entire range of work. This indicates that independent of any potential cost variations or adjustments to the project's circumstances, the client pays the contractor a set amount. The contractor is in charge of controlling expenses and completing the project within the predetermined spending limit. The deliverables, requirements, and specifications of the project must be outlined in detail in the scope of work for lump-sum contracts. The agreed-upon pricing is based on the scope of work, which acts as a guide for the contractor's responsibilities.

**Risk Allocation:** In lump-sum contracts, the contractor often bears the majority of project-related risks, such as cost overruns, changes in material prices, and unforeseen circumstances. To achieve profitability, the contractor must carefully evaluate the project's risks and take them into account while determining pricing and backup plans.

**Change Orders:** Change orders are typically used to handle project scope or requirement changes that go beyond the original agreement. A lump-sum contract's change orders frequently entail discussing and deciding on additional remuneration for the additional work or altered requirements. In order to prevent disagreements and maintain accurate documentation, it is crucial that the contract explicitly defines the procedure for handling modification orders.

**Payment Schedule:** In a lump sum contract, the payment schedule is frequently connected to particular project phases or milestones. Payments are made to the contractor after certain milestones have been reached or in accordance with the terms of the contract. The schedule should be set up in a way that guarantees equitable payment distribution and encourages project completion on time.

**Quality and Performance Expectations:** The contract should clearly state the quality and performance requirements placed on the contractor. By doing this, it is ensured that the project is provided in accordance with the client's expectations and the necessary specifications.

Contract Management: For lump-sum contracts, efficient contract management is essential. This entails record-keeping, documentation, and accurate monitoring of the project's development, adjustments, and payments. To guarantee efficient project execution, regular communication and coordination between the client and the contractor are crucial. For construction projects with clearly defined scopes of work, lump-sum contracts offer a transparent and predictable pricing structure. By securing the project's cost and shifting the majority of the risks to the contractor, they provide stability for their clients. To guarantee that the project is delivered within the agreed budget while fulfilling the necessary quality standards, thorough scoping, precise cost estimation, and effective contract management are essential.

#### **The Cost-Pius Contract**

The misunderstanding, but I think your question might contain a typo or a misinterpretation. Instead of costpius contract, the correct phrase is cost-plus contract. Please allow me to brief you about the cost-plus contract. A cost-plus contract is a sort of construction agreement in which the client consents to pay the contractor back for the real expenses incurred while completing the work, plus an additional charge or profit margin. In a cost-plus agreement, the contractor is paid for all project costs that are covered by the agreement, including overhead charges, subcontractor costs, labor costs, material costs, and equipment prices. When the scope and specifications of a construction project are unclear or prone to change, cost-plus contracts are frequently employed because it is difficult to fix a price up front. This kind of



## Vol 9, Issue 9S, September 2023

agreement gives the client freedom and enables the contractor to recoup their expenses and make a respectable profit. It is frequently employed when the client values openness and wants more influence over the project's course and decision-making.

#### Key Factors for Cost-Plus Contracts

**Cost Reimbursement:** Under a cost-plus agreement, the contractor is compensated for any legitimate expenses incurred while working on the project. This covers both direct costs like labor, supplies, and machinery as well as indirect expenditures like general overhead costs. The precise expense categories that qualify for reimbursement are frequently specified in the contract.

Fee or Percentage: The client agrees to pay the contractor a fee or a percentage of profits in addition to cost reimbursement. This charge is often agreed upon through negotiation and is based on a portion of the permissible costs that is shared by both parties. The contractor is compensated by the profit margin for their knowledge, risk management, and assumption of the project. Cost-plus agreements place a premium on transparency and documentation. All project-related expenses, invoices, and supporting records should be kept up-to-date by the client and the contractor, respectively. This supporting chapterwork promotes cost accounting transparency and is the foundation for reimbursement.

**Change Orders and Variations:** Cost-plus contracts frequently allow for scope adjustments, design alterations, or other variations. The contract should have clauses addressing how to handle change orders, including how to price and record any additional work or modifications. This aids in making sure that adjustments are appropriately approved, appreciated, and compensated.

**Cost Control 1 and Oversight:** Although cost-plus contracts offer flexibility, it is crucial to have efficient cost control procedures in place. To ensure that costs are acceptable and required, the client may put in place oversight procedures such regular progress reports, cost audits, and budget reviews.

**Limitations and Auditing:** Cost-plus contracts may impose restrictions on some spending, such as capping the reimbursement of certain cost categories or demanding prior approval for significant expenditures, to prevent abuse or excessive costs. In order to verify that the provisions of the contract are being followed, the client may additionally retain the right to audit the contractor's records. Cost-plus contracts may incorporate performance incentives linked to project milestones or completion in order to balance the interests of the contractor and the client. These rewards encourage the contractor to do the job quickly and according to schedule. Cost-plus contracts offer openness and flexibility in building projects with ambiguous or changing scopes. Effective cost monitoring, documentation, and communication between the parties are essential to make sure that costs are reasonable, properly accounted for, and that the project remains within the client's budget and expectationseven though they have advantages like shared risk and increased client involvement.

#### CONCLUSION

In conclusion, the procurement process for building projects must include the use of bids, tenders, and contracts. They offer a methodical method for choosing suppliers or contractors, making agreements, and managing relationships within projects. These procedures guarantee openness, competitiveness, and efficient project procurement management. In order to plan and carry out construction projects, contracts, bids, and tenders are crucial. This chapter provides a summary of these processes and discusses their significance to the building industry. Contractors compete for construction projects by submitting their proposals via the bidding process. It comprises requesting bids from capable contractors and evaluating their responses based on a range of factors, such as price, experience, qualifications, and project approach. Project owners can select the best contractor for their project through competitive bidding, ensuring that it will meet their demands and objectives. Tenders are the official offers or bids that contractors submit in response to a request for tenders. The tender contains a comprehensive description of the contractor's recommended approach, task scope, timetable, cost, and terms & conditions. Project owners review and evaluate the tenders in order to select the best contractor for the project. Contracts are written agreements outlining the legal rights, obligations, and responsibilities of each party to a construction project.

#### **REFERENCES:**

 E. Dávid-Barrett, M. Fazekas, O. Hellmann, L. Márk, en C. McCorley, Controlling Corruption in Development Aid: New Evidence from Contract-

Proceedings of Conference on Construction Management



developing

## International Journal of Engineering Research in Mechanical and Civil Engineering (IJERMCE)

### Vol 9, Issue 9S, September 2023

Level Data, *Stud. Comp. Int. Dev.*, 2020, doi: 10.1007/s12116-020-09315-4.

- [2] P. Ballesteros-Pérez, M. Skitmore, E. Pellicer, en M. C. González-Cruz, Scoring rules and abnormally low bids criteria in construction tenders: a taxonomic review, *Constr. Manag. Econ.*, 2015, doi: 10.1080/01446193.2015.1059951.
- [3] A. Leśniak, D. Kubek, E. Plebankiewicz, K. Zima, en S. Belniak, Fuzzy AHP application for supporting contractors' bidding decision, *Symmetry* (*Basel*)., 2018, doi: 10.3390/sym10110642.
- [4] S. Petruseva, P. Sherrod, V. Pancovska, A. P.-T. Journal, en undefined 2016, Predicting bidding price in construction using support vector machine, *ceeol.com*, 2016.
- [5] C. Di Mauro, A. Ancarani, en T. Hartley, Unravelling SMEs' participation and success in public procurement, *J. Public Procure.*, 2020, doi: 10.1108/JOPP-03-2018-0013.
- [6] Y.-H. Perng, Y.-K. Juan, en S.-F. Chien, Exploring the Bidding Situation for Economically Most Advantageous Tender Projects Using a Bidding Game, J. Constr. Eng. Manag., 2006, doi: 10.1061/(asce)0733-9364(2006)132:10(1037).
- [7] S. M. Whitten, A. Reeson, J. Windle, en J. Rolfe, Designing conservation tenders to support landholder participation: A framework and case study assessment, *Ecosyst. Serv.*, 2013, doi: 10.1016/j.ecoser.2012.11.001.
- [8] R. Tso, Z. Y. Liu, en J. H. Hsiao, Distributed Evoting and E-bidding systems based on smart contract, *Electron.*, 2019, doi: 10.3390/electronics8040422.
- [9] L. Su, T. Wang, H. Li, Y. Cao, en L. Wang, Multicriteria decision making for identification of unbalanced bidding, *J. Civ. Eng. Manag.*, 2020, doi: 10.3846/jcem.2019.11568.



### Vol 9, Issue 9S, September 2023

## Owner-Consultancy Contracts: Roles, Responsibilities, and Collaboration

Dr. Nakul Ramanna Sanjeevaiah

Associate Professor, Department Of Civil Engineering, Presidency University, Bangalore, India Email Id:nakul@presidencyuniversity.in

ABSTRACT: The fundamental elements and goals of contracts between an owner and an engineering consultancy office would be succinctly outlined in the chapter. The terms and circumstances governing the professional relationship between an Owner and an Engineering Consultancy Office are established in contracts between the two parties. These contracts specify the duties, commitments, and expectations of the consultation office, which offers specialist knowledge and technical support, as well as the owner, who requests engineering services. Contracts frequently contain clauses addressing the project's scope, deliverables, deadlines, costs, and intellectual property rights. They outline the particular services that the engineering consultancy office is expected to offer, such as feasibility studies, design development, construction management, or technical advisory. These contracts must take the distribution of risks and obligations, indemnity provisions, confidentiality clauses, and dispute resolution procedures into account. The contracts also specify the terms of payment, including the agreed-upon price schedule, billing practices, and any additional fees or costs that are reimbursable. Additionally, the contracts cover issues relating to project modifications, variations, and amendments, providing processes for seeking changes and the effects on project budgets and timetables. Termination clauses may also be included, defining the circumstances under which either party may cease the contractual arrangement. By engaging into these agreements, the owner and the engineering consultancy office hope to create a clear framework for cooperation, guaranteeing that the project objectives are accomplished efficiently and expertly. The contracts act as a legally binding agreement that encourages openness, responsibility, and understanding among the parties.

KEYWORDS: Contracts, Consultancy, Engineering, Owner, Quality

#### **INTRODUCTION**

Contracts are essential for laying down the specifics of an agreement between parties to a business partnership. A contract acts as a legal instrument outlining the duties, commitments, and expectations of both parties when an owner retains the services of an engineering consultancy office. The purpose of this introduction is to give a general overview of the important elements that are frequently included in agreements between owners and engineering consultancy firms. The contract starts out by stating who the parties are that are entering into the arrangement. It contains the full names, addresses, and phone numbers of both the engineering consultant office, which offers the knowledge and services, and the owner, who is the client seeking engineering services [1], [2]. The contract outlines the work that the engineering consultant office is responsible for carrying out. The exact services, duties, and products that the consultant will offer are described in this section. It could also comprise any other pertinent services that the parties decide upon, such as

well as any fines or rewards for meeting deadlines or milestones early on in the project [2]. [3]. When an

milestones early on in the project [2], [3]. When an owner and an engineering consulting firm enter into a contract, intellectual property rights play a significant role. The ownership and usage rights of the project's intellectual property, including designs, drawings, reports, and other project deliverables, are made explicit in this section. It may specify whether the

engineering design, feasibility studies, project

To guarantee the timely completion of the task, a

clearly established project timetable is essential. A

timetable or milestones that describe the projected

beginning and ending dates of the project stages or

significant deliverables are often included in the

contract. This makes it easier for both parties to

comprehend the project's duration and completion

dates. The contract specifies the terms of remuneration

and payment for the engineering consulting services.

It details the fee schedule, terms of payment such as a

flat sum, hourly rates, or progress payments, and any

other project-related expenditures or expenses. It

might also specify the billing and payment schedule as

management, and construction oversight.



### Vol 9, Issue 9S, September 2023

owner retains sole rights or whether the consultancy retains some rights for potential usage in the future. Non-Disclosure and Confidentiality Provisions. Confidentiality clauses are frequently used into contracts to safeguard private information discussed between the owner and the consultancy. This clause guarantees that both parties will keep any proprietary or confidential information private and won't share it with others without their prior written approval. A contract may contain a termination provision that specifies the circumstances under which any party may end the arrangement. It may outline the notice period, the reasons for termination, and any fines or responsibilities that may be involved. This section describes the preferred way of dispute settlement in the event that there are disagreements or disputes between the owner and the engineering consultancy office. It may outline the dispute resolution procedures to be used, such as mediation, arbitration, or litigation. The rights and obligations of both parties are protected by contracts between an owner and an engineering consultancy office that set forth a clear structure for the working relationship. Such contracts often begin with a list of the parties involved, a description of the work to be done, a timeline for the project, payment concerns for intellectual terms. property, confidentiality, termination provisions, and a description of the dispute resolution procedures.

These contractual provisions support a productive partnership between the owner and the engineering consultancy firm, providing a successful and win-win project outcome. The main elements and conditions of the agreement between an Owner and an Engineering Consultancy Office are outlined in the chapter of contracts between the two parties. Throughout the course of a project, the relationship and duties of the Owner and the Engineering Consultancy Office are normally governed by the contract [4], [5]. The work scope, deliverables, deadlines, payment terms, and conflict resolution procedures may all be covered in the chapter. It outlines the parties' rights and responsibilities and acts as a guide for carrying out the project. The Engineering Consultancy Office's specific responsibilities and services are listed in the section on the scope of work. Feasibility studies, design development, construction documentation, project management, and quality control are a few examples of such tasks. The Engineering Consultancy Office's expected outputs are also described in the chapter. This can include numerous reports, drawings,

chapterwork, and technical specifications needed for the project to be completed successfully.

The contract must include timelines that specify the project's start and completion dates as well as any specified milestones or due dates for deliverables. This makes it more likely that the project will move along without hitches and be finished on schedule. Payment terms often include information about the fee structure, the payment schedule, and any other expenditures or reimbursable expenses as well as the compensation structure. This section makes sure that both parties understand their respective financial commitments and expectations. To provide a framework for addressing conflicts or disagreements that may develop throughout the project, dispute resolution mechanisms like arbitration or mediation may be included. The contracts chapter between an Owner and an Engineering Consultancy Office lays the groundwork for effective teamwork and project execution by providing a succinct description of the key contractual provisions. It promotes an open and effective working relationship by giving each side a clear awareness of their respective roles, duties, and expectations [6].

#### DISCUSSION

The terms and conditions of the professional relationship between an owner and an engineering consultancy office are outlined in contracts between the two parties. These agreements establish a distinct understanding of the obligations and expectations of each party. We will give a general overview of the major components that are frequently included in contracts between an owner and an engineering consultancy office in this introduction. The contract starts off by stating who the parties are to the arrangement. It contains the full names, addresses, and phone numbers of both the engineering consultant office that offers the services and the owner who is looking for engineering services. This clause confirms the precise identification of each party and recognizes their agreement to the terms of the contract. The contract outlines the work that the engineering consultant office will carry out on the owner's behalf. The precise engineering services that will be rendered. such as design, analysis, feasibility studies, project management, technical consulting, or any other pertinent duties, are described in this section.



### Vol 9, Issue 9S, September 2023

A description of the deliverables, project milestones, and any restrictions or exclusions from the services may also be included. Timeline and Project timetable. Effective project management requires a well defined project timetable. A timetable or plan outlining the projected start and end dates of the project or particular project phases is generally included in the contract. As a roadmap for the project's progress and to ensure that both parties are aware of the timeframe, it may also establish milestones and kev deliverables. Compensation and Payment conditions. The compensation and payment conditions for the engineering consulting services are covered in this section. It details the agreed-upon fee schedule, acceptable forms of payment, and the methodology used to determine fees such as a fixed price, hourly rates, or a combination of both. It might also specify any conditions for billing, payment schedules, and late payment fines as well as the terms for the repayment of costs paid by the consultancy. Ownership and Use of Intellectual Property. When an owner and an engineering consulting firm enter into a contract, intellectual property rights are a key factor.

The ownership and use of intellectual property created during the project, such as designs, reports, drawings, software, or other project deliverables, are made explicit in this section. It could specify if certain rights are reserved by the consultancy for future projects or by the owner for non-commercial use. Confidentiality and non-disclosure clauses are frequently added to contracts to safeguard private information discussed between the owner and the engineering consultancy office. This clause confirms that both parties undertake to keep any proprietary or sensitive information shared throughout the project a secret. Additionally, it could outline the restrictions for sharing information with outside parties like regulators or contractors. The contract may contain clauses that allow for the agreement's termination or suspension. It explains the circumstances, such as nonperformance, breach of contract, or unanticipated circumstances, under which any party may end the agreement. It may also outline any associated rights or obligations upon termination or suspension, as well as the amount of notice necessary for termination .

The contract usually contains a dispute resolution clause to address any potential disagreements or disputes that may develop throughout the project. The desired conflict resolution process, such as negotiation, mediation, arbitration, or litigation, is described in this clause. It could define the court or rules that will govern how disputes are settled. The professional connection between an owner and an engineering consultancy office is founded on contracts. These contracts create the groundwork for a fruitful partnership by precisely outlining the parties involved, the scope of work, the project schedule, the compensation terms, intellectual property rights, confidentiality, termination clauses, and dispute resolution procedures. They support a beneficial and effective relationship by ensuring that both parties are clear on their rights and responsibilities.

In a number of ways, contracts are essential to the success of project quality assurance (QA). You can sum up the significance of contracts for project quality assurance as follows: Contracts give the owner and the engineering consultancy office a clear knowledge and alignment regarding the quality objectives for the project. Both parties are in agreement on the expected results because the contract includes quality requirements, standards, and performance criteria. Contracts create a framework for accountability and obligation for project quality assurance. They specify each party's obligations with regard to upholding and insuring the caliber of the project deliverables. It is easier to assign particular duties to parties involved when there are clear contractual obligations since everyone is aware of their role in achieving the intended quality results. Contracts frequently make mention of industry norms, best practices, and quality management systems. Quality Standards and Procedures. They are able to specify the use of particular quality control procedures as well as the necessary tests, inspections, and chapterwork. The project's quality framework is formed by including these standards and procedures in the contract, directing the QA efforts throughout the project lifecycle [7], [8].

Contracts may contain clauses addressing quality control and inspection procedures. They might describe the timing and procedures for quality checks, including site visits, product testing, or design reviews. These clauses make sure that both parties are dedicated to putting quality control procedures in place to spot and correct any deviations from the established standards. Non-Conformance and Corrective Actions. In the event that quality requirements are not met, contracts may specify the steps to be taken for locating, describing, and addressing quality concerns. This may entail



## Vol 9, Issue 9S, September 2023

developing a procedure for providing nonconformance reports, specifying deadlines for corrective activities, and outlining each party's obligations with regard to fixing the flaws found. Contracts can be used as a tool for managing changes to the project's scope, design, or quality specifications. They frequently contain change order clauses that demand official approval and documentation of any adjustments. This guarantees project that modifications to quality requirements are accurately evaluated, recorded, and put into practice in a controlled way.

Contracts offer a structure for settling disputes in the unfortunate event that one arises over the project's quality. The means for resolving disputes, such as negotiation, mediation, arbitration, or litigation, may be specified in these clauses. By putting these procedures in place, you can hasten the resolution procedure and lessen the effect on project schedules and product quality. In conclusion, contracts are essential to project QA because they offer accountability, clarity, and a structure for upholding quality standards. Contracts make ensuring that everyone engaged is aligned and dedicated to delivering a high-quality project by establishing quality requirements, methods, and duties. They include procedures for handling non-conformances, controlling changes, and settling quality-related disputes, all of which help to successfully complete projects that meet or exceed the specified quality requirements.

#### **Contracts in ISO**

The ISO (International Organization for Standardization) creates and disseminates global standards for a range of sectors and industries. In the ISO framework, contracts are important, especially when it comes to implementing and adhering to ISO standards. Here are a few significant elements of contracts in ISO:

**Contracts for Certification:** An organization enters into a certification contract with a certifying body when it wants certification to an ISO standard, such as ISO 9001 (Quality Management Systems) or ISO 14001 (Environmental Management Systems). The parameters of the certification process, audit criteria, confidentiality clauses, and the use of certification marks are all outlined in this agreement, along with the rights and obligations of the parties. **Supplier Agreements:** In order to comply with ISO requirements, businesses frequently need to build and maintain connections with suppliers who adhere to strict quality, environmental, and other standards. Contracts with suppliers may include clauses addressing adherence to certain ISO standards, specifications for product or service quality, ongoing development, and observance of applicable laws [9], [10].

**Service Agreements:** To help with the installation or upkeep of ISO standards, organizations may contract with consultants, auditors, or other service providers. In the context of ISO, service contracts specify the nature of the work to be done, the products to be produced, the due dates, and the costs of the services. These agreements may also outline the skills or credentials needed from the service provider to guarantee competence in ISO-related tasks.

**Contracts for Compliance:** Within an organization, contracts may be used to guarantee adherence to ISO standards. Employment contracts may contain provisions requiring adherence to ISO policies and procedures, participation in training initiatives, or support of the company's quality or environmental goals, for example. ISO standards are copyrighted documents, and as such, their use is constrained by license contracts. Organizations must enter into licensing agreements with ISO or recognized national standardization bodies in order to replicate or disseminate ISO standards, whether for internal use or for profit. The terms and conditions for the authorized use, copying, and distribution of ISO standards are set forth in these contracts.

**Contracts for Technology:** In some circumstances, businesses will work with technology suppliers to install tools or software that will make it easier to manage or comply with ISO standards. To guarantee that the technology complies with ISO requirements, these contracts may contain clauses for customization, technical support, data security, and interaction with current systems.

**Contracts for Joint Ventures or Partnerships:** Organizations that collaborate or form joint ventures with other businesses to meet specific standards or comply with ISO regulations may set up contracts to specify their working relationship. The governance and decision-making procedures pertaining to ISOrelated operations may also be outlined in these contracts, along with the roles, duties, and contributions of each party. In the context of ISO,



## Vol 9, Issue 9S, September 2023

contracts assist in offering a legal foundation for implementing and upholding ISO standards. For all parties concerned, they clearly define their roles, obligations, and rights, promoting compliance, quality control, and the efficient application of ISO requirements.

#### FIDIC Contracts

The construction industry frequently uses a set of standard contracts known as FIDIC (International Federation of Consulting Engineers) contracts. The rights, duties, and obligations of numerous parties participating in building projects are outlined in detail under FIDIC contracts. The following are some crucial FIDIC contract features:

**Contracts that are standardized:** FIDIC contracts offer a standardized method for construction contracts, ensuring uniformity and clarity across various projects and countries. The FIDIC Red Book Conditions of Contract for Construction is the most widely used FIDIC contract, however there are other contract types, such as the Yellow Book Plant and Design-Build Contract and Silver Book EPC/Turnkey Contract, that are specialized for particular project types.

**Duties and obligations:** The duties and obligations of the various parties participating in a construction project are clearly defined in FIDIC contracts. The employer, the contractor, and the engineer who frequently represents the employer's interests are the usual examples of these. Their individual responsibilities, duties, and power to make decisions are laid forth in the contract.

**Contractual Conditions:** FIDIC contracts encompass a range of contractual terms, including the nature of the work to be done, the agreed-upon price, the terms of payment, any variations or delays, and the procedures for resolving disputes. They cover important project components like design obligations, quality standards, testing and commissioning, insurance, and responsibility clauses.

**Risk Distribution:** The objective of FIDIC contracts is to appropriately divide risks among the parties engaged in a building project. They specify how the risk of design, unanticipated site conditions, delays, changes, incidents of force majeure, and other potential project hazards will be distributed. The contracts specify risk management processes and lay out procedures for claims, indemnities, and liabilities. **Resolution of Disputes:** FIDIC contracts include clauses for resolving disputes to assist parties in doing so quickly. These clauses could stipulate that if a disagreement can't be settled by negotiation, mediation, or adjudication, arbitration will be the next step. conflict Adjudication Boards (DABs) are frequently advised to be used in FIDIC contracts for temporary conflict settlement.

**Contract Management:** FIDIC contracts place a strong emphasis on proper contract management and administration. They outline the obligations of the engineer or contract administrator, who serves as an unbiased middleman, supervising the execution of the contract, keeping tabs on developments, issuing directives, approving payments, and resolving disagreements and claims.

**Timelines and Extension of Time:** FIDIC contracts include clauses that address project schedule management and time extensions in the event of delays. They include instructions on how to report and evaluate delays, determine whether you're entitled to a deadline extension, and calculate any associated expenses or damages.

Financial Provisions: Contracts with the FIDIC include clauses describing payment terms, changes, and price revisions. They set up procedures for valuing deviations, providing payment receipts, and settling payment-related disagreements. Advance payments, performance guarantees, and retention clauses are frequently included in the contracts. It is important to remember that while FIDIC contracts offer a thorough structure, they can be customized and altered to meet particular project requirements. The standard clauses may need to be carefully examined and modified by parties employing FIDIC contracts to suit their unique situations and legal systems. Overall, FIDIC contracts are a widely accepted industry standard because they offer a balanced approach to risk allocation, contract management, and dispute resolution. As a result, they help ensure that construction projects are completed successfully.

### CONCLUSION

For a strong foundation for their working relationship, contracts between an owner and an engineering consultancy office are crucial. These agreements spell out each party's obligations and rights in detail, making sure that everyone is on the same page on the nature of the job, project deadlines, payment, and other



## Vol 9, Issue 9S, September 2023

important details. These agreements cover issues including intellectual property, secrecy, termination, and dispute resolution, which helps to reduce risks and promote productive cooperation. Contracts in the ISO context also provide a framework for quality assurance and further ensure adherence to industry standards. Overall, well-written contracts help projects run smoothly and promote a cooperative relationship between the owner and the engineering consultancy firm. The chapter would provide a short summary of the core components and objectives of contracts between an owner and an engineering consultancy office. Here is an example: Contracts between an Owner and an Engineering Consultancy Office specify the conditions and details governing their professional relationship. These contracts outline the obligations, responsibilities, and expectations of both the owner, who wants engineering services, and the consultation office, which provides subject-matter expertise and technical support. The project's scope, deliverables, timelines, expenses, and intellectual property rights are usually covered in contract agreements. They describe the specific services, such as feasibility design development, construction studies, management, or technical consulting, that the engineering consultancy office is supposed to provide.

#### **REFERENCES:**

- [1] Z. Zheng *et al.*, An overview on smart contracts: Challenges, advances and platforms, *Futur. Gener. Comput. Syst.*, 2020, doi: 10.1016/j.future.2019.12.019.
- [2] A. Savelyev, Contract law 2.0: 'Smart' contracts as the beginning of the end of classic contract law, *Inf. Commun. Technol. Law*, 2017, doi: 10.1080/13600834.2017.1301036.
- [3] S. Sayeed, H. Marco-Gisbert, en T. Caira, Smart Contract: Attacks and Protections, *IEEE Access*, 2020, doi: 10.1109/ACCESS.2020.2970495.
- [4] A. M. Rozario en M. A. Vasarhelyi, Auditing with smart contracts, *Int. J. Digit. Account. Res.*, 2018, doi: 10.4192/1577-8517-v18 1.
- [5] V. Y. Kemmoe, W. Stone, J. Kim, D. Kim, en J. Son, Recent Advances in Smart Contracts: A Technical Overview and State of the Art, *IEEE Access*, 2020, doi: 10.1109/ACCESS.2020.3005020.
- [6] S. Ahmadisheykhsarmast en R. Sonmez, A

smart contract system for security of payment of construction contracts, *Autom. Constr.*, 2020, doi: 10.1016/j.autcon.2020.103401.

- [7] E. D. Khisamova, L. RafisovichGaliev, en I.
  A. Kodolova, Project quality assurance, *Astra* Salvensis, 2017.
- [8] E. Kraft en K. Molenaar, Fundamental Project Quality Assurance Organizations in Highway Design and Construction, *J. Manag. Eng.*, 2014, doi: 10.1061/(asce)me.1943-5479.0000197.
- [9] United States Environmental Protection Agency, Guidance for Quality Assurance Project Plans, *Environ. Prot. Agency*, 2002.
- [10] E. Kraft en K. R. Molenaar, Project quality assurance organization selection for highway design and construction projects, *Transp. Res. Rec.*, 2013, doi: 10.3141/2347-04.

developing



Vol 9, Issue 9S, September 2023

## Arbitration and the Arbitrator: Resolving Disputes Outside the Courtroom

Dr. Shrishail Anadinni

Assistant Professor, Department Of Civil Engineering, Presidency University, Bangalore, India Email Id:shrishail@presidencyuniversity.in

ABSTRACT: In order to resolve a legal issue, parties may choose to use arbitration, which requires them to agree to have their case heard by an impartial third party called an arbitrator. Due to its perceived benefits, including confidentiality, adaptability, and the arbitrator's experience, arbitration is frequently selected as an alternative to court-based litigation. In arbitration, the arbitrator serves as a private court and hears the parties' claims, supporting documentation, and legal positions. A binding decision known as an arbitral award is made by the arbitrator after considering the case's merits, applying any applicable laws or contractual clauses. In order to obtain a fair and equitable conclusion, the arbitrator's decision normally is based on the facts that the parties have submitted and their legal arguments. Arbitrators are often chosen based on their knowledge of the dispute's subject matter. They could be experts in specialized professions like law, finance, engineering, or another business. For a fair proceeding and decision to be made, the arbitrator's independence and objectivity are essential. Parties frequently have the option to choose the arbitrator or take part in the selection process, ensuring that the chosen arbitrator is neutrally viewed by all parties and meets the requisite qualifications. Arbitration rules may be established by the parties themselves, by applicable legislation, or by institutional guidelines. The steps for starting an arbitrator has the power to oversee the arbitration procedure, including decision whether or not evidence is admissible, holding hearings, and issuing procedural instructions to help the dispute be resolved quickly and effectively.

KEYWORDS: Arbitration, Arbitrator, Buyer, Contract, Parties.

#### INTRODUCTION

An impartial third person, known as an arbitrator, is used in arbitration to settle disputes outside of the regular court system. It is a type of alternative dispute resolution (ADR) that provides a private and effective way to resolve disputes. The disputing parties must consent to submit their dispute to an arbitrator or a panel of arbitrators, who are normally authorities in the subject matter of the dispute. The arbitrator, who takes on the role of a judge, is in charge of hearing the evidence, considering the arguments put out by both parties, and issuing a legally binding determination, known as an arbitral award. Comparing arbitration to regular litigation, there are various benefits. It gives parties more freedom to decide on the processes and guidelines that will guide the arbitration process. In contrast to a court trial, the processes can be handled less formally, and the parties have more say in the arbitrator's appointment. Comparing arbitration to litigation, the former is frequently quicker and less expensive.

The arbiter is a key player in the arbitration process since they are a neutral third party. Conducting fair and unbiased hearings, assessing the evidence presented, and applying the pertinent laws or rules to reach a judgement are the key duties of the arbitrator. With some restrictions set forth by the relevant arbitration laws or rules, the arbitrator's judgment, or the arbitral award, is final and enforceable against the parties. In most cases, arbitrators are appointed based on their knowledge and experience in particular industries, such as international, commercial, construction, labor, or arbitration. They could be qualified individuals such as retired judges, industry experts, or attorneys. The ability for the parties to the disagreement to participate in the arbitrator's selection helps to ensure that the arbitrator's training and experience match the nature of the issue. A major component of arbitration is confidentiality, which enables the parties to protect their private and prevents sensitive information from becoming part of the public record [1]–[3].

The degree of anonymity could change, nevertheless, based on the laws and regulations that apply to the



## Vol 9, Issue 9S, September 2023

arbitration procedure. As a technique of settling disputes in a variety of contexts, including commercial contracts, international trade, labor relations, and consumer issues, arbitration has grown significantly in popularity. Many parties seeking a prompt and efficient settlement to their disputes find it to be an appealing alternative to traditional litigation due to its benefits, including efficiency, flexibility, and the enforcement of judgements under international conventions. By agreeing to have their case heard by an impartial third party known as an arbitrator, the parties engaged in a legal dispute can resolve their differences through the use of arbitration. Arbitration is a method of dispute resolution that is frequently selected over court litigation because it is thought to provide benefits including confidentiality, adaptability, and arbitrator experience. The arbitrator, who serves as a private court, hears the parties' claims, supporting documentation, and legal positions during arbitration [4]–[7].

The arbitrator's job is to assess the case's merits, apply any applicable legal requirements or contractual clauses, and make a binding determination known as an arbitral award. In order to arrive at a fair and equitable conclusion, the arbitrator's decision is typically based on the facts offered by the parties and their legal arguments. Usually, the selection of arbitrators is based on their knowledge of the dispute's subject matter. They could be experts in particular industries or professions like law, finance, engineering, etc. For there to be a fair proceeding and conclusion, the arbitrator's independence and objectivity are essential. It is common for parties to choose the arbitrator or take part in the selection process, ensuring that the arbitrator has the required credentials and is regarded as unbiased by all parties. The norms established by the parties, as well as any applicable laws or institutional guidelines, control the arbitration process. These rules specify the steps to be taken to initiate arbitration, have hearings, present evidence, and reach a conclusion.

To ensure a quick and effective resolution of the dispute, the arbitrator has the power to oversee the arbitration process, including deciding whether or not evidence is admissible, holding hearings, and issuing procedural orders. Except for very restricted grounds for appeal or challenge under the applicable legislation, the arbitrator's judgment, known as the arbitral award, is final and enforceable against the parties. Parties are typically obliged to abide by the arbitrator's judgment, and the award is enforceable in courts both domestically and abroad. Overall, arbitration and the arbitrator's position provide an alternative to the conventional judicial system for settling disputes. It gives parties access to a specialized forum where they can discuss their dispute in confidence and according to their individual needs, with the help of a skilled and objective decision-maker [8], [9].

## DISCUSSION

#### Arbitration and the Arbitrator

Through arbitration, parties can agree to settle their disputes outside of the traditional judicial system. It entails the selection of an arbitrator, a neutral third party who serves as a private judge to resolve the conflict. In the arbitration procedure, the arbitrator's involvement is vital. The following are some crucial details of arbitration and the arbitrator:

**Unbiased and Neutral:** The arbitrator must be unbiased and neutral, having no financial or personal stake in how the dispute is resolved. This guarantees that the arbitrator can reach impartial, fair judgments. **Selection of the Arbitrator:** The parties to the dispute frequently have the chance to take part in the arbitrator selection process. Depending on the complexity and nature of the dispute, they may select a single arbitrator or a panel of arbitrators. The credentials, experience, and competence of the arbitrator may be agreed upon by the parties, ensuring that the arbitrator has the knowledge essential to comprehend the dispute's specifics.

**Qualifications and Expertise:** Arbitrators are often selected based on their knowledge in particular fields that are relevant to the dispute, such as business law, construction, intellectual property, or international trade. They could be legal professionals, former judges, business leaders, or someone with specific skills. They are able to understand the technical nuances of the disagreement thanks to their knowledge and make wise conclusions.

Fair and Impartial Conduct of the Arbitration: The arbitrator is tasked with conducting the arbitration in a fair and impartial manner. This entails making sure that each party has a chance to state their case, reviewing the arguments and supporting data put out by the parties, and upholding procedural fairness all along the process.

Proceedings of Conference on Construction Management



### Vol 9, Issue 9S, September 2023

**Making a Decision:** After considering the testimony, facts, and legal arguments put out by the parties, the arbitrator makes a determination known as an arbitral award. The award is normally enforceable and binding, which means that the parties must comply by it, with the exception of some restricted grounds for contesting or appealing the judgment as provided by the relevant laws or rules. Arbitration hearings are frequently confidential, which means that neither the specifics of the dispute nor the arbitrator's judgment are made public. The parties can secure sensitive information, maintain their privacy, and prevent reputational harm by maintaining confidentiality.

**Enforcement of Awards:** The fact that arbitral awards are typically enforceable under international treaties like the New York Convention on the Recognition and Enforcement of Foreign Arbitral Awards is one of arbitration's benefits. This makes arbitration a desirable option for parties involved in international disputes since it makes awards easier to recognize and enforce in different jurisdictions. A different and effective way to settle conflicts is through arbitration and the function of the arbiter. The procedure enables parties to exercise greater control over the dispute resolution process, choose an arbitrator with the necessary knowledge, and protect their anonymity while obtaining a legally enforceable judgment that may be enforced globally.

#### Bids and Tenders

In order to buy goods, services, or to complete specific projects, organizationsboth public and privateuse procurement processes that include soliciting bids from suppliers or contractors. Let's delve deeper into these concepts: In response to a request for proposal (RFP), request for quote (RFQ), or any other type of solicitation, a supplier or contractor must submit a bid. Bids often include information about the bidder's qualifications, costs, delivery schedules, and other pertinent factors requested by the buyer.

**Tenders:** Tenders, which are frequently used synonymously with bids, describe the procedure by which businesses ask suppliers or contractors to submit their proposals for a specific project or contract. Public procurement, when government agencies or other public organizations request competitive bids from interested companies to promote openness and fairness in the procurement process, is frequently related with tenders.

**Request for Proposal (RFP):** An RFP is a document that outlines the parameters and requirements of a

project or procurement and is distributed to possible suppliers by a buyer or organization. The RFP offers information about the project, evaluation standards, submission requirements, and contract conditions. After that, suppliers respond to the RFP by submitting their bids or proposals. An RFQ is a form of solicitation that is often used for less complicated purchases. It is a formal request for quotes or pricing data from suppliers or contractors for particular goods or services. An RFQ, in contrast to an RFP, is more concerned with pricing and frequently requests less specific information.

Evaluation and Award: The buyer assesses the submitted bids or tenders in accordance with predetermined criteria, which may include elements like price, quality, experience, delivery schedules, and compliance with specifications. This is done after the bidding or tendering process has concluded. The contract or project is given to the supplier or contractor that submitted the best proposal or tender by the buyer. Processes for bidding and tendering are intended to encourage competition and make it possible for several suppliers or contractors to participate. This ensures that the buyer will receive transparency, fairness, and value for their money. The buyer can evaluate proposals, negotiate terms, and choose the best offering by requesting numerous bids or tenders. Contractual Obligations: After the buyer selects a supplier or contractor for the job, both parties are bound by a contract. Deliverables, costs, deadlines, payment terms, warranties, and any other pertinent requirements are all detailed in the contract's terms and conditions. In the procurement process, bids and tenders are essential because they give businesses the chance to compare offers, choose the best contractor or supplier, and guarantee the efficient completion of projects or the delivery of goods and services.

#### **Public Tender**

In the course of a public tender, prospective suppliers or contractors are invited to submit bids or tenders in order to supply products, services, or project execution. In order to ensure fairness, competition, and transparency in the procurement process, the terms public or open denote that the tender is open to all suitably qualified suppliers or contractors. Here are some essential characteristics of a public bid:

**Public Announcement:** The procurement opportunity is made known to the general public in order to inform potential suppliers or contractors of the offer. The



## Vol 9, Issue 9S, September 2023

notice might appear in newschapters, on official websites, or through other suitable media. It contains information like the project's or requirement's description, the submission dates, the evaluation standards, and how to get in touch with questions.

**Eligibility Requirements:** The tender documents outline the requirements suppliers or contractors must meet in order to take part in the tender. Legal requirements, technical requirements, financial soundness, required experience, licenses, certifications, and conformity with particular legislation are a few examples of these factors.

**Tender Documentation:** The buyer offers thorough tender documentation that details the project's specifics, demands, standards, criteria for evaluation, terms and conditions, legal obligations, and submission requirements. Potential bidders can use the material to comprehend the project's scope and tailor their proposals accordingly.

Process of Bidding: In response to the offered chapterwork, suppliers or contractors interested in taking part in the bidding submit their bids or tenders. Pricing, delivery schedules, technical proposals, quality assurances, references, and any other specified information in the procurement specifications are frequently included in bids. After the deadline for submission, the buyer reviews the bids or tenders that were submitted using pre-established assessment criteria. The evaluation procedure tries to evaluate elements like technical prowess, cost, quality, adherence to specifications, and general applicability. To choose the most qualified bidder, the buyer may perform a complete evaluation that includes checking chapterwork, holding interviews, or visiting the bidder's location.

**Contract Award:** The successful bidder who best satisfies the specifications and presents the most advantageous proposal is given the contract by the buyer when the evaluation is finished. After notifying the winning bidder, contract discussions can start to formalize the terms and circumstances of the deal. Public bids place a strong emphasis on transparency and accountability during the procurement process. To promote openness and guarantee that the process is carried out fairly and ethically, the procedures and decisions made during the tender process should be recorded and made public. Public tenders are an essential tool for ensuring value for money, obtaining competitive bids, and fostering open competition among suppliers and contractors for government

agencies and other public organizations. Public tenders aim to promote equal opportunities and increase efficiency in public procurement by opening the bidding process to a wide range of participants.

#### **Limited Tender**

In a limited tender, sometimes referred to as a restricted tender, a buyer asks just a small number of suppliers or contractors to submit proposals or tenders for a particular project or contract. A limited tender restricts the invitation to a pre-qualified or pre-selected group of suppliers or contractors, as opposed to a public tender, which is available to all interested parties. The following are the main features of a limited tender:

**Pre-qualification:** The buyer finds and pre-qualifies a pool of suppliers or contractors based on predetermined criteria before beginning a limited tender process. These requirements could include things like expertise, financial security, technical aptitude, high-quality certifications, or other pertinent credentials. The pre-qualification procedure makes sure that the invited parties have what is needed to satisfy the buyer's needs.

**Invitation to Selected Suppliers Contractors:** Following the conclusion of the pre-qualification procedure, the buyer sends invitations to a select group of suppliers or contractors who satisfy the preestablished requirements. The invites include information about the project, specifications, instructions for submission, and any other necessary elements for the solicitation of bids.

**Limited Competition:** As opposed to a public competition, a limited tender procedure limits the number of participants, resulting in a smaller pool of potential bidders. Because there is less competition, the buyer can deal with suppliers or contractors who have already proven they are qualified for the project and have the necessary skills, potentially expediting the procurement process.

**Bidding Procedure:** In response to the issued invitation, the invited suppliers or contractors create and submit their bids or tenders. A limited tender's bidding procedure often has a similar format to other procurement techniques, with vendors outlining their pricing, delivery schedules, technological solutions, and any other specifications specified in the invitation. **Evaluation and Selection:** Following the submission date, the buyer assesses the proposals or tenders received in accordance with predefined evaluation



## Vol 9, Issue 9S, September 2023

criteria. Evaluation criteria include technical suitability, cost, quality, conformity with specifications, and overall value for money. Based on the findings of the evaluation, the buyer chooses the most suitable bidder.

Contract Award: Following the review process, the buyer selects the supplier or contractor who best satisfies the specifications and presents the most costeffective proposal for the contract. Following notification of the winning bidder, contract discussions can begin to determine the specifics of the agreement. When a more focused approach to procurement is required, limited bids are frequently employed. They are frequently used when the buyer is already familiar with particular suppliers or contractors who can complete the project's needs. Limited tenders, especially for projects with specialized or niche requirements, can save time and administrative work by restricting the number of participants. However, it is crucial to make sure that the procedure continues to be impartial, open, and in accordance with any applicable procurement legislation or guidelines.

#### **Negotiated Tender**

In a negotiated tender, the purchaser directly bargains with one or a small number of suppliers or contractors to discuss and settle on the terms of a contract. Negotiated bids do not entail a competitive bidding process, in contrast to other tendering procedures like open or limited tenders. To decide on the terms, cost, and details of the contract, the buyer instead participates in direct conversations and negotiations with potential suppliers or contractors. Following are some crucial components of a negotiated tender:

**Choosing Suppliers Contractors:** The buyer chooses a particular set of suppliers or contractors to negotiate with. The choice may be based on a number of variables, including the supplier's track record, knowledge, technical prowess, or previous working relationships.

**Direct Negotiations:** To discuss the terms of the contract, the buyer and the chosen suppliers or contractors have direct discussions. These discussions often cover in-depth topics including project needs, specs, costs, delivery terms, and any other pertinent information. Negotiated tenders, as opposed to other tendering processes, give flexibility and customization choices. The conditions of the contract can be adjusted by the customer, the supplier, or the contractor in accordance with their own requirements.

**Competitive Dialogue:** A negotiated tender may occasionally include a competitive dialogue phase in which the buyer starts conversations with several suppliers or contractors at once. The buyer solicits feedback, explanations, and solutions from the suppliers or contractors through a series of organized dialogues, enabling them to improve their proposals and bargain over different contract provisions.

Value for Money: By enabling the buyer to interact directly with prospective suppliers or contractors, the negotiated bidding process concentrates on attaining value for money. A balance between the buyer's requirements and the supplier's or contractor's capabilities, pricing, and overall proposal are sought throughout the talks.

Finalization of the Contract: Following the conclusion of the negotiations, the terms of the contract are agreed upon by the buyer and the chosen supplier or contractor. The specifics are laid down in writing and established in a contract that includes all pertinent conditions, commitments, deliverables, costs, and deadlines. Negotiated tenders are frequently employed when the customer needs specialized knowledge, distinctive solutions, or a high level of customization. They are appropriate for complicated projects where the buyer wants direct input into setting the terms of the contract and wants a closer working relationship with the supplier or contractor. However, it's crucial to make sure that the negotiation process is still open, impartial, and in accordance with any relevant procurement laws or policies.

#### The Direct-Order Tender

Direct ordering or direct procurement is a component of some procurement strategies, though. Let's investigate those:

**Direct Procurement:** Direct procurement is the practice of purchasing products, services, or labor directly from a supplier without holding a formal bid competition. In direct procurement, the purchaser chooses a certain vendor or contractor based on aspects like past performance, quality, dependability, or cost. The buyer then goes on to bargain and make an order directly with the selected supplier or contractor.

**Single-Source Procurement:** Single-source procurement, also known as sole-source procurement or single-sourcing, takes place when a buyer decides that only one supplier or contractor is capable of completing the requirements of a project or a contract.



### Vol 9, Issue 9S, September 2023

This approach is frequently utilized when there is a special good or service, a proprietary technology, or a specialized skill that can only be obtained from one source. To negotiate and agree upon the terms of the contract, the buyer speaks with the sole-source supplier or contractor directly.

It's crucial to remember that single-source or direct ordering approaches frequently call for reasons and adherence to particular rules or policies. The buyer must give good justifications for forgoing a competitive bidding process, such as a lack of competitors, pressing demands, proprietary interests, or specialized knowledge. To ensure justice and value for money, these solutions necessitate transparency, documentation, and appropriate checks and balances. Please be aware that language and purchasing procedures may change depending on the jurisdiction and industry. To comprehend the proper procedures and lingo utilized in your area, it is crucial to review pertinent procurement legislation and guidelines particular to your environment.

#### CONCLUSION

In order to resolve conflicts outside of the usual judicial systems, arbitration and the arbitrator are essential components. By allowing parties to choose a neutral third party to decide their disagreement and exercise more control over the resolution process, arbitration offers a private and effective substitute for courtroom proceedings. The arbitrator conducts fair and unbiased hearings, weighs the arguments and evidence put out by the parties, and then makes a binding determination known as an arbitral award. A well-informed ruling that is in line with the particulars of the dispute is made possible thanks to the arbitrator's experience and credentials in the pertinent sector. When compared to litigation, arbitration offers benefits such procedural flexibility, speed, and cost effectiveness. This conflict resolution strategy, especially in international disputes, is made more appealing by the fact that arbitration rulings are typically enforceable under international conventions. A key component of arbitration is confidentiality, which guarantees the secrecy of sensitive material and protects the privacy of the parties concerned. The degree of anonymity could change, nevertheless, depending on the laws and regulations that apply. In general, arbitration and the arbitrator provide a beneficial substitute for conventional litigation that

promotes effectiveness, adaptability, and enforceability. These procedures have been widely accepted in a variety of industries, such as business contracts, international trade, labor relations, and consumer disputes, and they give parties a dependable way to settle their problems.

#### **REFERENCES:**

- [1] R. Dutton, "The Court, the Master of the Revels, and the Players," in *The Oxford Handbook of Early Modern Theatre*, 2012. doi: 10.1093/oxfordhb/9780199697861.013.0022.
- [2] A. P. DeLeon, "Education, human rights, and the state: Toward new visions," in *Human Rights in Our Own Backyard: Injustice and Resistance in the United States*, 2011.
- [3] B. Schneider, "Image Politics: Picturing Uncertainty. The Role of Images in Climatology and Climate Policy," in *Climate Change and Policy*, 2011. doi: 10.1007/978-3-642-17700-2\_9.
- [4] *Climate Change and Policy*. 2011. doi: 10.1007/978-3-642-17700-2.
- [5] M. L. McCully and J. Madrenas, "Dendritic cells as arbiters of peritoneal immune responses," *Peritoneal Dialysis International.* 2006. doi: 10.1177/089686080602600102.
- [6] D. Beach and M. Dovemark, "Equity and choice for newly arrived migrants," in *Neoliberalism and Market Forces in Education*, 2019. doi: 10.4324/9780429470530-3.
- [7] E. E. Santo and J. Paik, "FOXO in Neural Cells and Diseases of the Nervous System," in *Current Topics in Developmental Biology*, 2018. doi: 10.1016/bs.ctdb.2017.10.002.
- [8] S. R. Widyorini, "Korelasi Registrasi Tenaga Kesehatan Terhadap Kompentensi Tenaga Kesehatan Dalam Pelayanan Kesehatan Masyarakat," *Huk. Dan Din. Masy.*, 2019, doi: 10.36356/hdm.v16i2.1028.
- [9] A. P. van der Mei, "Overview of recent cases before the court of justice of the European Union (April–September 2017)," *Eur. J. Soc. Secur.*, 2017, doi: 10.1177/1388262717745741.

ISSN (Online) 2456-1290



International Journal of Engineering Research in Mechanical and Civil Engineering (IJERMCE)

Vol 9, Issue 9S, September 2023

## Tender Technical Evaluation: Assessing Proposals for Project Suitability

Ms. Hireballa Sangeetha

Assistant Professor, Department Of Civil Engineering, Presidency University, Bangalore, India Email Id:sangeethahm@presidencyuniversity.in

ABSTRACT: A crucial step in the procurement process that evaluates the technical components of the bids or tenders made by potential suppliers or contractors is the tender technical evaluation. This assessment tries to ascertain the bidder's capacity to satisfy the buyer's technical specifications and criteria. Here is a summary of the technical assessment of the bid: The technical assessment is founded on predetermined evaluation standards that take into account the precise technical specifications listed in the procurement documents. These criteria could take into account things like technical provess, knowledge, experience, suggested approaches, adherence to requirements, quality control procedures, and industry standards. The evaluation team looks over the technical documents that were submitted and confirms their accuracy and conformance to the tender specifications. Examining technical proposals, drawings, specifications, certifications, licenses, or any other documents included in the tender are examples of this. The technical evaluation determines how closely each offer or tender adheres to the technical specifications listed in the tender documents. It entails a thorough analysis of how well the bidder's proposal satisfies the buyer's requirements, demands, and any necessary or desired technical criteria.

KEYWORDS: Bidders, Evaluation, Project, Tenders, Technical.

#### INTRODUCTION

The technical components of bids or tenders presented by suppliers or contractors are analyzed and assessed during the important stage of the procurement process known as tender technical evaluation. It focuses on assessing the bidders' technical competence, solutions, and adherence to the specifications stated in the tender documents. The goal of the technical evaluation of the tender is to ascertain the appropriateness and competence of the bidders to satisfy the technical requirements of the project. A comprehensive analysis of the technical requirements listed in the tender documents is the first step in the evaluation process. Specifications, performance standards, design considerations, technical standards, quality assurance, and any other technical elements pertinent to the project may be included in these requirements [1], [2]. To evaluate the technical proposals offered by bidders, evaluation criteria were developed. Usually, these requirements are defined and made clear to bidders in the bidding documents. They could include things like technical know-how, experience, methodology, adherence to requirements, innovation,

quality assurance procedures, and the acceptability of the suggested solution overall.

To evaluate the technical components of the bids, an assessment team is often constituted. The team members frequently have the requisite technical skills and expertise to properly evaluate the submissions or are specialists in the relevant subject. Technical professionals, engineers, subject matter experts, and other competent people could make up the team. Each bid is carefully examined by the evaluation team, which also looks through any technical suggestions, documentation, and other supporting materials that were submitted by the bidders. They examine if the proposals are in line with the requirements as stated, whether the technological solutions are workable, and whether the bidder can produce the intended results. During the review process, the team may also take the completeness, organization, and clarity of the bid materials into account. The evaluation team may score or rate each technical component of the bids in accordance with the predetermined evaluation criteria to ensure uniformity and objectivity. This aids in evaluating and contrasting the technical offers of the bidders' strengths and weaknesses.



## Vol 9, Issue 9S, September 2023

The review team creates a thorough technical evaluation report summarizing the conclusions, rates, and scores of each bid. The report clearly evaluates the technical prowess of the bidders by highlighting the bids' strengths and deficiencies. The report is used to make decisions and choose the bidder that offers the best technical solution. The technical evaluation procedure for the tender is crucial for ensuring that the chosen bidder has the technical know-how, resources, and solutions required to meet the project's technical criteria. By enabling the evaluation committee to make educated selections based on unbiased evaluations of the technical bids, it encourages fairness, transparency, and accountability in the procurement process. A crucial step in the procurement process that evaluates the technical components of the bids or tenders made by potential suppliers or contractors is the tender technical evaluation. This assessment tries to ascertain the bidder's capacity to satisfy the buyer's technical specifications and criteria. Here is a summary of the technical assessment of the bid:

**Evaluation Standards:** The technical assessment is based on evaluation standards that have been defined and reflect the precise technical specifications listed in the tender documents. These criteria could take into account things like technical prowess, knowledge, experience, suggested approaches, adherence to requirements, quality control procedures, and industry standards.

**Review of Documentation:** The evaluation team looks over the provided technical documentation and confirms their accuracy and adherence to the tender specifications. Examining technical proposals, drawings, specifications, certifications, licenses, or any other documents included in the tender are examples of this.

Assessment of Compliance: The technical evaluation determines how closely each bid or tender complies with the technical specifications listed in the tender documents. It entails a thorough analysis of how well the bidder's proposal satisfies the buyer's requirements, demands, and any necessary or desired technical criteria.

**Qualifications and Experience:** The evaluation team assesses the bidder's credentials, subject-matter knowledge, and pertinent experience in completing comparable projects or offering comparable goods or services. This evaluation guarantees that the bidder have the skills and expertise required to carry out the contract successfully [2]–[4].

**Technical Evaluation:** The technical evaluation carefully examines the technical solution that each bidder has given. It takes into account whether the methodologies, approaches, technologies, or systems the bidder proposes are feasible, efficient, and appropriate to satisfy the buyer's requirements.

**Evaluation Approach:** To compare and rank the technical merits of the bids or tenders objectively, the evaluation team employs an open and consistent evaluation approach. To identify the advantages and disadvantages of each bidder's technical proposal, this may involve awarding grades, allocating weight to certain considerations, or performing a qualitative analysis.

**Review Report:** Following the technical review, a report is created that details the conclusions, ratings, and ordering of the bids or tenders in accordance with the technical evaluation criteria. The report aids in the decision-making process by providing a thorough analysis of the technical advantages and disadvantages of each bidder. The technical examination of the bids is an important phase that aids the buyer in determining the bidders' technical aptitude and fitness to meet the project's objectives. It guarantees that the chosen bidder has the skills, experience, and technological know-how required to produce the specified results.

#### DISCUSSION

#### **Tender Technical Evaluation**

In a vital stage of the procurement process called the tender technical review, suppliers' or contractors' technical submissions are carefully examined and evaluated. Its goal is to ascertain whether the bidders are technically qualified, compliant, and competent to meet the project's technical criteria. The following are the main components and actions in the technical evaluation of the tender:

**Examining Technical Requirements:** The evaluation process starts with a thorough examination of the technical specifications provided in the tender documents. Detailed specifications, performance standards, design considerations, technical standards, and any other technical elements pertinent to the project are all included in these requirements.

**Evaluation Criteria:** To evaluate the technical proposals offered by bidders, evaluation criteria were developed. Usually, these requirements are predetermined and made clear to bidders in the bidding documents. They could include things like



## Vol 9, Issue 9S, September 2023

technical know-how, experience, methodology, and adherence to requirements, innovation, quality assurance procedures, and the general acceptability of the suggested solution. Technical review will be carried out by an evaluation team made up of technical experts, engineers, subject matter experts, and other qualified people. The team members are equipped with the essential technical know-how and proficiency to efficiently evaluate the technical components of the bids [5], [6].

**Evaluation Procedure:** Each bid is carefully examined by the evaluation team, which also reviews any technical proposals, documentation, and other supporting materials that were submitted by the bidders. They evaluate whether the proposals are in line with the requirements, whether the technical solutions are workable, and whether the bidder can produce the required result. During the evaluation process, the team also takes into account the conciseness, comprehensiveness, and structure of the bid materials.

**Rating:** Depending on the predetermined evaluation criteria, the evaluation team may assign scores or ratings to different technical aspects of the bids in order to assure uniformity and objectivity. This enables the evaluation and comparison of the technical proposals of the bidders' strengths and weaknesses. Depending on the particular project and circumstances, the scoring or rating criteria may change.

Technical Evaluation Report: The evaluation team creates a thorough technical evaluation report that summarizes the conclusions, rates, and scores of each proposal. The report identifies the advantages and disadvantages of the bids and offers a frank evaluation of the bidders' technical prowess. It acts as a foundation for decision-making and enables the procurement authority to choose the bidder that is technically the best qualified. The technical evaluation of the tender makes sure that the chosen bidder has the necessary technical know-how, resources, and solutions to successfully complete the project's technical requirements. Through the facilitation of unbiased evaluations of the technical bids, it encourages transparency, fairness, and accountability in the procurement process. The evaluation procedure is essential in choosing the bidder who can carry out the project's technical requirements and produce the required results.

#### **Commercial Evaluation**

A crucial step in the procurement process, commercial evaluation concentrates on evaluating the financial and commercial components of proposals or tenders presented by suppliers or contractors. It tries to evaluate the bidders' bids for competitiveness, value for the money, and financial viability. The main components and actions in commercial evaluation are as follows:

Analysis of Pricing and Costs: The commercial evaluation starts with a review of the quotes' pricing and costs. The pricing structure, including the suggested prices for the goods, services, or works as well as any related expenses like shipping, taxes, installation, maintenance, or warranties, is carefully examined by the evaluation team. To determine whether the pricing is appropriate and competitive, the team might perform a cost study.

Value for Money Assessment: To ascertain the value for money supplied by each bidder, the evaluation team reviews the bids. This entails evaluating how well the quality, features, performance, and benefits of the bidder's solution compare to the suggested price. To offer the optimum value for the procuring organization, factors including robustness, usability, sustainability, and long-term cost considerations are taken into account [7], [8]t.

Financial Viability and Capacity: The ability of the bidders to complete the contract is determined by an evaluation of their financial viability and capacity. This entails examining the bidders' financial accounts, creditworthiness, and pertinent financial indicators. When evaluating a bidder's ability to fulfill contractual obligations, the evaluation team may take into account elements including liquidity, profitability, solvency, debt levels, and financial risk. Assessing the bids' conformity with the procurement rules, laws, regulations, and contractual terms is another aspect of the commercial examination. The evaluation team checks the bid materials to make sure they are correct, comprehensive, and in line with the requirements for format and submission. The existence of any legal or contractual problems, such as mandatory clause violations or conflicts of interest, are noted and assessed.

**Past Performance and References:** The evaluation team may take into account the bidders' past performance by looking over their résumé, references, and client testimonials. This aids in evaluating the



## Vol 9, Issue 9S, September 2023

bidder's dependability, adherence to deadlines, job quality, and general performance on comparable projects or contracts.

Commercial Evaluation Report: The evaluation team creates a thorough report containing the conclusions, evaluations, and suggestions. The study provides a dispassionate evaluation of the bidders' competitiveness. value for money, financial feasibility, and compliance with regulations, highlighting the merits and limitations of each offer from a commercial perspective. The report helps the procuring organization choose the most advantageous bidder from a business standpoint. In order to make sure that the chosen bidder has the best value proposal and complies with the budgetary constraints of the procurement process, commercial evaluation is essential. By assessing the financial components of the bids and choosing the bidder who delivers the most competitive and financially feasible solution, it aids in increasing openness, accountability, and efficiency.

#### **Commercial Evaluation Methods**

The financial and commercial components of bids or tenders are evaluated using a variety of techniques in the commercial evaluation process. These techniques aid in assessing the bidders' offers for competitiveness, value for money, and financial feasibility. Here are a few often employed commercial evaluation techniques:

**Price Comparisons:** Comparing the prices that various bidders have proposed is one of the easiest approaches. To identify the most competitive offer, the evaluation team evaluates pricing structures, pricing breakdowns, and any related costs. Different methods, like benchmarking to market rates, past prices, or industry standards, can be used to compare prices.

Life Cycle Cost Analysis: Life Cycle Cost Analysis entails assessing the costs connected with a product's or projects whole life cycle. It takes into account all costs, including operations costs, maintenance costs, and disposal costs, as well as the initial acquisition costs. With the aid of this procedure, it is possible to evaluate the bids' long-term financial effects and determine which alternative will be the most affordable overall [9], [10].

**Cost-Benefit Analysis:** Cost-benefit analysis weighs a bid's expenses in relation to the projected savings or advantages it provides. The evaluation team calculates the financial expenses and benefits and determines whether the advantages outweigh the disadvantages. This technique aids in evaluating the bids' overall financial viability and value for money.

**Financial Ratios and Analysis:** Financial ratios and analysis look at the bidders' financial statements and other indications to determine their capacity, stability, and overall health. To comprehend the financial status and performance of the bidders, common financial statistics like liquidity ratios, profitability ratios, solvency ratios, and efficiency ratios are calculated and assessed. This technique aids in evaluating the bidders' sustainability and financial feasibility.

**Risk Evaluation:** Risk evaluation entails assessing the dangers related to the bids and the bidders. The review team discovers and evaluates a range of risks, including market, operational, legal, and financial risks. The possible effects of the risks on the project are examined, and any risk-mitigation strategies put out by the bidders are taken into account. This strategy aids in comprehending the degree of risk connected to each bid as well as evaluating the bidder's capacity to successfully manage and mitigate such risks.

References and Past Performance: Checking the bidder's track record, past performance on contracts, client feedback, and references from former clients are all part of evaluating references and past performance. The evaluation panel judges the bidder's dependability, capacity for meeting deadlines, level of work quality, and conformity to the requirements of the contract. This technique gives information about the bidder's prior performance and their potential to complete a project successfully. It is significant to note that the precise techniques employed in commercial evaluation may change depending on the nature of the purchase, business customs, and the norms and standards of the organization. The chosen approaches should provide transparency, equity, and good value for money while also being in line with the objectives and specifications of the procurement process.

#### **Closeout Report**

An end-of-project report, sometimes called a project closeout report or project completion report, is a written summary of the project's overall results, accomplishments, lessons learned, and suggestions for future endeavors. It serves as the project's official record and offers useful information to management, project teams, and stakeholders. Here are some significant elements that are frequently present in a closeout report: A brief review of the project's goals, objectives, scope, timeline, and significant milestones



## Vol 9, Issue 9S, September 2023

is provided in the closeout report's opening section. It gives a broad overview of the goals and surroundings of the project.

**Project Deliverables and Outcomes:** This section summarizes the project's deliverables, outcomes, and successes. It describes how the project accomplished its goals and produced the desired outcomes. To show the project's success, key performance indicators, goals attained, and milestones may be listed.

**Lessons Learned:** The closeout report has a section devoted to summarizing the project's lessons learned. It describes the achievements, difficulties, and potential areas for improvement found during the project lifespan. Lessons learnt may relate to technical elements, stakeholder participation, risk management, or any other pertinent areas of project management. On the basis of these insights, suggestions for future projects are frequently given.

**Stakeholder Involvement and Communication:** This section describes how stakeholders participated in the project at all stages. It outlines the methods and approaches to communication that are employed to inform and involve stakeholders. It is possible to highlight any stakeholder feedback that was obtained and how it was handled.

**Project Performance:** In terms of cost, schedule, and quality, the closeout report assesses how well the project performed. It finds any discrepancies or variances by comparing the actual performance to the anticipated goals. These variations' causes and the steps taken to address them are described.

**Project Team and Resources:** In this part, the contributions of the project team members are acknowledged. It describes the principal players in the project and what their responsibilities are. It might also make reference to the tools that were used, like tools, facilities, or outside assistance. An overview of the project's financial features is provided by the financial summary. It comprises the allocated budget, actual spending, and any substantial financial variations. The closeout report could also contain details about the final project expenditures and the success of the budget.

**Recommendations:** The closeout report makes suggestions for future initiatives based on the project's results and lessons learned. These suggestions might relate to techniques for project management, plans for reducing risks, how to allocate resources, or methods for engaging stakeholders.

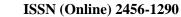
Appendix: The closeout report's appendix section supporting documentation may contain and supplementary project information, such as graphs, pictures, or in-depth data. The closeout report is an important resource for project assessment, information exchange, and ongoing improvement. It gives organizations insights into the project's accomplishments, difficulties, and lessons gained, enabling them to improve their project management procedures and ensure continued success.

#### **Applications of Closeout Report**

The closeout report, often referred to as a project closure report or project completion report, is a thorough document that lists the accomplishments, outcomes, lessons learned, and suggestions of a finished project. It serves as the project's final assessment and documentation and offers insightful details for future use. Here are a few typical uses for a closeout report:

Review and Evaluation of the Project: The closeout report enables project stakeholders to evaluate the overall performance and success of the project. It offers a thorough description of the project's goals, deliverables, benchmarks, and results. The project's performance can be compared to the original goals and objectives to see if they were met and if there were any deviations or room for improvement. Lessons learned are documented in the closeout report, which covers the whole project lifecycle. It documents important learnings, encounters, obstacles, and best practices discovered throughout the project. Future projects can benefit from using this information to assist them prevent errors, streamline processes, and improve project management techniques. Accountability and compliance for the project are ensured by the closeout report, which provides evidence of the project's compliance with all necessary laws, standards, and agreements. It offers proof that the project complies with administrative, financial, and legal requirements. This chapterwork is necessary for auditing purposes, internal evaluations, and any potential future disputes or claims.

**Knowledge Transfer and Continuity:** By gathering and arranging project data, the closeout report promotes knowledge transfer and project continuity. It is used as a reference guide for ongoing projects or when the project team's duties are transferred to the operational team. The report can aid in a better understanding of the project's history, decisions made,





## Vol 9, Issue 9S, September 2023

and significant facts that may have an impact on future actions by new team members or stakeholders.

**Closure and Handover of the Project:** The closeout report formalizes the project's closure and provides the framework for the handover procedure. It offers a final summary of the project's deliverables, milestones attained, and any unresolved problems or next steps. The report might make suggestions for ongoing upkeep, supervision, or enhancement of the project's products or resources.

**Communication with Stakeholders:** To share the project's outcomes, accomplishments, and key findings with clients, sponsors, team members, and external parties, the closeout report can be distributed. It fosters transparency, demonstrates accountability for the project's outcomes, and aids stakeholders in understanding the project's worth and impact. Overall, the project's accomplishments, difficulties, and lessons gained are all detailed in the closeout report. Project evaluation, recording lessons learned, compliance and accountability, knowledge transfer, project closing, and stakeholder communication are just a few of its many applications. The report's conclusions and suggestions can help future endeavors and advance the art of project management.

#### CONCLUSION

In conclusion, the technical evaluation of tenders is a crucial step in the procurement process that focuses on evaluating the technical aspects of offers or tenders made by suppliers or contractors. It seeks to ascertain whether the bidders are competent, compliant, and appropriate for meeting the project's technical requirements. Technical requirements, methodology, compliance with requirements, and prior performance of the bidders are all extensively examined during the evaluation process. The technical evaluation of the tender enables the procurement organization to make well-informed choices based on unbiased evaluations of the technical qualifications of the bidders. It guarantees that the chosen bidder has the knowledge, resources, and solutions required to effectively complete the project's technical requirements. As it is carried out using set evaluation criteria and involves a competent evaluation panel, the evaluation process encourages transparency, fairness, and accountability in the procurement process. The technical evaluation report that was produced as a result of the evaluation process offers insightful analysis and suggestions. It

provides a technical summary of each bid's advantages and disadvantages, assisting the procurement organization in making an informed choice. The report offers best practices and lessons gained that might help future projects achieve better results. It also acts as a reference for current projects. The purchasing body can improve the effectiveness of the procurement process, guarantee value for money, and raise the chances of a successful project execution by carrying out a complete and rigorous technical review. Choosing the best bidder and achieving the desired technical outcomes of the procurement process both depend on the technical evaluation of the tender.

#### **REFERENCES:**

- N. H. Mohamed, H. Lamsali, en D. Sathyamoorthy, Technical tender evaluation using analytical hierarchy process (AHP), *Def. S T Tech. Bull.*, 2017.
- [2] C. Y. Yi, H. S. Gwak, B. S. Kim, en D. E. Lee, Stochastic Multi-variate Performance Trade-off Method for Technical Tender Evaluation, *KSCE J. Civ. Eng.*, 2018, doi: 10.1007/s12205-018-2563-4.
- [3] O. V. Altsyvanovych en Y. Y. Tsymbalenko, Theoretical and categorical analysis of the concept of public procurement and corruption risks in their implementation in Ukraine, *Public Adm. Asp.*, 2018, doi: 10.15421/151858.
- [4] C. Poggel en G. Schönwetter, Analyzing Differences in the Logistics Competence between Small and Medium Enterprises (SMEs) and Large Companies: An Empirical Study, Int. J. Manag. Business, Econ., 2018.
- [5] S. Sapienza, Privacy, security and trust in collaborative models for food consumption data gathering, 2018.
- [6] M. Klos, M. Jakubek, en M. Krupa, On a market design of emergency dsr in Poland - Valuation and optimal acquisition of services, 2018. doi: 10.1109/EEM.2018.8469799.
- [7] C. C. Cantarelli, B. Flybjerg, E. J. E. Molin, en B. van Wee, Cost Overruns in Large-Scale Transport Infrastructure Projects, *Autom. Constr.*, 2018.
- [8] B. Marin, A. Bruce, en J. Nyenhuis, CIPP for the Hespeler trunk sanitary sewer, 2018.
- [9] Y. D. Gebremariam, Technical evaluation of soil and water conservation measures in Maego Watershed, North Ethiopia, *African J. Environ. Sci. Technol.*, 2018.
- [10] V. Sousa, C. M. Silva, en I. C. Meireles, Technicalfinancial evaluation of rainwater harvesting systems in commercial buildings–case ase studies from Sonae Sierra in Portugal and Brazil, *Environ. Sci. Pollut. Res.*, 2018, doi: 10.1007/s11356-017-0648-0.



## Vol 9, Issue 9S, September 2023

## Quality: Bridging the Gap from Theory to Reality

Mr. Jayaraj Dayalan

Assistant Professor, Department Of Civil Engineering, Presidency University, Bangalore, India Email Id:dayalanj@presidencyuniversity.in

ABSTRACT: Quality from Theory to Reality examines how quality concepts and principles are applied in various businesses and organizations. The essential ideas discussed in the text would be succinctly summarized in the topic's chapter. As an AI language model, I do not, however, have access to any particular documents or have a thorough understanding of the contents of Quality from Theory to Reality. Instead, I'll give you a general summary of the quality management topic as follows: Quality from Theory to Reality explores how quality management approaches and principles are applied in practical situations. In order to achieve and sustain high standards across industries, it looks at the obstacles, solutions, and best practices involved. The importance of quality in exceeding consumer expectations, boosting organizational performance, and achieving a competitive edge is covered in the chapter. It also examines the application of important quality management paradigms including Six Sigma, Lean, and Total Quality Management. The chapter emphasizes case studies and examples that demonstrate effective quality initiatives, as well as the takeaways and useful guidance that can help organizations in their quest of quality excellence. In general, Quality from Theory to Reality offers a pragmatic viewpoint on how businesses can translate quality theory into concrete results, resulting in better goods, services, and client happiness.

KEYWORDS: Customer, Management, Organizations, Standards, Theory.

#### INTRODUCTION

The phrase Quality from Theory to Reality describes how quality management strategies and principles are put into effect in actual work settings. It denotes the conversion of theoretical quality principles and frameworks into concrete activities and outcomes inside a project or organization. Organizations work hard to offer goods, services, and projects that are as high-quality as possible in the competitive business environment of today. Utilizing quality management entails taking a methodical strategy to guarantee consistency, dependability, and ongoing improvement in the provision of value to clients [1], [2]. In quality management, bridging the gap between theoretical understanding and actual application is necessary to go reality. Organizations from theory to must successfully implement quality theories' and methodologies' concepts and principles in their daily operations. The foundation for comprehending and enhancing quality is laid by quality management theories and frameworks including Total Quality Management (TQM), Six Sigma, Lean Management, and ISO 9000 standards. These theories place a strong emphasis on fundamental ideas including staff involvement, process optimization, customer focus,

continuous improvement, and data-driven decision-making.

**Application in Real-World Scenarios:** Organizations must incorporate quality management methods into their regular operations in order to make quality a reality rather than just a theory. This entails setting up reliable quality assurance procedures, keeping track of and evaluating performance indicators, putting quality control measures in place, and promoting a culture of quality across the board.

#### **Practical Steps**

There are various practical steps involved in bringing quality from theory to reality:

**Setting Clearly Defined Quality Objectives:** Organizations must establish quality goals that are in line with their strategic objectives and client expectations. These goals ought to be quantifiable, clear, and time-limited. Organizations must map their processes and analyze them to pinpoint areas that need change. This entails locating process bottlenecks, inefficiencies, and chances to improve quality at each stage. Training and skill-development opportunities should be provided to employees to help them better comprehend quality concepts and processes. This makes sure that everyone has the information and abilities needed to participate to initiatives to improve



## Vol 9, Issue 9S, September 2023

the quality. Organizations can encourage a culture of continuous improvement by empowering staff to spot and fix problems with quality, come up with fresh fixes, and put best practices into action [3], [4].

**Data-Driven Making Decisions:** For quality management, data and analytics are crucial. In order to discover trends, track performance, and make data-driven decisions for quality improvement, organizations should gather and evaluate pertinent data.

**Engagement of Stakeholders:** It's essential to involve stakeholders, including as customers, suppliers, and workers, in quality improvement activities in order to meet their expectations and incorporate their comments.

**Benefits:** Putting quality into practice has a number of advantages for businesses, such as higher customer satisfaction, better product/service reliability, increased operational efficiency, lower costs, and a competitive edge in the market. Translating quality management ideas and concepts into realistic activities and results is the key to bringing quality from theory to practice. Organizations can enhance their goods, services, and operations by putting quality theories and practices to use in practical situations. This will ultimately result in greater customer happiness, commercial success, and ongoing innovation.

Quality from Theory to Reality examines how quality concepts and principles are applied in various businesses and organizations. The essential ideas discussed in the text would be succinctly summarized in the topic's chapter. As an AI language model, I do not, however, have access to any particular documents or have a thorough understanding of the contents of Quality from Theory to Reality. Instead, I'll give you a general summary of the quality management topic as follows: Quality from Theory to Reality explores how quality management approaches and principles are applied in practical situations. In order to achieve and sustain high standards across industries, it looks at the obstacles, solutions, and best practices involved. The importance of quality in exceeding consumer expectations, boosting organizational performance, and achieving a competitive edge is covered in the chapter. It also examines the application of important quality management paradigms including Six Sigma, Lean, and Total Quality Management. The chapter emphasizes case studies and examples that demonstrate effective quality initiatives, as well as the takeaways and useful guidance that can help

organizations in their quest of quality excellence. In general, Quality from Theory to Reality offers a pragmatic viewpoint on how businesses can translate quality theory into concrete results, resulting in better goods, services, and client happiness [5], [6].

#### DISCUSSION

#### **Quality Management Systems**

Organizations use quality management systems (QMS), which are defined frameworks and procedures, to make sure that consistently high-quality goods, services, and operations are delivered to customers. A systematic approach to quality assurance, continuous improvement, and quality control is provided by QMS inside an organization. Aspects of quality management systems include the following:

**Standards and Frameworks:** International standards like ISO 9001:2015 are frequently the foundation of quality management systems. These standards include a list of prerequisites and instructions for putting into practice successful quality management procedures. To customize their QMS to their unique requirements, organizations may also embrace regulatory standards or frameworks that are relevant to their industry.

**Customer Focus:** The QMS places a strong emphasis on satisfying customers and fulfilling their needs. To make sure that their products or services meet customer expectations, organizations must understand the needs, expectations, and feedback of their customers. A customer-centric mindset is promoted throughout the organization via QMS. Procedures, policies, and work instructions that specify how tasks are carried out to produce consistently high-quality results are documented as part of the QMS. Employees may complete their responsibilities consistently and accurately when there is clear documentation to act as guidance and reference [7], [8].

**Risk-based Thinking:** To identify, evaluate, and address any risks and opportunities that could have an impact on quality, QMS incorporates risk-based thinking. To proactively handle quality-related difficulties, organizations examine potential risks, put mitigation measures in place, and find opportunities for improvement.

**Continuous Improvement:** QMS encourages an environment that values ongoing development. To find areas for improvement, it entails ongoing process, product, and customer feedback monitoring,



## Vol 9, Issue 9S, September 2023

measurement, and analysis. To support continuous improvement projects, organizations employ tools including root cause analysis, corrective and preventative actions (CAPA), and performance indicators.

**Performance Measurement and Analysis:** To evaluate the efficacy of processes, goods, and services, QMS places a strong emphasis on the gathering and analysis of performance data. Organizations can manage quality-related metrics using key performance indicators (KPIs), which help them see patterns, gauge their progress, and make informed decisions.

**Staff Involvement and Training:** The QMS is aware of the significance of staff competence and involvement in producing quality results. It places a focus on training initiatives, skill advancement, and enabling staff to assume responsibility for qualityrelated duties. Employers promote employee involvement in programs aimed at innovation, problem-solving, and continual development.

Audits and Certifications: QMS audits both internally and externally to determine whether quality standards and legal obligations are being met. Organizations that exhibit adherence to particular quality management standards may be certified by external certification bodies, offering independent confirmation of the organization's dedication to quality. Organizations need quality management systems in order to deliver consistent quality results, satisfy customer expectations, and promote continual improvement. Organizations can create standardized procedures, track performance, and promote a qualityoriented culture by putting a QMS into place. Organizations can produce goods, services, and procedures that satisfy customers' needs, promote commercial success, and achieve excellence in quality management thanks to this methodical approach [9], [10].

#### The ISO 9000 Standard

The ISO 9000 standard is a collection of global norms that offer instructions for developing and putting into practice quality management systems (QMS) inside of businesses. The ISO 9000 series was created by the International Organization for Standardization (ISO) and focuses on quality management methods and concepts to increase client satisfaction and organizational effectiveness. The ISO 9000 standard has the following salient features: ISO 9001, ISO 9004, ISO 9000, and ISO 19011 are among the

interconnected standards that make up the ISO 9000 series. The most generally accepted standard in the group, ISO 9001, outlines the conditions for putting a QMS into practice. Beyond the requirements of ISO 9001, ISO 9004 offers recommendations to businesses on enhancing overall performance. The ISO 9000 standard is built on a set of quality management principles that form the cornerstone of a QMS's successful implementation. Customer focus, leadership, employee involvement, process approach, decision-making, evidence-based ongoing development, and mutually beneficial supplier relationships are some of these principles.

**Process Approach:** The process approach to quality management is emphasized by ISO 9001. Organizations must define, manage, and document the critical processes that go into providing consistently high-quality goods and services. To monitor and enhance processes, organizations must define process inputs, actions, and outputs as well as set performance indicators.

**Documentation Requirements:** The ISO 9001 standard specifies the kinds of documentation that a QMS must have. Organizations must create a quality manual that gives a summary of the QMS and contains procedures that are documented to support important activities. The documentation needed to guarantee consistency and compliance with quality requirements comprises policies, job instructions, records, and forms.

**Risk-Based Thinking:** To identify and handle potential risks and opportunities associated to quality, ISO 9001 introduces the idea of risk-based thinking. Organizations must evaluate the risks and opportunities that potentially have an impact on the QMS and take the necessary steps to either mitigate or take advantage of them. Organizations may better manage uncertainty and make better decisions thanks to this proactive approach.

**Continuous Improvement:** ISO 9001 places a strong emphasis on the value of ongoing quality management improvements. To find areas for improvement, organizations must measure, monitor, and evaluate performance data. Corrective and preventative measures (CAPA) are used to deal with nonconformities and stop them from happening again. Data-driven decision-making and a culture of learning and innovation fuel initiatives for continuous development.



## Vol 9, Issue 9S, September 2023

Audits and Certifications: Organizations are permitted to submit to external audits by certifying bodies to determine conformity with the requirements of the standard under ISO 9001. A certification offers independent verification that a company's QMS complies with ISO 9001 requirements. Obtaining ISO 9001 certification shows a company's dedication to quality and can increase credibility with stakeholders, suppliers, and clients. The United Nations' International Organization for Standardization (ISO), founded in 1947, emerged as the only organization that could be relied upon to produce standards.

Maintain thorough translations of them in each of the major United Nations languages while upholding everyone else's standards. With time, the ISO's operations expand, and it publishes a large number of specifications. Due to the interest from manufacturers, their foreign agents, and customers, the standards have spread globally. In order to satisfy the customer, the producer offers a product, which boosts production and sales. Representatives from 163 nations make up the ISO, the majority of which already employ BSI and ANSI standards. The operations of the ISO have grown throughout time, and numerous specialized requirements have also come to be published under their jurisdiction, relieving other nations of the burden of translation. British standards BS5750, parts 1, 2, and 3 were quickly followed by the 1987-released ISO 9000 definition. To show the fundamental ideas and various applications that may be utilized in a series of ISO 9000, the same general organization of the parts and the ISO increased were used as a general reference.

The European Committee for Standardization's board decided to align its work on standard specifications with the guidelines outlined in ISO 9000 on December 10 of that year. It was released under the heading EN29000 1987 after being approved as a standards specification for European nations without any additional changes or adjustments. These European standards have English, French, and German as their official languages. Following that, this organization decided to publish and translate these specs according to each country's language. The following significant advancement for this standard occurred in 1994, when roughly 250 items were changed. These revised chapters are simpler to read than the originals and provide clarification of the standards. ISO 9000 is broken down into parts 9001, 9002, and 9003 in order to clearly define quality assurance details involving

the design, the manufacture, and the approval of a final product. The fundamental guidelines for developing a whole quality management system in accordance with the conditions that contemporary technologies are most likely to experience and market demand are found in ISO 9004.

#### **Quality Management Requirements**

The exact standards, rules, and expectations that enterprises must achieve to enable effective quality management are referred to as quality management requirements. Usually, quality management standards, industry-specific laws, and customer expectations establish these requirements. Typical quality management requirements include the following:

**Standards Compliance:** Organizations may be required to adhere to widely accepted quality management standards, such as ISO 9001:2015. The core conditions for putting into practice a quality management system (QMS) are outlined in these standards, which cover things like leadership, customer focus, process management, measurement and analysis, and continuous improvement.

**Documentation and Record Keeping:** Organizations are frequently required by quality management systems to create and preserve written procedures, work instructions, policies, and records pertaining to quality management processes. These records serve as proof of conformity with specifications and aid in ensuring consistency, traceability, and transparency in quality-related activities.

**Customer Focus and Satisfaction:** A crucial aspect of quality management is ensuring that customers' needs are met and their satisfaction is increased. To find areas for improvement and handle customer issues, organizations must understand consumer wants, track customer satisfaction levels, and actively seek feedback. In order to consistently provide highquality results, organizations must design and manage essential processes. Determining process inputs, actions, outputs, and performance measurements are all part of this. Planning, carrying out, and controlling quality-related operations to adhere to predetermined standards are all made possible by effective process management.

**Risk Management:** Managing risks is a crucial component of quality control. Organizations should identify and evaluate any risks that may have an influence on the quality of their products or services, and then apply risk-mitigation strategies. This





## Vol 9, Issue 9S, September 2023

proactive strategy encourages continuous improvement and helps to avoid quality problems.

**Measurement, Analysis, and Improvement:** Organizations using quality management systems must gather and examine pertinent data in order to assess the effectiveness of their processes, the quality of their products and services, and customer satisfaction. To monitor quality-related performance and aid in data-driven decision-making, performance metrics and key performance indicators (KPIs) are established. Corrective and preventative actions (CAPA) are carried out when nonconformities and areas for improvement have been found.

**Training and Competence:** Organizations are responsible for ensuring that individuals who are involved in quality management activities have the training and competence they need to do their jobs well. Programs for skill development, performance evaluations, and training make ensuring that staff members are prepared to meet quality management standards. Organizations should set up procedures for assessing, choosing, and monitoring suppliers to guarantee that the goods or services they buy fulfill quality standards. The effectiveness of the supplier is tracked, and the necessary controls are put in place to reduce the quality risks connected to external providers.

Culture of Continuous Improvement: The cornerstone of quality management is a culture of continuous improvement. Organizations should promote a culture that encourages staff to find areas for improvement, make creative suggestions, and take part in quality-related projects. The company should encourage employee participation, offer resources, acknowledge contributions to ongoing and improvement projects. For enterprises to produce consistently high-quality products, services, and procedures, compliance with quality management regulations is essential. Key components of effective quality management include standard compliance, documentation, customer focus, process control, risk management, measurement and analysis, staff competency, supplier management, and a culture of continuous improvement. Organizations can increase customer happiness, boost operational effectiveness, and satisfy their quality goals by adhering to these guidelines.

#### Quality Manual

An organization's quality management system (QMS) is described in a quality manual. It serves as a central resource and guiding document for the organization's implementation and upkeep of quality-related operations. The quality manual's aim and scope are both clearly stated at the outset. Its goal is to outline the organization's quality management system (QMS) and how it fits with the organization's overarching goals and objectives. The parameters and applicability of the QMS inside the organization are specified by the quality manual's scope. The organization's quality policies, practices, goals, and duties are outlined in the quality manual. Here are some essential features of a top-notch manual:

**Quality Policy:** The organization's quality policy is covered in a section of the quality manual. The organization's commitment to quality, customer satisfaction, and ongoing progress is expressed in the quality policy. It explains the beliefs and principles that direct the organization's choices and actions around quality.

**QMS Structure and Responsibilities:** The quality manual outlines the QMS's organizational structure and lists the various positions, duties, and powers that exist within it. It lists the essential players who are responsible for putting the QMS into place and keeping it up to date, including top management, quality managers, process owners, and other pertinent stakeholders.

**Processes and Procedures:** An overview of the main processes and procedures used by the organization's QMS is provided in the quality manual. It outlines the series of actions, interactions, and checks required to meet quality goals and produce consistently highquality goods or services. For each process, the handbook could refer to particular steps or job instructions.

**Documentation Requirements:** The organization's documentation requirements for the QMS are outlined in the quality manual. In order to manage quality effectively, documentation and records must be created, controlled, and maintained. It might include information on the necessary document types, document control processes, and record retention policies.

**Performance Monitoring and Improvement:** The organization's strategy for performance measurement, monitoring, and improvement is described in the



## Vol 9, Issue 9S, September 2023

quality handbook. The key performance indicators (KPIs) or metrics that are used to assess customer happiness, the quality of the products and services, and process performance may be described. Additionally, it covers the identification, reporting, and correction of nonconformities using CAPA, or corrective and preventive measures.

**Compliance and Certification:** The quality manual may, where appropriate, address compliance needs, such as adherence to certain quality standards or laws. It might also speak to the organization's efforts to obtain quality management accreditation or certification.

Document Reference and Control: The quality handbook offers instructions on how to control documents and revisions, including version control, document distribution, and access. It might also include instructions on how to make sure staff members are using the most recent, approved versions of documents. Depending on the size, sector, and particular requirements for quality management of the business, a quality manual's structure and content may change. It functions as a reference guide that conveys the company's dedication to quality, gives a summary of the QMS, and guarantees consistency in qualityrelated operations. The quality manual is essential for assisting stakeholders, auditors, and employees in comprehending and putting the organization's quality management system into practice.

#### CONCLUSION

In conclusion, the idea of Quality from Theory to Reality highlights the use of quality management principles in practical ways in everyday situations. It entails converting conceptual frameworks, norms, and theoretical principles into concrete organizational activities and results. Organizations may increase customer happiness, boost operational effectiveness, and succeed at quality management by bridging the gap between theory and practice. Organizations can promote a customer-centric strategy, give continuous improvement top priority, and set up reliable systems and processes to produce goods, services, and procedures of consistent quality by using quality management concepts. Organizations must adopt a culture of quality, include staff members at all levels. and pursue excellence in all facets of their operations if they are to take quality management from theory to practice. Organizations can gain a number of

advantages by employing efficient quality management methods, including better customer satisfaction, improved operational performance, increased competitive advantage, and regulatory compliance. The route from quality theory to practice entails tracking performance, studying data, identifying areas for improvement, and putting corrective and preventive measures in place to promote continuous development. Making quality management an integral part of an organization's DNA is ultimately what transforms quality from theory to practice. It needs support from senior management, participation from every employee, and a commitment to ongoing improvement. A company can achieve long-term success and delighted customers by integrating quality management into the very foundation of the business.

#### **REFERENCES:**

- [1] J. Kaluža, Reality of Trap: Trap Music and its Emancipatory Potential, *IAFOR J. Media*, *Commun. Film*, 2018, doi: 10.22492/ijmcf.5.1.02.
- [2] M. McCrohon en B. Nyland, The perceptions of commoditisation and internationalisation of higher education in Australia: an interview study of Chinese international students and their lecturers, *Asia Pacific Educ. Rev.*, 2018, doi: 10.1007/s12564-018-9515-z.
- [3] A. Mantri, A. Iskandar, en I. Purnamasari, Pengaruh Kualitas Pelayanan Terhadap Kepuasan Masyarakat Pada Pembuatan Kartu Peserta Jaminan Kesehatan Nasional (Jkn) Di Kantor Bpjs Kesehatan Kota Bogor, J. Governansi, 2018, doi: 10.30997/jgs.v3i2.937.
- [4] E. Cardeña, The experimental evidence for parapsychological phenomena: A review, *Am. Psychol.*, 2018, doi: 10.1037/amp0000236.
- [5] E. Claver-Cortés, P. Zaragoza-Sáez, en M. González-Illescas, Intellectual capital management: An approach to organizational practices in Ecuador, *Intang. Cap.*, 2018, doi: 10.3926/ic.1158.
- [6] J. Donnez, O. Donnez, en M. M. Dolmans, Introduction: Uterine adenomyosis, another enigmatic disease of our time, *Fertil. Steril.*, 2018, doi: 10.1016/j.fertnstert.2018.01.035.
- [7] V. Spezi, S. Wakeling, S. Pinfield, J. Fry, C. Creaser, en P. Willett, 'Let the community decide'? The vision and reality of soundness-only peer review in open-access mega-journals, *J. Doc.*, 2018, doi: 10.1108/JD-06-2017-0092.
- [8] W. L. Junior, D. Rosário, E. Cerqueira, L. A. Villas, en M. Gerla, A Game Theory Approach for



developing

## International Journal of Engineering Research in Mechanical and Civil Engineering (IJERMCE)

## Vol 9, Issue 9S, September 2023

Platoon-Based Driving for Multimedia Transmission in VANETs, *Wirel. Commun. Mob. Comput.*, 2018, doi: 10.1155/2018/2414658.

- [9] D. R. Grimes en F. J. Currell, Oxygen diffusion in ellipsoidal tumour spheroids, *J. R. Soc. Interface*, 2018, doi: 10.1098/rsif.2018.0256.
- [10] T. Yang en P. Mishra, Positive Interventions: Alternate Routes to Quality Workplace Relationships, *Industrial and Organizational Psychology*. 2018. doi: 10.1017/iop.2018.103.

connecti



## Vol 9, Issue 9S, September 2023

## Equipment Compliance Tests: Ensuring Quality and Safety Standards

Dr. Ganpathi Chandankeri

Associate Professor, Department Of Civil Engineering, Presidency University, Bangalore, India Email Id:chandankeri@presidencyuniversity.in

ABSTRACT: Equipment Testing for compliance is an important method used to make sure that products and equipment used in different industries adhere to strict standards, rules, and safety criteria. Prior to being used in actual applications, these tests are meant to confirm the functioning, performance, durability, and safety of the materials and equipment. To determine whether materials and equipment are capable of meeting standards particular to the industry, compliance testing entails putting them through a series of rigorous assessments, simulations, and measurements. The purpose and importance of material compliance tests are highlighted in the chapter, emphasizing their importance in maintaining quality, dependability, and safety. It recognizes the value of abiding by rules and regulations as well as the necessity of extensive testing to reduce risks, stop accidents, and safeguard customers or end users. The chapter underlines how important compliance testing is to quality assurance and product validation, supporting the overall growth and sustainability of sectors that depend on trustworthy and compliant products and machinery.

KEYWORDS: Equipment, Materials, Mortar, Standards, Tests.

#### INTRODUCTION

Material Compliance Tests are crucial methods used to confirm that materials or equipment used in a variety of applications and sectors adhere to the necessary standards, laws, and specifications. These tests are carried out to make sure that the materials or equipment work as intended, are secure, and adhere to all applicable industry and governmental regulations. The effectiveness, dependability, longevity, safety, and functioning of the materials or equipment are evaluated during the compliance tests. An introduction to material/equipment compliance checks is provided below: Material compliance tests are performed to find out if materials or equipment complies with particular standards, instructions, or laws. These tests make sure that the items are reliable, fit for their intended use, and meet all safety and quality standards. To safeguard consumer safety, uphold product integrity, and adhere to regulatory requirements and industry norms, compliance testing is essential [1], [2]. Compliance tests adhere to the precise test methods and procedures outlined in the relevant standards or specifications. The testing procedures, sample preparation, measurement methodologies, and acceptability criteria are described in these methods. Depending on the type of material or equipment being assessed,

compliance tests may involve physical, mechanical, electrical, chemical, or performance testing.

**Standards and Specifications:** Compliance tests are based on accepted standards, requirements, and laws that are unique to the application or industry. These specifications spell out the conditions that products or pieces of machinery must meet in order to be deemed compliant. They could encompass things like performance traits, safety precautions, effects on the environment, mechanical or electrical attributes, chemical makeup, or any other pertinent aspects.

**Compliance Test Parameters:** Depending on the individual criteria, compliance testing evaluate a variety of parameters. Examples of relevant performance indicators include mechanical strength, dimensional correctness, electrical conductivity, fire resistance, chemical resistance, environmental effect, and others. The standards or requirements that apply to the product or piece of equipment determine the compliance parameters [3], [4].

Accreditation and Certification: In order to complete the tests accurately and impartially, compliance testing is frequently carried out by authorized testing laboratories or certification agencies. Materials or equipment may acquire certificates or compliance labels after successfully passing compliance tests, signifying that they have complied with the necessary standards.



## Vol 9, Issue 9S, September 2023

**Compliance Reporting:** Compliance reports provide test findings for compliance. The test methods, measurement information, findings, and conclusions are all covered in depth in these publications. Compliance reports are used as proof of compliance and are frequently needed for supply chain compliance, customer specifications, or regulatory clearances.

**Continuous Compliance Monitoring:** Testing for compliance is a continuous activity, not a one-time occurrence. Throughout the whole lifecycle of the product, manufacturers and suppliers are in charge of maintaining the compliance of the materials or equipment they provide. This may entail routine testing, quality control procedures, audits, or adherence to compliance standards designed specifically for the industry.

Tests that assure the safety, performance, and quality of products or equipment used in numerous industries are essential. Organizations can show that they are committed to adhering to legal obligations, industry standards, and customer expectations by undertaking these tests. Compliance testing promotes stakeholder confidence and trust while enhancing the overall dependability and integrity of a product. Testing the materials and equipment used in many industries to ensure that it complies with the necessary standards, laws, and specifications is a crucial process. These tests are performed to ensure that products meet all applicable industry standards, function as intended, and are safe for use. The objective, procedures, and advantages of material/equipment compliance checks are highlighted in the chapter. To determine if materials and equipment complies with pertinent standards, regulations, and specifications, compliance tests on both the equipment and the materials are performed. These evaluations seek to confirm that the tools and supplies satisfy the essential performance, safety, and quality standards. Organizations can confirm that materials and equipment are suitable for use in certain applications and conditions by putting them through stringent testing [4], [5].

The assessments and measurements used in the tests evaluate a range of characteristics, including environmental effect, electrical safety, chemical resistance, fire resistance, and strength. Different testing procedures, such as destructive and nondestructive testing methods, may be used depending on the nature of the materials or equipment. Material and equipment compliance tests provide many advantages. Organizations benefit from these tests in the following ways:

**Quality Control:** Compliance tests guarantee that materials and equipment adhere to the established criteria for quality, assuring the reliability of goods and services.

**Safety and Reliability:** Organizations can detect and address potential hazards by conducting safety-related testing, ensuring that materials and equipment are secure to use and operate.

**Regulatory Compliance:** Compliance tests assist firms in adhering to rules, standards, and legal requirements related to their industry, guaranteeing compliance with all relevant rules and laws.

**Risk Reduction:** Verifying the compliance of materials and equipment lowers the likelihood of malfunctions, accidents, and failures, reducing related liabilities and potential user harm.

**Product Development and Improvement:** Compliance testing offer important information on the capabilities and restrictions of tools and materials. The results can direct efforts in product innovation, enhancement, and development.

Customer Confidence: Adherence to rules and regulations increases consumers' faith in the goods and services that businesses offer. It shows a dedication to quality and safety, encouraging client loyalty and trust. Legal and Contractual Compliance: Compliance tests assist businesses in adhering to contractual requirements and specifications by making sure that tools and supplies are up to par. The performance. safety, and quality of materials and equipment used in a variety of industries must all be verified by material and equipment compliance testing. Organizations can assure regulatory compliance, reduce risks, improve product quality, and increase consumer trust by carrying out these tests. The outcomes of these tests assist in decision-making, encourage ongoing development, and promote overall operational excellence [6], [7].

#### DISCUSSION

#### Soils Testing

Analyzing and assessing the physical and chemical characteristics of soil samples is the process of soil testing. It is done to find out whether the soil is suitable for several things including building, farming, evaluating the environment, and geotechnical engineering. Testing the soil yields important details



## Vol 9, Issue 9S, September 2023

regarding its make-up, tensile power, permeability, and fertility. The following are some essential elements of soil testing: Collecting representative soil samples from the place of interest is the first step in the soil testing process. Utilizing the proper sampling methods and equipment, the samples are taken while taking into account the soil's depth, location, and homogeneity. Accurate and trustworthy test findings are ensured by proper sampling.

**Physical Features:** Different soil physical qualities, such as texture, structure, density, porosity, moisture content, and compaction characteristics are assessed through soil testing. The soil's capacity to sustain structures, hold onto water, drain efficiently, and withstand erosion depends on these characteristics [8], [9].

**Chemical Properties:** Soil is tested chemically to determine its chemical make-up, pH level, nutrient content, and presence of pollutants or contaminants. The fertility, acidity, and appropriateness of the soil for particular agricultural crops or environmental circumstances are all evaluated using this information. **Geotechnical Properties:** A key aspect of geotechnical engineering is soil testing. It evaluates the engineering qualities of the soil, including its permeability, shear strength, consolidation, and compressibility. The results of these tests are used to assess the soil's stability, bearing capacity, and responsiveness to construction loads.

**Testing in a laboratory:** Soil samples are frequently sent there for examination. Standard techniques used in lab tests include sieve analysis, determining the moisture content, compaction tests, permeability tests, and triaxle or direct shear tests. Depending on the particular requirements of the project or application, specialized tests may also be carried out. Assessment of the features and behavior of the soil is done by interpreting and analyzing the test results. Following that, judgments are made with knowledge about the suitability of the soil, foundation design, slope stability, drainage systems, agricultural methods, and environmental cleanup techniques.

**Reporting:** A thorough report contains the findings of the soil testing. The report gives specifics regarding the sampling site, the testing procedures, the test results, and interpretations. It offers a concise description of the soil characteristics, their effects, and any suggestions or instructions for effective soil management or engineering design. **Quality Control:** To guarantee the correctness and dependability of the test results, soil testing facilities frequently adhere to quality control procedures. This might entail adhering to accepted testing standards, routine equipment calibration, and involvement in proficiency testing schemes. To understand the qualities and behavior of soil, numerous industries and applications depend on soil testing. Making educated judgments, assuring the stability, productivity, and safety of building projects, agricultural operations, and environmental management are all made possible with the use of soil testing information.

#### **Concrete Tests**

To evaluate the characteristics, durability, and strength of concrete, tests are conducted. These tests are carried out to make sure that the concrete used in construction projects complies with the necessary requirements and is durable. Here are some essential practical tests: **Test for Compressive Strength:** This test is frequently used to assess the durability of concrete. Samples that are cylindrical or cube-shaped are prepared and compressed to failure. The sample's compressive strength is determined by the maximum load it can bear before failing. This test is essential for determining whether the concrete can bear structural loads.

**Slump Test:** The slump test evaluates how well new concrete is cohesive and Machin able. Concrete is poured into a cone-shaped mold, compacted, and then taken out. The concrete cone's slump value is determined by the height difference between its initial and final positions. The ease of putting and compacting the concrete is evaluated using the slump test. Concrete mix design is choosing the right ratios of cement, aggregates, water, and admixtures to provide the desired properties in concrete. To optimize the mix design for strength, workability, and durability, several tests are carried out, such as sieve analysis of aggregates, water-cement ratio estimation, and trial mixes.

**Test for Water Absorption:** This test determines how well-hardened concrete can absorb water. Samples that are cylindrical or prismatic are dried, weighed, and then submerged in water for a predetermined amount of time. The samples are weighed again to calculate the amount of water absorbed after the immersion period. The water absorption test aids in determining a product's robustness and freeze-thaw cycle resistance.



## Vol 9, Issue 9S, September 2023

**Flexural Strength Test:** This test assesses how well concrete can withstand bending or flexure. Beam-shaped samples are loaded in the middle till failure happens. The flexural strength is measured by taking the maximum load and the accompanying deflection. This test is crucial for determining how well concrete performs in structural components like beams and slabs.

**Chloride Ion Penetration Test:** This test evaluates the concrete's resistance to chloride ions, which can corrode steel reinforcing. Concrete samples are submerged in a chloride solution and exposed to an electrical potential. The amount of chloride ions that enter the concrete is measured, giving an idea of how resistant it is to corrosion brought on by chloride.

Concrete's ability to resist the passage of water or other fluids is evaluated using a permeability test. Concrete's permeability is determined using a variety of techniques, including the water permeability test and the chloride permeability test. To avoid water infiltration, which can weaken concrete and diminish its longevity, low permeability is preferred. These tests are used to assess the density and void content of hardened concrete. They reveal details about the general strength, compaction, and quality of the concrete. The tests entail weighing and measuring a concrete sample, as well as computing its density and void content. Testing concrete is essential for assuring the effectiveness and quality of concrete buildings. Engineers and construction specialists can make wellinformed decisions on mix design, strength requirements, durability, and suitability for particular applications by carrying out these tests. Testing makes sure that the concrete complies with the necessary requirements, which increases the durability and security of constructions.

#### Mortar Testing

Mortar testing is done to assess the qualities and performance of the cement, sand, and water-based adhesive used to bind construction components including bricks, stones, and blocks. These evaluations assist in confirming that the mortar satisfies the necessary requirements and can deliver the needed strength, workability, and durability. These are some significant mortar tests:

**Compressive Strength Test:** In this test, cylindrical or cubic specimens are compressed until they fail, revealing the compressive strength of the mortar. The specimen's compressive strength is determined by the highest load it can bear before failing. This test is essential for determining if mortar is suitable for particular applications and structural requirements since it measures the mortar's capacity to resist compression. The flow test also known as the flow table test gauges how consistently and easily workable new mortar is. The flow or spread of a specific amount of mortar is measured using a flow table. The mortar spread's diameter is measured in order to determine its flow value. This test determines how simple it is to apply and spread the mortar, ensuring optimal workability during building.

**Test for Water Retention:** This test determines whether mortar has the capacity to hold water. In order to conduct the test, a specific amount of mortar is placed in a container, allowed to dry, and then its weight is recorded both before and after drying. The water that the mortar held is indicated by the weight differential. This test contributes to optimal hydration and strength development while evaluating the mortar's capacity to retain adequate moisture throughout curing.

**Setting Time Test:** This test reveals how long mortar will take to build up initially and completely. The amount of time it takes for the mortar to initially firm up after mixing is measured in terms of consistency and stiffness. When the mortar reaches its final setting point, it becomes solid and immovable. These intervals aid in determining whether the mortar is workable, manageable, and prepared for more construction tasks.

**Test for Bond Strength:** This test measures how well mortar adheres to substrate materials like bricks or blocks. To determine the bond strength, mortar specimens are made, cured, and exposed to a tensile or shear force. This test determines if the mortar can adequately connect and guarantee secure bonding between building materials.

**Shrinkage Test:** This test determines how much mortar will shrink linearly as it dries and cures. Before and after drying, the mortar specimen's length or volume are measured. This test gives information about the mortar's dimensional stability, cracking risk, and possibility for shrinkage. The air content test identifies the quantity of entrained air in mortar. Using techniques like the pressure method or the volumetric method, the volume of air voids in a mortar sample are measured. This test is critical for determining how well the mortar works and how well it can tolerate fluctuations in volume as well as its resilience to



## Vol 9, Issue 9S, September 2023

freeze-thaw cycles. Mortar testing assists in ensuring that the mortar used in building projects complies with the necessary requirements in terms of performance, specifications, and standards. Engineers and construction specialists can assess the mortar's strength, workability, setting time, bond strength, durability, and other crucial attributes by carrying out these tests. Testing contributes to the integrity and durability of the built elements by ensuring the right selection and application of mortar.

#### **Plumbing Tests**

Plumbing systems in buildings or other structures are tested for functionality, integrity, and compliance. These tests assist in ensuring that the plumbing systems are correctly installed, leak-free, and able to efficiently handle water supply, drainage, and waste disposal. For plumbing installations to remain secure, effective, and long-lasting, plumbing tests are essential. Here are some typical plumbing examinations:

Water Supply System Pressure Test: This test is carried out to examine the water supply system's integrity and find any defects or leaks. A test pump is used to pressurize the system to a specific pressure and hold it there for a predetermined amount of time. When pressure drops, there is a leak in the system that can be found and fixed.

**Drainage System Test:** To make sure the plumbing system is operating properly and flowing freely, a drainage system test is carried out. The drainage system is filled with water or a test substance, and the flow is watched. The drainage effectiveness, correct slope, and existence of leaks are examined. The examination assists in locating any obstructions, leaks, or ventilation problems in the drainage system.

Water Hammer Test: Water hammer is a phenomenon that can cause noise, vibration, and possible damage when there are abrupt pressure changes in the plumbing system. By abruptly closing and opening a valve to cause pressure variations, the water hammer test determines whether or not water hammer is present and how severe it is. The test enables the installation of the required safeguards to lessen the impacts of water hammer and aids in the identification of potential problems.

**Fixture Performance Test:** This test assesses the efficiency and usefulness of specific fixtures, such as sinks, faucets, showers, and toilets. It guarantees that the fixtures function correctly, including proper

drainage, sealing, flushing, and water flow. The test enables essential changes or repairs and aids in identifying any problems with fixture functionality. Backflow happens when water flows in the opposite direction from where it should, potentially contaminating the water supply. Backflow prevention test. To make sure backflow prevention devices are operating properly and guarding against water supply contamination, backflow prevention tests are carried out. To evaluate the effectiveness and performance of backflow prevention devices, several test protocols are used.

**Gas Pressure Test:** Gas supply lines and connections are tested for integrity using gas pressure. A recognized test medium is used to pressurize the gas system to a specific pressure, and for a predetermined amount of time, the pressure is monitored. Any decrease in pressure indicates a system leak, which can be found and fixed.

**Smoke Test for Sewer Lines:** This test is used to find leaks or other issues with sewer lines. The sewer system is filled with non-toxic smoke, and the appearance of smoke on the surface suggests that there may be leaks or gaps in the sewer line. This test aids in locating odor sources, leaky connections, or damaged sewer system parts.

Water Quality Tests: Water quality tests are carried out to evaluate the water supply's suitability and safety. To test factors like pH, turbidity, bacteria, chemicals, and other pollutants, samples are taken and examined. This test enables us to confirm that the plumbing system's water supply complies with all necessary health and safety requirements. For plumbing systems to remain functional, safe, and effective, regular testing is necessary. By carrying out these tests, plumbing specialists can find any problems, leaks, or flaws, enabling prompt repairs and guaranteeing that the plumbing systems function properly and adhere to legal requirements. Proper testing assures the long-term performance of plumbing installations and helps reduce water waste, water damage, and pollution.

#### CONCLUSION

In conclusion, material compliance tests are essential for guaranteeing the performance, quality, and safety of materials and equipment used in a variety of applications and sectors. These tests are performed to determine whether the materials or equipment

Proceedings of Conference on Construction Management



### Vol 9, Issue 9S, September 2023

complies with the necessary standards, regulations, and specifications. Organizations may make sure that the items work as intended, endure environmental factors, and follow industry best practices by exposing them to thorough testing. Tests on materials and equipment's compliance offer important information about their physical, mechanical, chemical, and performance characteristics. They aid in identifying any flaws, weaknesses, or instances of noncompliance, enabling any necessary corrections, revisions, or rejections. Compliance testing demonstrates a dedication to providing goods and services of the highest caliber and dependability. It also acts as a quality assurance tool. Comprehensive reports that serve as proof of compliance contain the findings of compliance testing. These reports offer a comprehensive overview of the testing procedures, methodology, and outcomes, assisting with regulatory compliance and decision-making. Organizations can also earn certifications or compliance labels through compliance testing, which improves their products' marketability and legitimacy. To guarantee continued adherence to standards and laws, ongoing compliance monitoring is crucial. To maintain compliance throughout the product lifecycle, organizations must be always on guard, examining and testing their tools and materials on a frequent basis. This entails routine testing, quality assurance procedures, and compliance with growing industry norms and rules. Organizations can reduce risks, improve customer happiness, and keep a competitive advantage in the market by completing material/equipment compliance checks. In order to verify that products and equipment satisfy the standards needed for safety, performance, and regulatory compliance, compliance testing is an essential component of quality management.

#### **REFERENCES:**

- P. M. A. Nejad, S. Moosavi, A. G. Khaneghah,
  Z. A. Roushan, en N. F. Mangouhi,
  Compliance With Infection Control
  Guidelines in the Operating Rooms, J. Holist.
  Nurs. Midwifery, 2018, doi:
  10.29252/HNMJ.28.4.224.
- [2] L. A. Degadnikova en A. V. Osintsev, The mechanical testing of materials using the method of digital image correlation, 2018. doi: 10.1088/1742-6596/1129/1/012010.
- [3] B. Mugabi, S. Hattingh, en S. Chima,

Assessing knowledge, attitudes, and practices of healthcare workers regarding medical waste management at a tertiary hospital in Botswana: A cross-sectional quantitative study, *Niger. J. Clin. Pract.*, 2018, doi: 10.4103/njcp.njcp\_270\_17.

- [4] A. Saxena en C. L. Muhlstein, Fatigue Crack Growth Testing, in *Fatigue and Fracture*, 2018. doi: 10.31399/asm.hb.v19.a0002360.
- [5] N. V. Khashina, V. I. Murko, en V. S. Ludzish, Prevention of primary explosions of largetonnage gas drying plants of coal preparation plants, *Bezop. Tr. v Promyshlennosti*, 2018, doi: 10.24000/0409-2961-2018-8-34-41.
- [6] Anonymous, {REPORT} {OF} {THE} {ENVIRONMENTAL} {REGULATION} {COMMITTEE}, Energy Law J., 2018.
- [7] M. Oshone, E. V. Dave, J. S. Daniel, en G. M. Rowe, Assessment of various approaches to determining binder bending beam rheometer low temperature specification parameters from dynamic shear rheometer test, 2018. doi: 10.12783/aapt2018/33811.
- [8] D. H. Litwhiler, Design, development, and testing of load cell accelerometers, 2018. doi: 10.18260/1-2--30272.
- [9] D. E. Casas, M. Bueso, A. Calle, N. Huerta-Leidenz, M. F. Miller, en M. M. Brashears, Changes in Presence of Shiga Toxin-Producing Escherichia Coli (Stec) and Salmonella Spp. in Very Small Honduran Beef Processing Plants after Personnel Training in Food Safety Practices, *Meat Muscle Biol.*, 2018, doi: 10.22175/rmc2018.121.